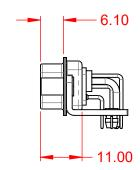


| TOLERANCE UNLESS OTHERWISE SPECIFIED | | |
|--|-------|--|
| .X | ±0.25 | |
| .XX | ±0.13 | |
| .XXX | ±0.05 | |

THIS IS A C.A.D. GENERATED DRAWING DO NOT MAKE MANUAL REVISIONS TO MASTER.



ISSUE NUMBER ORIGINAL



NOTES:

MATERIAL:

HOUSING: THERMOPLASTIC POLYESTER, UL94V-0

SHELL: STEEL, TIN PLATED

CONTACT: COPPER ALLOY, 30µ" GOLD PLATED

OPERATING TEMPERATURE: -55°C ~ 125°C

10A (CURRENT) POWER/CO-AX CONTACT RATING:

(IF PRESENT)

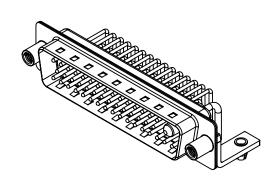
SIGNAL CONTACT CURRENT RATING: 5A PER CONTACT

SIGNAL CONTACT RESISTANCE: $10m\Omega$ MAX.

INSULATOR RESISTANCE: 5000MΩ min.

DIELECTRIC

WITHSTANDING VOLTAGE: 1000V AC rms



| — 11.94 | |
|---------|---|
| |] |
| 3.20 | • |

COMBINATION D-SUB



EDAC INC TORONTO, ONTARIO CANADA

THESE DRAWINGS AND SPECIFICATIONS ARE THE PROPERTY OF EDAC INC..AND SHALL NOT BE REPRODUCED, OR COPIED OR USED AS THE BASIS FOR THE MANUFACTURE OR SALE OF APPARATUS WITHOUT WRITTEN PERMISSION.

| SW REFERENCE NO.: 629 COMBO ASSEMBLY | | OMBO ASSEMBLY |
|--------------------------------------|---------------------------------|--------------------|
| | DRAWN: C.B | DATE: JAN. 01/2019 |
| | CHECKED: | DATE: |
| | SCALE: (IN C.A.D. 1:1) | SHEET 1 OF 2 |
| | DDAWING NUMBER: 620 47W1640 1TD | |

DRAWING NUMBER: 629-47W1640-1TD ISSUE PART NUMBER: 629-47W1640-1TD

THIS SERIES FULLY CONFORMS TO THE EUROPEAN UNION DIRECTIVES 2011/65/EU FOR RoHS COMPLIANCY.

TOLERANCE UNLESS OTHERWISE SPECIFIED

.X ±0.25 .XX ±0.13 .XXX ±0.05

THIS IS A C.A.D. GENERATED DRAWING DO NOT MAKE MANUAL REVISIONS TO MASTER.



ISSUE NUMBER (1) **ORIGINAL**

00 2W2






00000


3W3



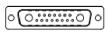








9W4





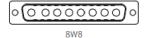
17W2





13W6

17W5



00000 5W5





00*******00

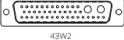
21W4











47W1

COMBINATION D-SUB



EDAC INC TORONTO, ONTARIO CANADA

THESE DRAWINGS AND SPECIFICATIONS ARE THE PROPERTY OF EDAC INC..AND SHALL NOT BE REPRODUCED,OR COPIED OR USED AS THE BASIS FOR THE MANUFACTURE OR SALE OF APPARATUS WITHOUT WRITTEN PERMISSION.

| | SW REFERENCE NO.: 6 | 529 COMBO ASSEMBLY |
|---|---------------------------------|--------------------|
| | DRAWN: C.B | DATE: JAN. 01/2019 |
| | CHECKED: | DATE: |
| | SCALE: N.T.S | SHEET 2 OF 2 |
| ' | DRAWING NUMBER: 629-47W1640-1TD | |

629-47W1640-1TD

PART NUMBER: