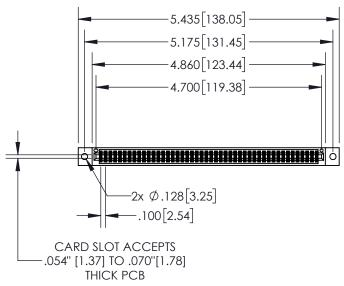
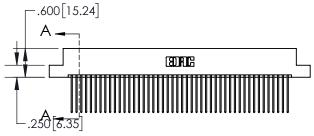
Contact Dimensions:

541-Wire Wrap .025 Sq.(0.64 Sq.) - Tail LG=.750(19.05) .100 (2.54) Contact Spacing x .200 (5.08) Row Spacing





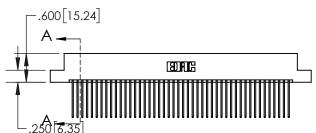
- 845/895 SERIES HIGH TEMP CARD EDGE CONNECTOR PART NUMBER: 845-092-541-202
- YOUR CONNECTION TO QUALITY & SERVICE

DRAWN: R.STA.MONICA DATE:MAY.16/2017 1:2 SHEET 1 OF 2

ACAD REFERENCE NO. 845-ENG-MASTER

845-ENG-MASTER

5.435[138.05] 	
2x Ø.128[3.25] 	
CARD SLOT ACCEPTS054" [1.37] TO .070"[1.78] THICK PCB	



•	INSULATOR MATERIAL: THERMOPLASTIC, UL 94V-0
	OONITA OT LAATERIAL OORDER TILLALLOV

CONTACT MATERIAL; COPPER TIN ALLOY CONTACT PLATING: GOLD ON THE MATING AREA, TIN PLATING ON THE CONTACT TAILS, NICKEL UNDERPLATE

.330[8.38] **CARD SLOT**

.370 9.40

SECTION A-A

1

.160 4.06 POINT OF .150 [3.8]

CONTACT

--.200[5.08]







- INSULATOR MATERIAL: THERMOPLASTIC POLYESTER, UL 94V-0 DAP MATERIAL AVAILABLE UPON REQUEST
- CONTACT MATERIAL; COPPER ALLOY

CONTACT PLATING: GOLD ON THE MATING AREA, TIN PLATING ON THE CONTACT TAILS, NICKEL UNDERPLATE

845/895 SERIES HIGH TEMP CARD EDGE CONNECTOR CONTACT CODE 555,556,558,559,560 DIMENSIONS

YOUR CONNECTION TO QUALITY & SERVICE

	ACAD REFERENCE NO	. 845-ENG-MASTER
	DRAWN: R.STA.MONICA	DATE:MAY.16/2017
	CHECKED:	DATE:
	SCALE: 1:1	SHEET 2 OF 2
D	DRAWING NUMBER	ISSUE

845-ENG-MASTER