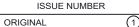


THIS IS A C.A.D. GENERATED DRAWING DO NOT MAKE MANUAL REVISIONS TO MASTER.

AI	
	╧╧

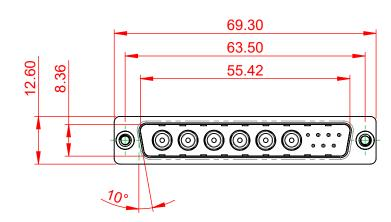


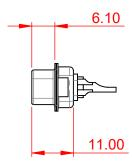
SHEET 1

OF 4

ISSUE

1



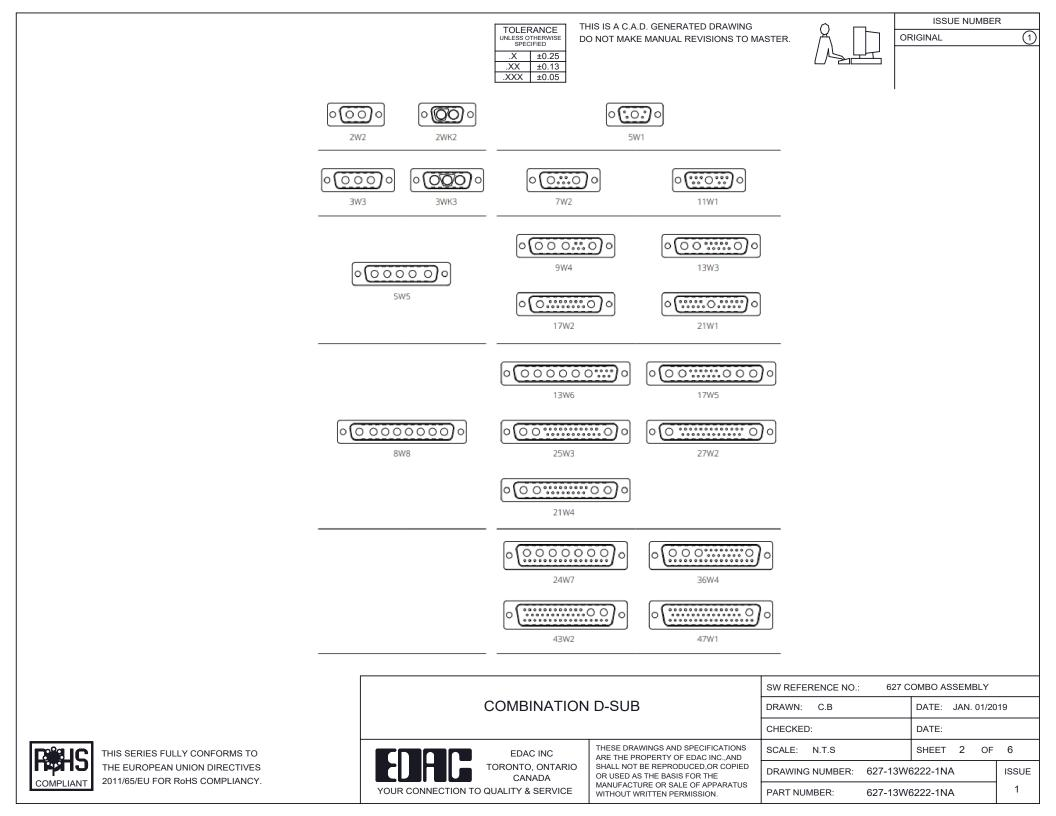




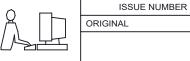


THIS SERIES FULLY CONFORMS TO THE EUROPEAN UNION DIRECTIVES 2011/65/EU FOR RoHS COMPLIANCY.

COMBINATION D-SUB		DRAWN: C.B		DATE: JA	
			CHECKED:		DATE:
	EDAC INC	THESE DRAWINGS AND SPECIFICATIONS ARE THE PROPERTY OF EDAC INC.,AND	SCALE: (IN C.)	A.D. 1:1)	SHEET
	TORONTO, ONTARIO CANADA	SHALL NOT BE REPRODUCED, OR COPIED OR USED AS THE BASIS FOR THE	DRAWING NUMB	ER: 627-13W	6222-1NA
YOUR CONNECTION TO QUALITY & SERVICE		MANUFACTURE OR SALE OF APPARATUS WITHOUT WRITTEN PERMISSION.	PART NUMBER:	627-13W	6222-1NA



THIS IS A C.A.D. GENERATED DRAWING TOLERANCE UNLESS OTHERWISE SPECIFIED DO NOT MAKE MANUAL REVISIONS TO MASTER. .X ±0.25 .XX ±0.13 .XXX ±0.05





5W5 Male

5W5 Female

COMPLIANT

3W3 / 3WK3

8W8 Male

5W1 Male/Female

7W2 Male/Female





(1)

627-13W6222-1NA

21W4 Male/Female

PART NUMBER:

47.05 23.63 - 14.49 - 14.49	53.50 51.75 22.97 22.83 0 0 0 0 0 0 0 0 0 0 0 0 0	33.30 		53.50 31.75 00 0 0 0 0 0 0 0 0 0 0 0 0 0 0 0 0 0 0	- Berge
		11W1 Male/Female	27W2 Male/Femal	e	
	8W8 Female 31.75 22.03 22.07 4 4 4 4 4 4 4 4 4 4	33.30 16.65 97 97 97 97 97 97 97 97 97 97		63.50 31.75 18.24 ++++++++++++++++++++++++++++++++++++	
		17W2 Male/Female	21W1 Male/Femal	е	
CURRENT RATING / 10A / 2.2 20A / 3.3 30A / 3.7 40A / 4.2	/ ØA	47.00 23.65 		47.05 23.05 23.05 23.05 23.05 20 20 20 20 20 20 20 20 20 20 20 20 20	ø
		SW REFERENCE NO.: 627 COMBO ASSEMBLY			
	COMBIN	COMBINATION D-SUB		DATE: JAN. 01/20)19
	CHECKED: DATE:				
THIS SERIES FULLY CONFORMS TO		ARE THE PROPERTY OF EDAG INC., AND	SCALE: N.T.S	SHEET 3 OF	4
THE EUROPEAN UNION DIRECTIVES 2011/65/EU FOR R₀HS COMPLIANCY.		A SHALL NOT BE REPRODUCED, OR COPIED OR USED AS THE BASIS FOR THE	DRAWING NUMBER: 627-13W	6222-1NA	ISSUE
2011/03/EU FOR RUNS COMFLIANCT.	YOUR CONNECTION TO QUALITY & SEI	MANUFACTURE OR SALE OF APPARATUS	PART NUMBER: 627-13W	6222-1NA	1

WITHOUT WRITTEN PERMISSION.

THIS IS A C.A.D. GENERATED DRAWING TOLERANCE UNLESS OTHERWISE SPECIFIED DO NOT MAKE MANUAL REVISIONS TO MASTER. .X ±0.25



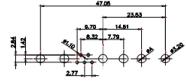




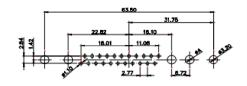
25W3 Male



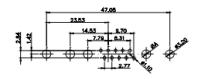








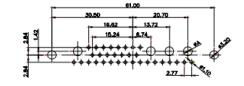
13W3 Male



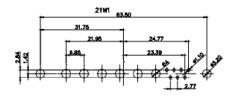
36W4 Male

20.70 30.60 13.72 16.62 김 원 2.77

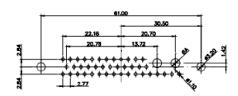




13W6 Male



43W2 Male





.XX ±0.13 .XXX ±0.05

9W4 Female

13W3 Female





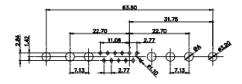
47W1 Female

36W4 Female



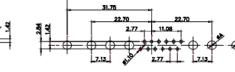
17W5 Male

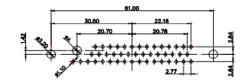
COMPLIANT











	COMBINATION D-SUB		SW REFERENCE NO.: 627 COMBO ASSEMBLY		
			DRAWN: C.B	DATE: JAN. 01/20	19
			CHECKED:	DATE:	
THIS SERIES FULLY CONFORMS TO THE EUROPEAN UNION DIRECTIVES 2011/65/EU FOR RoHS COMPLIANCY.	EDAC INC TORONTO, ONTARIO CANADA YOUR CONNECTION TO QUALITY & SERVICE	THESE DRAWINGS AND SPECIFICATIONS ARE THE PROPERTY OF EDAC INC.,AND SHALL NOT BE REPRODUCED,OR COPIED OR USED AS THE BASIS FOR THE MANUFACTURE OR SALE OF APPARATUS WITHOUT WRITTEN PERMISSION.	SCALE: N.T.S	SHEET 4 OF	4
			DRAWING NUMBER: 627-13W6222-1NA		ISSUE
			PART NUMBER: 627-13W	6222-1NA	1



