

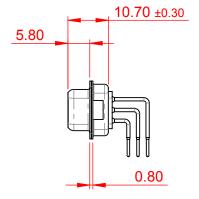
TOLERANCE JNLESS OTHERWISE SPECIFIED		THIS IS A C.A.D DO NOT MAKE
.X	±0.25	
.XX	±0.13	

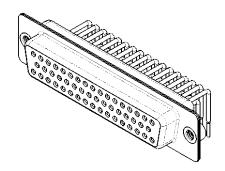
.XXX ±0.10

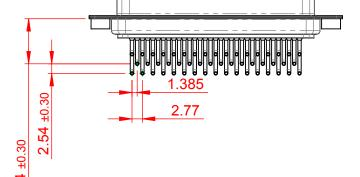
D. GENERATED DRAWING MANUAL REVISIONS TO MASTER.



ISSUE NUMBER **ORIGINAL** 







THIS SERIES FULLY CONFORMS TO

## NOTES:

MATERIAL:

HOUSING: PA6T, UL94V-0 SHELL: STEEL, Sn or Ni PLATED

CONTACT: PRECISION MACHINED COPPER ALLOY SEE ORDERING GUIDE FOR CONTACT PLATING

OPERATING TEMPERATURE: -55°C ~ 125°C

**CURRENT RATING: 5A PER CONTACT** CONTACT RESISTANCE: 10mΩ MAX. INSULATOR RESISTANCE:  $5000M\Omega$  min.

**DIELECTRIC** 

WITHSTANDING VOLTAGE: 1000V AC rms

## 630M SERIES D-SUB CONNECTOR



EDAC INC TORONTO, ONTARIO CANADA

THESE DRAWINGS AND SPECIFICATIONS ARE THE PROPERTY OF EDAC INC..AND OR USED AS THE BASIS FOR THE MANUFACTURE OR SALE OF APPARATUS

SW REFERENCE NO.: 630M ASSEMBLY			
DRAWN: C.B	DATE: AUG. 01/2018		
CHECKED:	DATE:		
SCALE: 1:1	SHEET 1 OF 1		
DRAWING NUMBER: 630-M50-	640-BT2 ISSUE		

THE EUROPEAN UNION DIRECTIVES SHALL NOT BE REPRODUCED,OR COPIED DRAWING NUMBER: 630-M50-640-BT2 2011/65/EU FOR RoHS COMPLIANCY. YOUR CONNECTION TO QUALITY & SERVICE PART NUMBER: 630-M50-640-BT2 WITHOUT WRITTEN PERMISSION.