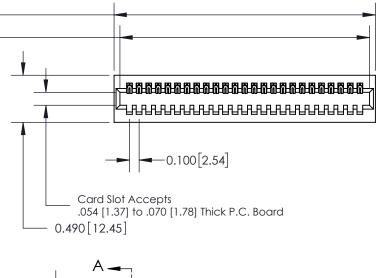
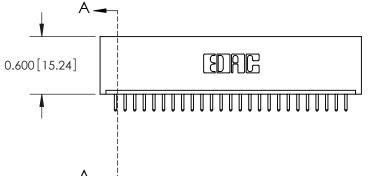
**Mounting Option** 01-No Mounting Lugs **Contact Detail** 

520-P.C. Tail .025 Sq.(0.64 Sq.) - Tail LG=.175(4.45) .100 [2.54] Contact Spacing x .300 [7.62] Row Spacing





0.600[15.24] SECTION A-A

**See Accompanying Page for: Mounting Options** 

325 Card Edge Connector Part Number: 325-025-520-101

YOUR CONNECTION TO QUALITY & SERVICE

|   | ACAD REFERENCE NO. 325 ENG MASTER |                  |  |  |  |  |
|---|-----------------------------------|------------------|--|--|--|--|
|   | DRAWN: J.LEE                      | DATE: OCT. 06/09 |  |  |  |  |
|   | CHECKED:                          | DATE:            |  |  |  |  |
|   | SCALE: NTS                        | SHEET 1 OF 2     |  |  |  |  |
| D | DRAWING NUMBER                    | ISSUE            |  |  |  |  |
|   | 325 Assembly                      | 1                |  |  |  |  |

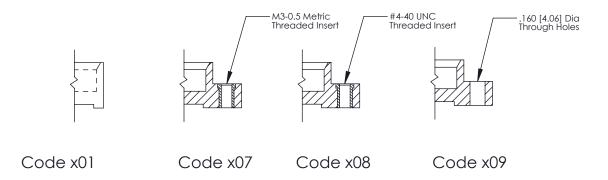
THIS IS A C.A.D. GENERATED DRAWING
DO NOT MAKE MANUAL REVISIONS TO MASTER.



SSUE NUMBER

DRIGINAL

1



|  | 325 Card Edge Connector |   |          | ACAD REFERENCE NO. 325 ENG MASTER |         |           |  |
|--|-------------------------|---|----------|-----------------------------------|---------|-----------|--|
|  | Mounting Options        |   | DRAWN:   | J.LEE                             | DATE: O | CT. 06/09 |  |
|  |                         |   | CHECKED: |                                   | DATE:   |           |  |
|  | TORONTO, ONTARIO CANADA | THESE DRAWINGS AND SPECIFICATIONS ARE THE PROPERTY OF EDAC INC.,AND SHALL NOT BE REPRODUCED,OR COPIED OR USED AS THE BASIS FOR THE MANUFACTURE OR SALE OF APPARATUS WITHOUT WRITTEN PERMISSION. | SCALE:   | NTS                               | SHEET 2 | 2 OF 2    |  |
|  |                         |   | DRAWING  | NUMBER                            |         | ISSUE     |  |
|  |                         |   | 3        | 25 Assembly                       |         | 1         |  |