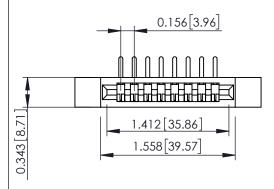
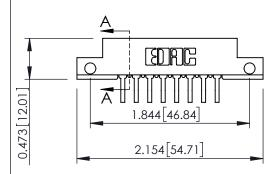
**Mounting Option Contact Detail** 

.128 (3.25) Dia. Side Mounting Holes 90 Degree Bend (Code 545 Contacts)

.156 [3.96] Contact Spacing x .200 [5.08] Row Spacing





## **See Accompanying Pages for:**

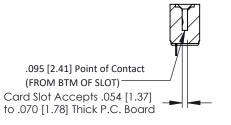
- **Contact Bend Details**
- **Mounting Options**



SECTION A-A

307 ENG MASTER DATE: AUG. 11/09

SHEET 1 OF 3



307 / 357 Card Edge Connector			ACAD REFERENCE NO.	
_		DRAWN: J.LEE	I	
Part Number: 357-008-558-112			CHECKED:	I
	EDAC INC	THESE DRAWINGS AND SPECIFICATIONS ARE THE PROPERTY OF EDAC INC.,AND SHALL NOT BE REPRODUCED,OR COPIED OR USED AS THE BASIS FOR THE	SCALE: NTS	
	TORONTO, ONTARIO		DRAWING NUMBER	
YOUR CONNECTION TO	07.11.11.107.1	MANUFACTURE OR SALE OF APPARATUS WITHOUT WRITTEN PERMISSION.	307 Assembly	



