



SICK Sensor Intelligence.

**ELECTRO-MECHANICAL SAFETY SWITCHES** 



#### Ordering information

| Туре      | Part no. |
|-----------|----------|
| i12-SA203 | 6025100  |

The actuator has to be ordered separately. See "Accessories" for further

Details.

Other models and accessories -> www.sick.com/i12S

actuator not supplied with delivery



#### Detailed technical data

#### Features

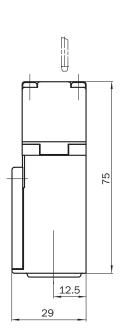
| reatures  |   |
|---|---|
| Number of positive action N/C contacts                    | 2   |
| Number of N/O contacts                                    | 0   |
| Retaining force   | ≤ 6 N   |
| Actuation frequency                                       | ≤ 7,200 /h  |
| Actuation directions                                      | 5   |
| Approach speed  | ≤ 10 m/min  |
| Safety-related parameters                                 |   |
| B <sub>10d</sub> parameter                                | $2 \times 10^{6}$ switching cycles (with small load)  |
| Туре  | Type 2 (EN ISO 14119)   |
| Actuator coding level                                     | Low coding level (EN ISO 14119)   |
| Safe state in the event of a fault                        | The switch has no internal fault detection and is unable to assume a safe state in the event of a fault. Fault detection is performed by the connected safety-related logic unit. |
| Functions   |   |
| Safe series connection                                    | No  |
| Interfaces  |   |
| Connection type   | Cable gland, 1 x M16  |
| Conductor cross-section                                   | ≤ 1.5 mm <sup>2</sup>   |
| Electrical data   |   |
| Switching principle                                       | Slow action switching element   |
| Usage category  | AC-15/DC-13 (IEC 60947-5-1)   |
| Rated operating current (voltage)                         | 3 A (240 V AC)<br>2 A (24 V DC)   |
| Rated insulation voltage U <sub>i</sub>                   | 240 V   |
| Rated impulse withstand voltage $\mathbf{U}_{\text{imp}}$ | 2,500 V AC  |
|   |   |

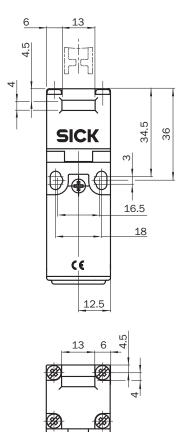
# i12-SA203 | i12S

ELECTRO-MECHANICAL SAFETY SWITCHES

| Short-circuit protection               | T10/10A                              |
|--|--------------------------------------|
| Switching voltage                      | ≥ 5 V DC                             |
| Switching current (switching voltage)  | ≥ 5 mA (5 V DC)                      |
| Mechanical data                        |                                      |
| Weight                                 | 0.08 kg                              |
| Housing material                       | Glass-fiber reinforced thermoplastic |
| Mechanical life                        | 1 x 10 <sup>6</sup> switching cycles |
| Ambient data                           |                                      |
| Enclosure rating                       | IP67 (IEC 60529)                     |
| Ambient operating temperature          | -20 °C +80 °C                        |
| Storage temperature                    | -20 °C +80 °C                        |
| Classifications                        |                                      |
| ECI@ss 5.0                             | 27272602                             |
| ECI@ss 5.1.4                           | 27272602                             |
| ECI@ss 6.0                             | 27272602                             |
| ECI@ss 6.2                             | 27272602                             |
|  |                                      |
| ECI@ss 7.0                             | 27272602                             |
| ECI@ss 7.0<br>ECI@ss 8.0               | 27272602<br>27272602                 |
|  |                                      |
| ECI@ss 8.0                             | 27272602                             |
| ECI@ss 8.0<br>ECI@ss 8.1               | 27272602<br>27272602                 |
| ECI@ss 8.0<br>ECI@ss 8.1<br>ECI@ss 9.0 | 27272602<br>27272602<br>27272602     |

### Dimensional drawing (Dimensions in mm (inch))

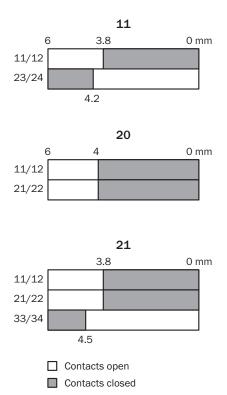




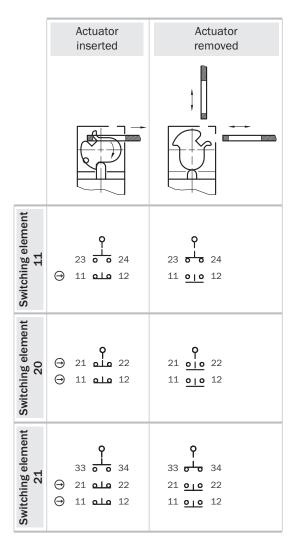
25

### Actuator travel diagram

Contact action over the entire actuator withdrawl distance (full insertion = 0 mm)



#### Switching elements



#### Switching element 11:

1 positive action N/C contact + 1 N/O contact

Switching element 20: 2 positive action N/C contacts

#### Switching element 21:

2 positive action N/C contacts + 1 N/O contact

## SICK AT A GLANCE

SICK is one of the leading manufacturers of intelligent sensors and sensor solutions for industrial applications. A unique range of products and services creates the perfect basis for controlling processes securely and efficiently, protecting individuals from accidents and preventing damage to the environment.

We have extensive experience in a wide range of industries and understand their processes and requirements. With intelligent sensors, we can deliver exactly what our customers need. In application centers in Europe, Asia and North America, system solutions are tested and optimized in accordance with customer specifications. All this makes us a reliable supplier and development partner.

Comprehensive services complete our offering: SICK LifeTime Services provide support throughout the machine life cycle and ensure safety and productivity.

For us, that is "Sensor Intelligence."

## WORLDWIDE PRESENCE:

Contacts and other locations -www.sick.com



Online data sheet

