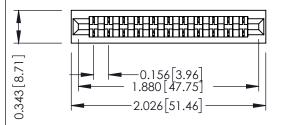
Mounting Option
No Mounting Lugs

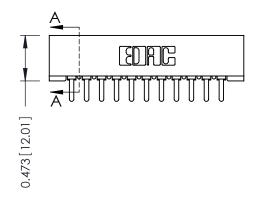
Contact Detail

PC Tail .046x.014(1.17x0.36) - Tail LG=.213(5.41) .156 [3.96] Contact Spacing x .200 [5.08] Row Spacing THIS IS A C.A.D. GENERATED DRAWING DO NOT MAKE MANUAL REVISIONS TO MASTER.



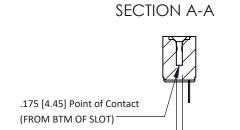
ISSUE NUMBER
ORIGINAL





See Accompanying Pages for:

- Contact Bend Details
- Mounting Options



Card Slot Accepts .054 [1.37] to .070 [1.78] Thick P.C. Board

DRAWN:

SCALE:

CHECKED:

ACAD REFERENCE NO.

NTS

DRAWING NUMBER

J.LEE

307 Assembly

307 ENG MASTER

OF 3

ISSUE

DATE: AUG. 11/09

DATE:

SHEET 1

307 / 357 Card Edge Connector
Part Number: 307-011-421-101

EDAC INC
TORONTO, ONTARIO
CANADA

THESE DRAWINGS AND SPECIFICATIONS
ARE THE PROPERTY OF EDAC INC., AND
SHALL NOT BE REPRODUCED, OR COPIED
OR USED AS THE BASIS FOR THE
MANUFACTURE OR SALE OF APPARATUS

WITHOUT WRITTEN PERMISSION.

YOUR CONNECTION TO QUALITY & SERVICE



