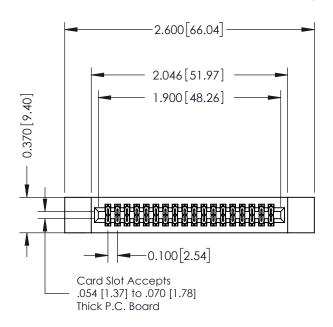
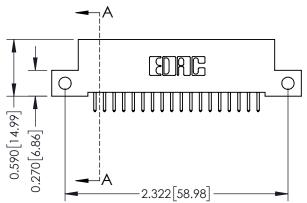
Mounting Option

12-.128 (3.25) Dia. Side Mounting Holes

Contact Detail

521-P.C. Tail .025 Sq.(0.64 Sq.) - Tail LG=.160(4.06) .100 [2.54] Contact Spacing x .200 [5.08] Row Spacing





342 / 392 Card Edge Connector Part Number: 342-036-521-212

YOUR CONNECTION TO QUALITY & SERVICE

	CHECKED.	DATE.	
	SCALE: NTS	SHEET	1 OF 3
D	DRAWING NUMBER		ISSUE
	342 Assembly		1

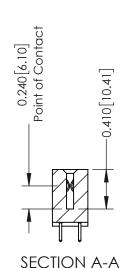
J.LEE

342 ENG MASTER

DATE: OCT. 06/09

See Accompanying Pages for:

- **Contact Bend Details**
- **Mounting Options**



THIS IS A C.A.D. GENERATED DRAWING DO NOT MAKE MANUAL REVISIONS TO MASTER. ISSUE NUMBER

ORIGINAL

1



342 / 392 Series Card Edge Connector Contact Bend Detail			ACAD REFERENCE NO. 342 ENG MASTER			
			J.LEE	DATE: OCT. 06/09		
Confider bend Defail		CHECKED:		DATE:		
	THESE DRAWINGS AND SPECIFICATIONS ARE THE PROPERTY OF EDAC INCAND	SCALE:	NTS	SHEET :	2 OF 3	
TORONTO, ONTARIO	SHALL NOT BE REPRODUCED, OR COPIED OR USED AS THE BASIS FOR THE	DRAWING	NUMBER		ISSUE	
YOUR CONNECTION TO QUALITY & SERVICE	MANUFACTURE OR SALE OF APPARATUS	3	42 Assembly		1	

THIS IS A C.A.D. GENERATED DRAWING DO NOT MAKE MANUAL REVISIONS TO MASTER



ISSUE NUMBER

ORIGINAL

1



342 / 392 Card Edge Conne	ACAD REFERENCE NO. 342 ENG MASTER			
Mounting Options	DRAWN: J.LEE	DATE: OCT. 06/09		
Modring Ophons		CHECKED:	DATE:	
EDAC INC	EDAC INC TORONTO, ONTARIO CANADA NNECTION TO QUALITY & SERVICE TORONTO, STARL NOT BE REPRODUCED, OR COPIED OR USED AS THE BASIS FOR THE MANUFACTURE OR SALE OF APPARATUS WITHOUT WRITTEN PERMISSION.	SCALE: NTS	SHEET :	3 OF 3
		DRAWING NUMBER	•	ISSUE
		342 Assembly		1