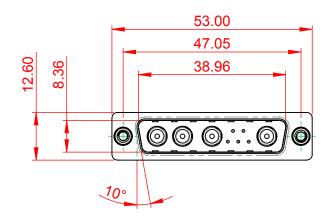


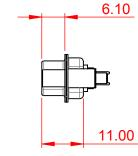
THIS IS A C.A.D. GENERATED DRAWING DO NOT MAKE MANUAL REVISIONS TO MASTER.

| Å |  |
|---|--|
|   |  |

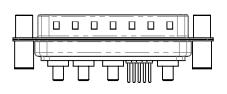
ISSUE NUMBER

(1)





## NOTES:



MATERIAL: HOUSING: THERMOPLASTIC POLYESTER, UL94V-0 SHELL: STEEL, Sn or Ni PLATED CONTACT: COPPER ALLOY SEE ORDERING GUIDE FOR PLATING


OPERATING TEMPERATURE: -55°C ~ 125°C

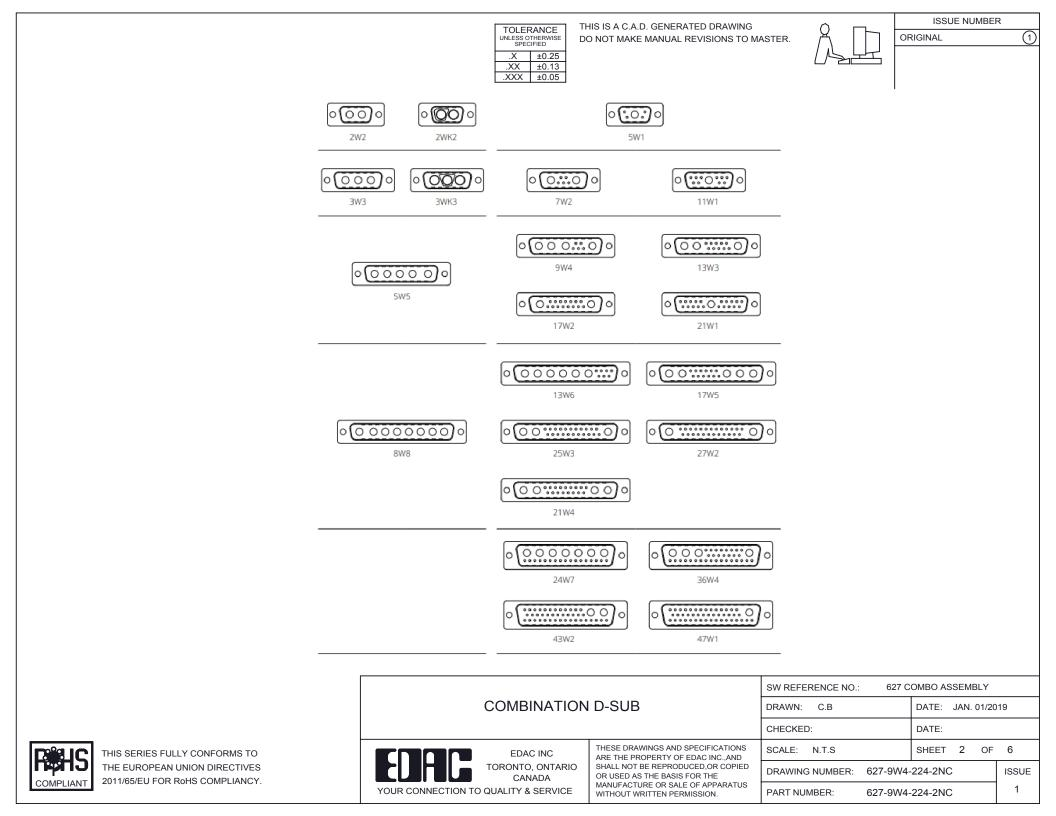
SIGNAL CONTACT CURRENT RATING: 5A PER CONTACT SIGNAL CONTACT RESISTANCE:  $10m\Omega$  MAX. INSULATOR RESISTANCE:  $5000M\Omega$  min. DIELECTRIC WITHSTANDING VOLTAGE: 1000V AC rms

|          |                                      | SW REFERENCE NO.: 627 COMBO ASSEMBLY  |                         |            |       |
|----------|--------------------------------------|---|-------------------------|------------|-------|
|          | COMBINATION                          | DRAWN: C.B  | DATE: JAN. 01/2019      |            |       |
|          |                                      | CHECKED:  | DATE:                   |            |       |
| EDAC INC |                                      | THESE DRAWINGS AND SPECIFICATIONS<br>ARE THE PROPERTY OF EDAC INC. AND  | SCALE: (IN C.A.D. 1:1)  | SHEET 1 OF | 4     |
|          | YOUR CONNECTION TO QUALITY & SERVICE | SHALL NOT BE REPRODUCED, OR COPIED<br>OR USED AS THE BASIS FOR THE<br>MANUFACTURE OR SALE OF APPARATUS<br>WITHOUT WRITTEN PERMISSION. | DRAWING NUMBER: 627-9W4 | -224-2NC   | ISSUE |
|          |                                      |   | PART NUMBER: 627-9W4    | -224-2NC   | 1     |



THIS SERIES FULLY CONFORMS TO THE EUROPEAN UNION DIRECTIVES 2011/65/EU FOR RoHS COMPLIANCY.





THIS IS A C.A.D. GENERATED DRAWING TOLERANCE UNLESS OTHERWISE SPECIFIED DO NOT MAKE MANUAL REVISIONS TO MASTER. .X ±0.25 .XX ±0.13 .XXX ±0.05



 $\overline{(1)}$ 

2W2 / 2WK2

3W3 / 3WK3

5W1 Male/Female

7W2 Male/Female





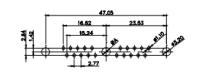
21W4 Male/Female



27W2 Male/Female



21W1 Male/Female



| COMBINATION D-SUB            |   | SW REFERENCE NO.: 627 COMBO ASSEMBLY |               |              |  |
|------------------------------|---|--------------------------------------|---------------|--------------|--|
|                              |   | DRAWN: C.B DATE:                     |               | JAN. 01/2019 |  |
|                              |   | CHECKED:                             | DATE:         |              |  |
| EDAC INC                     | THESE DRAWINGS AND SPECIFICATIONS<br>ARE THE PROPERTY OF EDAC INCAND  | SCALE: N.T.S                         | SHEET 3 OF    | 4            |  |
| TORONTO, ONTARIO<br>CANADA   | SHALL NOT BE REPRODUCED, OR COPIED<br>OR USED AS THE BASIS FOR THE<br>MANUFACTURE OR SALE OF APPARATUS<br>WITHOUT WRITTEN PERMISSION. | DRAWING NUMBER: 627                  | 7-9W4-224-2NC | ISSUE        |  |
| NECTION TO QUALITY & SERVICE |   | PART NUMBER: 627                     | 7-9W4-224-2NC | 1            |  |

5W5 Male

5W5 Female



47.05

23.53

CURRENT RATING / ØA 10A / 2.2 20A / 3.3 30A / 3.7 40A / 4.2

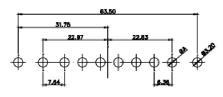
8W8 Male

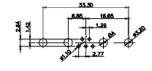
8W8 Female

31.75

22.83

YOUR CONN





11W1 Male/Female



## 17W2 Male/Female

THIS SERIES FULLY CONFORMS TO THE EUROPEAN UNION DIRECTIVES 2011/65/EU FOR RoHS COMPLIANCY.



THIS IS A C.A.D. GENERATED DRAWING TOLERANCE UNLESS OTHERWISE SPECIFIED DO NOT MAKE MANUAL REVISIONS TO MASTER. .X ±0.25



25W3 Female

36W4 Female





25W3 Male

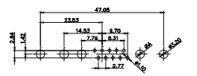


31.75 16,10 22 11.08 ŀ€ 2.77

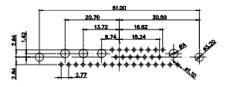


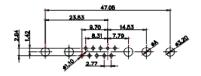


13W3 Male







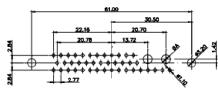


30.50 20.70 16.62 13.72 2.77

13W6 Male



43W2 Male

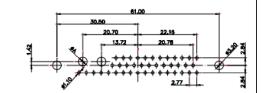






43W2 Female

47W1 Female

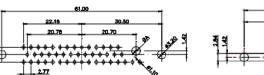


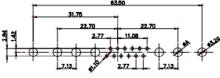
17W5 Male

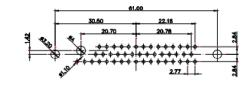
COMPLIANT











|  | SW REFERENCE NO.: 627 COMBO ASSEM |  |                                 | OMBO ASSEMBLY |       |
|--|-----------------------------------|--|---------------------------------|---------------|-------|
|  | COMBINATION                       | DRAWN: C.B   | DATE: JAN. 01/20                | 19            |       |
|  |                                   |  | CHECKED:                        | DATE:         |       |
| THIS SERIES FULLY CONFORMS TO                                    | EDAC INC                          | THESE DRAWINGS AND SPECIFICATIONS<br>ARE THE PROPERTY OF EDAC INC.,AND<br>SHALL NOT BE REPRODUCED,OR COPIED<br>OR USED AS THE BASIS FOR THE<br>MANUFACTURE OR SALE OF APPARATUS<br>WITHOUT WRITTEN PERMISSION. | SCALE: N.T.S                    | SHEET 4 OF    | 4     |
| THE EUROPEAN UNION DIRECTIVES<br>2011/65/EU FOR R₀HS COMPLIANCY. | TORONTO, ONTARIO<br>CANADA        |  | DRAWING NUMBER: 627-9W4-224-2NC |               | ISSUE |
|  |                                   |  | PART NUMBER: 627-9W4            | -224-2NC      | 1     |

.XX ±0.13 .XXX ±0.05

9W4 Female

13W3 Female











