

| UNLESS O | TOLERANCE<br>UNLESS OTHERWISE<br>SPECIFIED |  |  |  |
|----------|--|--|--|--|
| .X       | ±0.25                                      |  |  |  |
| .XX      | ±0.13                                      |  |  |  |

.XXX ±0.05

THIS IS A C.A.D. GENERATED DRAWING DO NOT MAKE MANUAL REVISIONS TO MASTER.



ISSUE NUMBER ORIGINAL



NOTES:

MATERIAL:

HOUSING: THERMOPLASTIC POLYESTER, UL94V-0

SHELL: STEEL, Sn or Ni PLATED

CONTACT: COPPER ALLOY SEE ORDERING GUIDE FOR PLATING

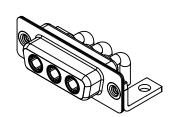
OPERATING TEMPERATURE: -55°C ~ 125°C

SIGNAL CONTACT CURRENT RATING: 5A PER CONTACT

SIGNAL CONTACT RESISTANCE: 10mΩ MAX. INSULATOR RESISTANCE:  $5000M\Omega$  min.

**DIELECTRIC** 

WITHSTANDING VOLTAGE: 1000V AC rms



| $igcup_{}$ | <u> </u> |
|------------|----------|

## **COMBINATION D-SUB**



EDAC INC TORONTO, ONTARIO CANADA

THESE DRAWINGS AND SPECIFICATIONS ARE THE PROPERTY OF EDAC INC..AND SHALL NOT BE REPRODUCED, OR COPIED OR USED AS THE BASIS FOR THE MANUFACTURE OR SALE OF APPARATUS WITHOUT WRITTEN PERMISSION.

| SW REFERENCE NO.: 630 COMBO ASSEMBLY |                    |  |
|--------------------------------------|--------------------|--|
| DRAWN: C.B                           | DATE: JAN. 01/2019 |  |
| CHECKED:                             | DATE:              |  |
| SCALE: (IN C.A.D. 1:1)               | SHEET 1 OF 4       |  |
| DRAWING NUMBER: 630-3W3-240-2T4      |                    |  |

630-3W3-240-2T4

PART NUMBER:



THIS SERIES FULLY CONFORMS TO THE EUROPEAN UNION DIRECTIVES 2011/65/EU FOR RoHS COMPLIANCY.

TOLERANCE UNLESS OTHERWISE SPECIFIED

.X ±0.25 .XX ±0.13 .XXX ±0.05

THIS IS A C.A.D. GENERATED DRAWING DO NOT MAKE MANUAL REVISIONS TO MASTER.



ISSUE NUMBER (1) **ORIGINAL** 

00 2W2

3W3



3WK3



2WK2

0000) 0 000)0 lοſ

0...0

(...0...) 11W1

000::::0

000000

5W5

000 ....0

7W2

9W4



0......0 17W2

21W1

000000:::

13W6

000:::::000

17W5

00000000 8W8

00\*\*\*\*\*\*\*\*\* 25W3

O :::::::::::: O 27W2

0000000

21W4

00000000 24W7

0.00::::::0 36W4





43W2

47W1

**COMBINATION D-SUB** 

YOUR CONNECTION TO QUALITY & SERVICE

EDAC INC TORONTO, ONTARIO CANADA

THESE DRAWINGS AND SPECIFICATIONS ARE THE PROPERTY OF EDAC INC..AND SHALL NOT BE REPRODUCED,OR COPIED OR USED AS THE BASIS FOR THE MANUFACTURE OR SALE OF APPARATUS WITHOUT WRITTEN PERMISSION.

| SW REFERENCE NO.:               | 630 COMBO ASSEMBLY |       |      |       |    |  |
|---------------------------------|--------------------|-------|------|-------|----|--|
| DRAWN: C.B                      |                    | DATE: | JAN. | 01/20 | 19 |  |
| CHECKED:                        |                    | DATE: |      |       |    |  |
| SCALE: N.T.S                    |                    | SHEET | 2    | OF    | 6  |  |
| DRAWING NUMBER: 630-3W3-240-2T4 |                    |       | ISSI | IF    |    |  |

030-3773-240-214 PART NUMBER: 630-3W3-240-2T4 TOLERANCE UNLESS OTHERWISE SPECIFIED .X ±0.25 .XX ±0.13

.XXX ±0.05

THIS IS A C.A.D. GENERATED DRAWING DO NOT MAKE MANUAL REVISIONS TO MASTER.



ISSUE NUMBER ORIGINAL

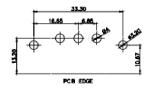
2W2 / 2WK2

3W3 / 3WK3

5W1 Male/Female

24W7 Male/Female



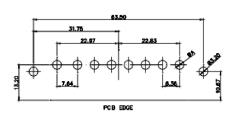






5W5 Male

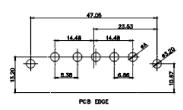
8W8 Male



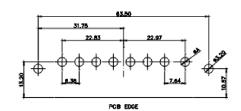
7W2 Male/Female








8W8 Female



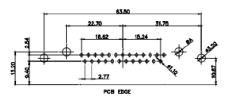
11W1 Male/Female



PCB EDGE

27W2 Male/Female

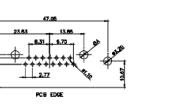
21W4 Male/Female



17W2 Male/Female

21W1 Male/Female

PART NUMBER:



PCB EDGE

## CURRENT RATING / ØA

10A / 2.2 20A / 3.3 30A / 3.7 40A / 4.2

## **COMBINATION D-SUB**



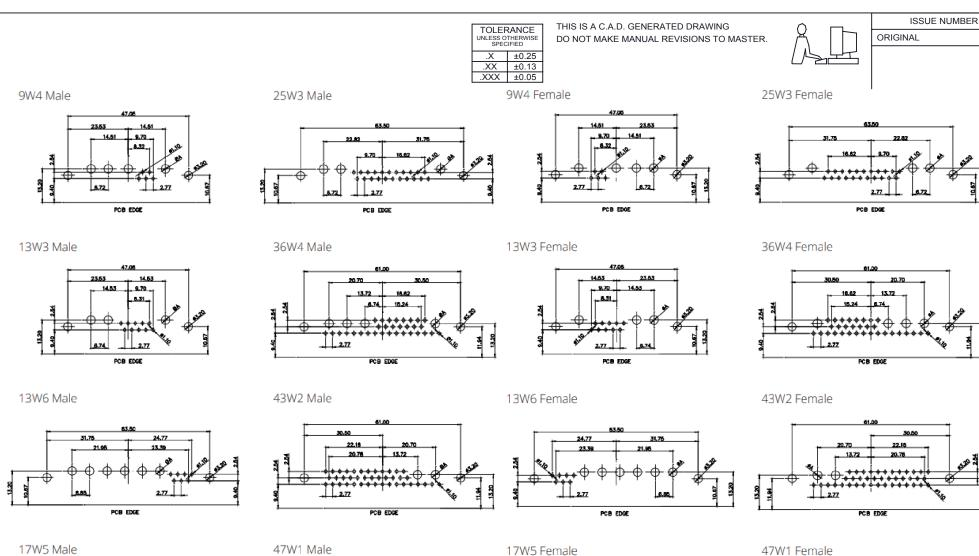
EDAC INC TORONTO, ONTARIO CANADA

THESE DRAWINGS AND SPECIFICATIONS ARE THE PROPERTY OF EDAC INC..AND SHALL NOT BE REPRODUCED,OR COPIED OR USED AS THE BASIS FOR THE MANUFACTURE OR SALE OF APPARATUS WITHOUT WRITTEN PERMISSION.

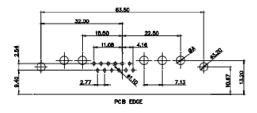
| SW REFERENCE NO.: 630 COMBO ASSEMBLY |                    |   |  |  |
|--------------------------------------|--------------------|---|--|--|
| DRAWN: C.B                           | DATE: JAN. 01/2019 |   |  |  |
| CHECKED:                             | DATE:              |   |  |  |
| SCALE: N.T.S                         | SHEET 3 OF 4       |   |  |  |
| DRAWING NUMBER: 630-3                | W3-240-2T4 ISSUE   | _ |  |  |

630-3W3-240-2T4

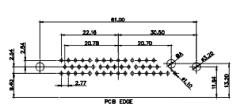
THIS SERIES FULLY CONFORMS TO THE EUROPEAN UNION DIRECTIVES 2011/65/EU FOR RoHS COMPLIANCY.



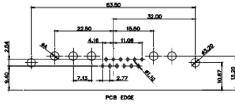


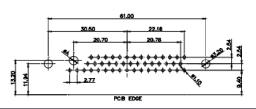


47W1 Male



17W5 Female





## **COMBINATION D-SUB**



EDAC INC TORONTO, ONTARIO CANADA

THESE DRAWINGS AND SPECIFICATIONS ARE THE PROPERTY OF EDAC INC.,AND SHALL NOT BE REPRODUCED,OR COPIED OR USED AS THE BASIS FOR THE MANUFACTURE OR SALE OF APPARATUS WITHOUT WRITTEN PERMISSION.

| SW REFERENCE NO.:               | N REFERENCE NO.: 630 COMBO ASSEMBLY |        |      |       |    |
|---------------------------------|-------------------------------------|--------|------|-------|----|
| DRAWN: C.B                      |                                     | DATE:  | JAN. | 01/20 | 19 |
| CHECKED:                        |                                     | DATE:  |      |       |    |
| SCALE: N.T.S                    |                                     | SHEET  | 4    | OF    | 4  |
| DPAWING NUMBER: 630-3W3-240-2T4 |                                     | ISSLIE |      |       |    |

DRAWING NUMBER: 630-3773-240-214 ISSUE PART NUMBER: 630-3W3-240-2T4

THIS SERIES FULLY CONFORMS TO THE EUROPEAN UNION DIRECTIVES 2011/65/EU FOR RoHS COMPLIANCY.