SIEMENS

Data sheet



Illuminated pushbutton, 22 mm, round, metal, shiny, clear, pushbutton, flat, momentary contact type, with holder, 1NO, LED module with integrated LED 110 V AC, screw terminal, Z=20-unit packaging

product brand name	SIRIUS ACT	
product designation	Illuminated pushbuttons	
design of the product	Complete unit	
product type designation	3SU1	
product line	Metal, shiny, 22 mm	
manufacturer's article number		
 of supplied contact module at position 1 	3SU1400-1AA10-1BA0	
 of supplied LED module 	3SU1401-1BC60-1AA0	
 of the supplied holder 	3SU1550-0AA10-0AA0	
of the supplied actuator	3SU1051-0AB70-0AA0	
number of command points	1	
Actuator		
design of the actuating element	Button, flat	
principle of operation of the actuating element	momentary contact type	
product extension optional light source	Yes	
color of the actuating element	clear	
material of the actuating element	plastic	
shape of the actuating element	round	
outer diameter of the actuating element	29.45 mm	
number of contact modules	1	
Front ring		
product component front ring	Yes	
product component front ring design of the front ring	Yes Standard	
design of the front ring	Standard	
design of the front ring material of the front ring	Standard Metal, high gloss	
design of the front ring material of the front ring color of the front ring	Standard Metal, high gloss	
design of the front ring material of the front ring color of the front ring Holder	Standard Metal, high gloss silver	
design of the front ring material of the front ring color of the front ring Holder material of the holder	Standard Metal, high gloss silver	
design of the front ring material of the front ring color of the front ring Holder material of the holder Display	Standard Metal, high gloss silver Plastic	
design of the front ring material of the front ring color of the front ring Holder material of the holder Display number of LED modules	Standard Metal, high gloss silver Plastic	
design of the front ring material of the front ring color of the front ring Holder material of the holder Display number of LED modules General technical data	Standard Metal, high gloss silver Plastic	
design of the front ring material of the front ring color of the front ring Holder material of the holder Display number of LED modules General technical data product function positive opening	Standard Metal, high gloss silver Plastic 1	
design of the front ring material of the front ring color of the front ring Holder material of the holder Display number of LED modules General technical data product function positive opening product component light source	Standard Metal, high gloss silver Plastic 1 No Yes	
design of the front ring material of the front ring color of the front ring Holder material of the holder Display number of LED modules General technical data product function positive opening product component light source insulation voltage rated value	Standard Metal, high gloss silver Plastic 1 No Yes 320 V	
design of the front ring material of the front ring color of the front ring Holder material of the holder Display number of LED modules General technical data product function positive opening product component light source insulation voltage rated value degree of pollution	Standard Metal, high gloss silver Plastic 1 No Yes 320 V 3	
design of the front ring material of the front ring color of the front ring Holder material of the holder Display number of LED modules General technical data product function positive opening product component light source insulation voltage rated value degree of pollution type of voltage of the operating voltage	Standard Metal, high gloss silver Plastic 1 No Yes 320 V 3 AC/DC	
design of the front ring material of the front ring color of the front ring Holder material of the holder Display number of LED modules General technical data product function positive opening product component light source insulation voltage rated value degree of pollution type of voltage of the operating voltage surge voltage resistance rated value	Standard Metal, high gloss silver Plastic 1 No Yes 320 V 3 AC/DC 4 kV	

shock resistance	
according to IEC 60068-2-27	sinusoidal half-wave 15g / 11 ms
vibration resistance	
according to IEC 60068-2-6	10 500 Hz: 5g
operating frequency maximum	3 600 1/h
mechanical service life (switching cycles) typical	3 000 000
electrical endurance (switching cycles) typical	10 000 000
thermal current	10 A
reference code according to IEC 81346-2	S
continuous current of the C characteristic MCB	10 A; for a short-circuit current smaller than 400 A
continuous current of the quick DIAZED fuse link	10 A
continuous current of the DIAZED fuse link gG	10 A
Substance Prohibitance (Date)	10/01/2014
operating voltage	
• at AC	5 500.14
— at 50 Hz rated value	5 500 V
— at 60 Hz rated value	5 500 V
at DC rated value	5 500 V
Power Electronics	
contact reliability	One maloperation per 100 million (17 V, 5 mA), one maloperation per 10 million (5 V, 1 mA)
Supply voltage	minor (C v, 1 mr)
	AC
type of voltage of the supply voltage of the light source	AC
supply voltage of the light source at AC	110 V
at 50 Hz rated value at 60 Hz rated value	110 V
at 60 Hz rated value Control signific Control	110 V
Control circuit/ Control	
inrush current of LED module maximum	3 A
Auxiliary circuit	
design of the contact of auxiliary contacts	Silver alloy
number of NC contacts for auxiliary contacts	0
number of NO contacts for auxiliary contacts	1
Connections/ Terminals	
type of electrical connection	screw-type terminals
of modules and accessories	Screw-type terminal
type of connectable conductor cross-sections	0 (0.5, 0.75, 2)
solid with core end processing	2x (0.5 0.75 mm²)
solid without core end processing	2x (1.0 1.5 mm²)
finely stranded with core end processing	2x (0.5 1.5 mm²)
finely stranded without core end processing	2x (1,0 1,5 mm²)
at AWG cables	2x (18 14)
tightening torque of the screws in the bracket	1 1.2 N·m
tightening torque with screw-type terminals	0.8 0.9 N·m
Lamp	
type of light source	LED
color of the light source	white
light intensity	900 1 400 mcd
Ambient conditions	
ambient temperature	
during operation	-25 +70 °C
during storage	-40 +80 °C
environmental category during operation according to IEC 60721	3M6, 3S2, 3B2, 3K6 (with relative air humidity of 10 95%, no condensation in operation permitted for all devices behind front panel)
Installation/ mounting/ dimensions	
fastening method	front plate mounting
of modules and accessories	Front plate mounting
height	40 mm
width	30 mm
shape of the installation opening	round

mounting diameter	22.3 mm
positive tolerance of installation diameter	0.4 mm
mounting height	11 mm
installation width	29.5 mm
installation depth	49.7 mm
Cartificates/approvals	

Certificates/ approvals

Further information

Information- and Downloadcenter (Catalogs, Brochures,...)

https://www.siemens.com/ic10

Industry Mall (Online ordering system)

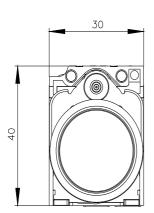
https://mall.industry.siemens.com/mall/en/en/Catalog/product?mlfb=3SU1153-0AB70-1BA0-Z X90

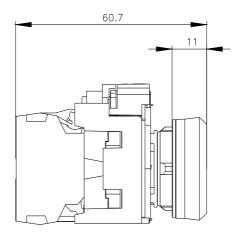
Cax online generator

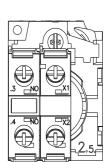
http://support.automation.siemens.com/WW/CAXorder/default.aspx?lang=en&mlfb=3SU1153-0AB70-1BA0-Z X90

Service&Support (Manuals, Certificates, Characteristics, FAQs,...)

https://support.industry.siemens.com/cs/ww/en/ps/3SU1153-0AB70-1BA0-Z X90







last modified:

1/26/2022