MYD-CZU3EG/4EV/5EV-V2 Development Board

- > MYC-CZU3EG/4EV/5EV-V2 CPU Module as Controller Board
- Xilinx Zynq UltraScale+ ZU3EG/4EV/5EV MPSoC based on 1.2GHz Quad Arm Cortex-A53 and 600MHz Dual Cortex-R5 Cores
- > 4GB DDR4 SDRAM (64bit, 2400MHz), 4GB eMMC Flash, 128MB QSPI Flash
- > USB 3.0, Gigabit Ethernet, CAN, TF, DisplayPort (DP), PCIe interface, SATA interface, JTAG...
- > 2 x PMoD, 1 x FMC, 4 x SFP+ (only for EV MPSoCs), ARDUINO User Interface, HDMI, LCD
- > Optional 7-inch LCD Modules and USB Camera Module
- Ready-to-Run PetaLinux 2020.1
- > Supports Xilinx Vitis Software Development Platform



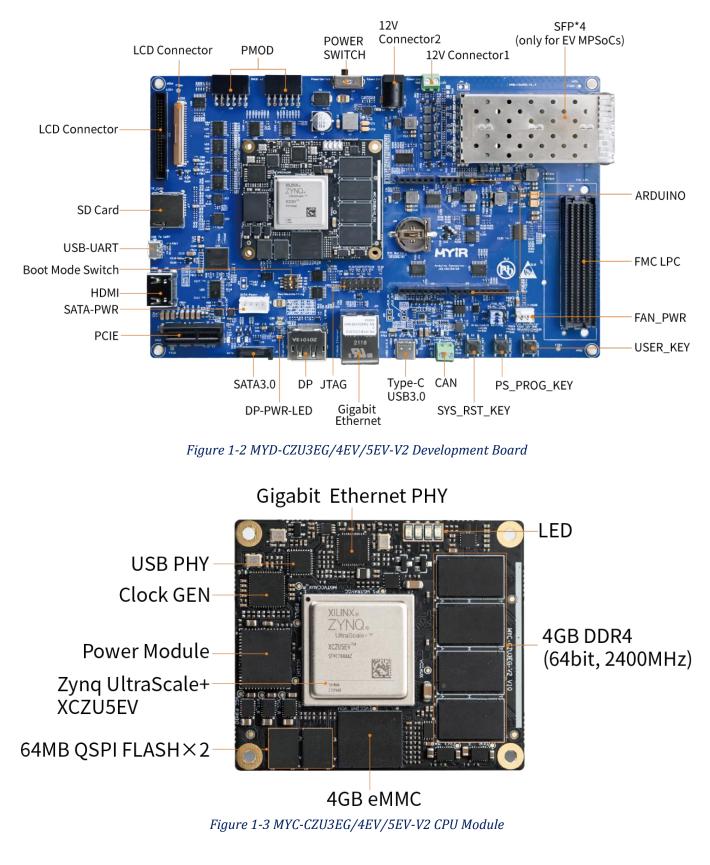
Figure 1-1 MYD-CZU3EG/4EV/5EV-V2 development board

The <u>MYD-CZU3EG/4EV/5EV-V2 development board</u> consists of the <u>MYC-CZU3EG/4EV/5EV-V2 CPU Module</u> and a specially designed base board to provide a complete and versatile platform for evaluating and prototyping based on Xilinx Zynq UltraScale+ MPSoC devices.

The <u>MYC-CZU3EG/4EV/5EV-V2 CPU Module</u> is an Arm SOM with integrated XCZU3EG-1SFVC784E / XCZU4EV-1SFVC784I / XCZU5EV-2SFVC784I MPSoC, 4GB DDR4, 4GB eMMC, and 128MB QSPI Flash, Ethernet PHY, USB PHY and Power Module. It is mounted on the MYD-CZU3EG-V2 base board through two 0.5mm pitch 160-pin Razor Beam High-Speed Sockets.

The <u>MYD-CZU3EG/4EV/5EV-V2</u> Zynq UltraScale+ ZU3EG/4EV/5EV MPSoC development board has extended a rich peripheral set and interfaces on the base board through connectors and headers including USB 3.0, Gigabit Ethernet, CAN, TF, DisplayPort (DP), PCIe interface, SATA interface, JTAG, HDMI, LCD interface, ARDUINO User Interface, PMoD, FMC, and four SFP+ interfaces (for EV MPSoCs only).

The <u>MYD-CZU3EG/4EV/5EV-V2</u> is capable of running PetaLinux2020.1 and supporting Vitis development. It comes with necessary cable accessories as well as detailed documentations and software package. Typical applications are the Internet, cloud computing, Data center, Machine Vision, Military facilities, Flight navigation and other embedded applications.



Hardware Specification

Zynq[®] UltraScale+[™] MPSoC devices provide 64-bit processor scalability while combining real-time control with soft and hard engines for graphics, video, waveform, and packet processing. Built on a common real-time processor and programmable logic equipped platform, three distinct variants include dual application processor (CG) devices, quad application processor and GPU (EG) devices, and video codec (EV) devices.

	CG Devices	EG Devices	EV Devices
Application Processor	Dual-core ARM [®] Cortex [™] -A53 MPCore [™] up to 1.3GHz	Quad-core ARM Cortex-A53 MPCore up to 1.5GHz	Quad-core ARM Cortex-A53 MPCore up to 1.5GHz
Real-Time Processor	Dual-core ARM Cortex-R5 MPCore up to 533MHz	Dual-core ARM Cortex-R5 MPCore up to 600MHz	Dual-core ARM Cortex-R5 MPCore up to 600MHz
Graphics Processor		Mali™-400 MP2	Mali™-400 MP2
Video Codec			H.264 / H.265
Programmable Logic	103K–600K System Logic Cells	103K–1143K System Logic Cells	192K–504K System Logic Cells
Applications	 Sensor Processing & Fusion Motor Control Low-cost Ultrasound Traffic Engineering 	 Flight Navigation Missile & Munitions Military Construction Secure Solutions Networking Cloud Computing Security Data Center Machine Vision Medical Endoscopy 	 Situational Awareness Surveillance/Reconnaissance Smart Vision Image Manipulation Graphic Overlay Human Machine Interface Automotive ADAS Video Processing Interactive Display

Figure 1-4 Zynq UltraScale+ MPSoCs

The Zynq UltraScale+ family provides footprint compatibility to enable users to migrate designs from one device to another. Any two packages with the same footprint identifier code (last letter and number sequence) are footprint compatible. MYIR is using the **XCZU3EG-1SFVC784E / XCZU4EV-1SFVC784I / XCZU5EV-2SFVC784I** MPSoC by default, the C784 package covers the widest footprint compatibilities that enable users to select devices among CG, EG and EV.

									Zyn	q® l	Jitra	Scal	e+™								
		CG Devices					EG Devices								EV Devices						
Ркд	Pkg mm	ZU2CG ZU3CG	ZU4CG	ZU5CG	ZU6CG	ZU7CG	ZU9CG	ZU2EG	ZU3EG	ZU4EG	ZU5EG	ZU6EG	ZU7EG	ZU9EG	ZU11EG	ZU15EG	SZU17EG	ZU19EG	ZU4EV	ZU5EV	ZU7EV
A484	19								-0											-	
A625	21								-												
C784	23		-	-0-			_		-		-0-				-	-			-0-	-0	
B900	31			-		-				-	-0-		-0						-0-		-0
C900	31				-		-0-					-			-	-					
B1156	35				-		-0-					-8-		-		-8					
C1156	35					-	_						-			1					-0
B1517	40														-		-	-			
F1517	40					-	_		-			-		1. 1.						_	-0
C1760	42.5														-			-			
D1760	42.5																-	-			
E1924	45																-	-			

MYIR TECH LIMITED

MYIR supply the MYD-CZU3EG/4EV/5EV-V2 development boards with XCZU3EG, XCZU4EV or XCZU5EV MPSoC as options. The main features for the MPSoC devices are summarized as below.

Device	XCZU2CG	XCZU3CG	XCZU3EG	XCZU4EV	XCZU5EV				
Logic cells (k)	103	154	154	192	256				
CLB Flip-Flops (K)	94	94 141		176	234				
CLB LUTs (K)	47 71		71	88	117				
Block RAM (Mb)	5.3	7.6	7.6	4.5	5.1				
UltraRAM (Mb)	-	-	-	13.5	18.0				
DSP Slices	240	360	360	728	1,248				
GTX transceivers	PS-GTR4x PS-GTR4x (6Gb/s) (6Gb/s)		PS-GTR4x (6Gb/s)	PS-GTR4x (6Gb/s), GTH4x (16.3Gb/s)	PS-GTR4x (6Gb/s), GTH4x (16.3Gb/s)				
Processor Units	1		_1		1				
Application Processor Unit	Dual-core Al Cortex [™] -A53 up to 1.3GH	3 MPCore™	Quad-core A 1.5GHz	ARM® Cortex™-A53 M	IPCore™ up to				
Memory w/ECC	L1 Cache 32KB I / D per core, L2 Cache 1MB, on-chip Memory 256KB								
Real-Time Processor Unit	Dual-core ARM Cortex-R5 MPCore™ up to 600MHz								
Memory w/ECC	L1 Cache 32KB I / D per core, Tightly Coupled Memory 128KB per core								
Graphics Processing Unit	Mali [™] -400 MP2 up to 667MHz								
Video Codec	-	-	-	- H.264 / H.265					
Memory L2 Cache	64KB								
External Memory, Connectiv	ity, Integrated	Block Functio	onality						
Dynamic Memory Interface	x32/x64: DDR4, LPDDR4, DDR3, DDR3L, LPDDR3 with ECC								
Static Memory Interfaces	NAND, 2x Quad-SPI								
High-Speed Connectivity	PCIe® Gen2 x4, 2x USB3.0, SATA 3.1, DisplayPort, 4x Tri-mode Gigabit Ethernet								
General Connectivity	2 x USB 2.0, 2 x SD/SDIO, 2 x UART, 2 x CAN 2.0B, 2 x I2C, 2 x SPI, 4 x 32b GPIO								
Power Management	Full / Low / PL / Battery Power Domains								
Security	RSA, AES, and SHA								
AMS - System Monitor	10-bit, 1MSPS – Temperature and Voltage Monitor								

Table 1-1 MPSoC device selection guide

Mechanical Parameters

- ✓ Dimensions: 60.00mm x 52.00mm (CPU Module), 195.33mm x 123.95mm (base board)
- ✓ PCB Layers: 12-layer design (CPU Module), 6-layer design (base board)
- ✓ Power supply: 3.3V (CPU Module), 12V (base board)
- ✓ Working temp.: 0~70 Celsius (commercial grade)

The MYD-CZU3EG/4EV/5EV-V2 Controller Board (MYC-CZU3EG/4EV/5EV-V2 CPU Module)



Figure 1-6 MYC-CZU3EG/4EV/5EV-V2 Top-view



Figure 1-7 MYC-CZU3EG/4EV/5EV-V2 Bottom-view

MPSoC

- ✓ Xilinx Zynq UltraScale+ XCZU3EG-1SFVC784E / XCZU4EV-1SFVC784I / XCZU5EV-2SFVC784I MPSoC
 - 1.2 GHz 64 bit Quad-core ARM® Cortex[™]-A53 (up to 1.5GHz)
 - 600MHz Dual-core ARM® Cortex[™]-R5 processor
 - 667MHz ARM Mali[™]-400MP2 Graphics Processor
 - 16nm FinFET+ FPGA fabric

Memory

- ✓ 4GB DDR4 SDRAM (64-bit, 2400MHz)
- ✓ 4GB eMMC Flash
- ✓ 128MB QSPI Flash

Peripherals and Signals Routed to Pins

- ✓ Gigabit Ethernet PHY
- ✓ USB PHY
- ✓ Power Module
- ✓ Clock Generator
- ✓ Watchdog
- ✓ Four LEDs
 - One yellow LED for ERROR_STATUS indicator (indicate a secure lockdown state)
 - One yellow LED for ERROR_OUT indicator (Asserted for accidental power loss, hardware error)
 - One green LED for PS_Done indicator (indicate the pl configuration is done)
 - One green LED for PS_INIT indicator (indicate the ps is initialized after a power-on reset)

- ✓ Two 0.5mm pitch 160-pin Razor Beam High-Speed headers bring out
 - 4 PS GTR transceivers along with 2 GTR reference clock inputs
 - PS JTAG interface, USB 2.0 interface, Gigabit Ethernet interface and etc.
 - 4 PL GTH transceivers along with 1 GTH reference clock inputs (only for Zynq UltraScale+ EV Devices)
 - 156 user PL I/O pins

The MYD-CZU3EG/4EV/5EV-V2 Development Board Base Board (MYB-CZU3EG/4EV/5EV)




Figure 1-8 MYD-CZU3EG/4EV/5EV-V2 Development Board Base Board

PS Unit

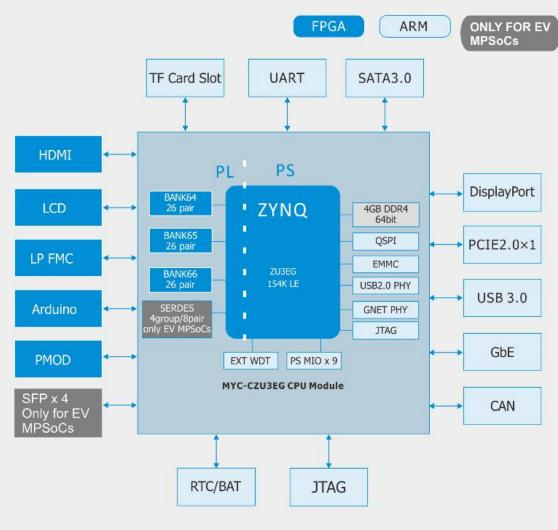
- ✓ One USB 3.0 (Type-C interface)
- ✓ One USB to UART port
- ✓ One TF card slot
- ✓ One CAN interface
- ✓ One 10/100/1000Mbps Ethernet interface
- ✓ One PCIe interface
- ✓ One SATA interface
- ✓ One 2.54mm pitch 14-pin JTAG interface (PS, PL reused)
- ✓ Buttons (one user button, one system reset button and one ps-programming button)
- ✓ One DisplayPort (DP)
- ✓ Battery backed RTC

PL Unit

- ✓ One Xilinx standard LPFMC interface
- ✓ One HDMI interface (signals reused with LCD/TSP interface)
- ✓ Four SFP+ transceiver interfaces (up to 10Gpbs, only for Zynq UltraScale+ EV Devices)
- ✓ Two-channel Pmod
- ✓ ARDUINO user interface
- ✓ LCD/TSP interface (24-bit RGB, supports resistive and capacitive touch screen panels)

- ✓ Three LEDs
- One blue LED for power indicator
- One red LED for FPGA programming indicator
- One green LED for user defined

Function Block Diagram



MYD-CZU3EG Development Board

Figure 1-9 Function Block Diagram of MYD-CZU3EG/4EV/5EV-V2



Dimension Chart

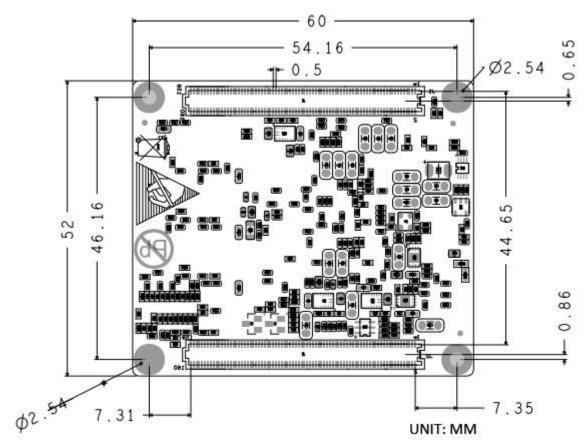
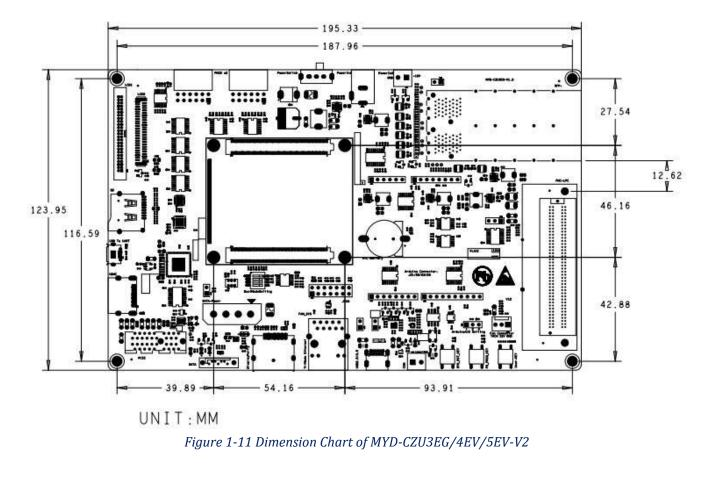


Figure 1-10 Dimension Chart of MYC-CZU3EG/4EV/5EV-V2 (Top-view)



MYIR TECH LIMITED

Software Features

The MYD-CZU3EG/4EV/5EV-V2 Development Board is preloaded with PetaLinux 2020.1. MYIR provides software package in product disk along with the goods delivery. The software package features as below:

Item	Features	Description	Remark				
Cross	gcc9.2.0	gcc version 9.2.0					
compiler	gcc 5.2.1	gcc version 5.2.1 (Linaro GCC5.2)					
Boot program	BOOT.BIN	First boot program including FSBL, u-boot2020.01	Source code provided				
Linux Kernel	Linux 5.4.0	Customized kernel for MYD-CZU3EG/4EV/5EV-V2	Source code provided				
	SFP & SFP+	SFP driver and SFP+ driver (only for CZU4EV/5EV)	Source code provided				
	VCU	VCU driver (only for CZU4EV/5EV)	Source code provided				
	USB Host	USB2.0/USB3.0 Host driver	Source code provided				
	Ethernet	Gigabit Ethernet driver	Source code provided				
	MMC/SD/TF	MMC/SD/TF card driver	Source code provided				
	QSPI Flash	QSPI Flash driver	Source code provided				
	PCI-E	PCI-E driver	Source code provided				
	CAN	CAN driver	Source code provided				
	DP	DP display driver	Source code provided				
	HDMI	HDMI display driver	Source code provided				
Drivers	LCD	LCD display driver	Source code provided				
	Button	Button driver	Source code provided				
	UART	Uart rs232 driver	Source code provided				
	I2C	I2C driver	Source code provided				
	LED	LED driver	Source code provided				
	GPIO	GPIO driver	Source code provided				
	QSPI	QSPI Flash MT25QU512ABB driver	Source code provided				
	Tau ah Cana an	TSC2007 resistive touch screen driver	Source code provided				
	Touch Screen	FT5X0X capacitive touch screen driver	Source code provided				
	SATA	SATA HD driver	Source code provided				
	Watch dog	Watch dog driver	Source code provided				
Example	Including Button, LED, CAN, Rs232, Socket examples						
	Ramdisk	Ramdisk system image	File System				
File System	Rootfs.tar	Buildroot, including QT	Source code provided				
Petalinux	Petalinux2020.1	Supports Xilinx development tools for PetaLinux 2020.1 and provides com inux2020.1 customized Linux BSP in source code including kernel, uboot, filesystem Supports Xilinx Vitis development.					

Table 1-2 Software Features of MYD-CZU3EG/4EV/5EV-V2

Order Information

Item	Packing List					
MYD-CZU3EG-V2 Development Board (Part No.: MYD-CZU3EG-V2-4E4D-1200-C)	 One MYD-CZU3EG/4EV/5EV-V2 Development Board (including the base board and CPU Module with installed estimate boatsing) 					
MYD-CZU4EV-V2 Development Board (Part No.: MYD-CZU4EV-V2-4E4D-1200-C)	 installed active heatsink) One HDMI cable One 12V/5A Power adapter One 1.2m Micro USB2.0 cable 					
YD-CZU5EV-V2 Development Board Part No.: MYD-CZU5EV-V2-4E4D-1200-C)	 One USB A 3.0 to Type-C cable Adapter One 16GB TF card 					
MYC-CZU3EG-V2 CPU Module (Part No.: MYC-CZU3EG-V2-4E4D-1200-C)	MYC-CZU3EG-V2 CPU Module					
MYC-CZU4EV-V2 CPU Module (Part No.: MYC-CZU4EV-V2-4E4D-1200-I-FAN)	MYC-CZU4EV-V2 CPU Module (installed with heatsink)					
MYC-CZU5EV-V2 CPU Module (Part No.: MYC-CZU5EV-V2-4E4D-1200-I-FAN)	MYC-CZU5EV-V2 CPU Module (installed with heatsink)					
MY-LCD70TP LCD Module (Part No.: MY-TFT070RV2)	7-inch LCD Module with resistive touch screen					
MY-LCD70TP-C LCD Module (Part No.: MY-TFT070CV2)	7-inch LCD Module with capacitive touch screen					
MY-CAM002U Camera Module (Part No.: MY-CAM002U)	USB Camera Module					



MYIR Tech Limited Room 04, 6th Floor, Building No.2, Fada Road, Yunli Smart Park, Bantian, Longgang District, Shenzhen, Guangdong, China 518129 E-mail: sales@myirtech.com Phone: +86-755-22984836 Fax: +86-755-25532724 Website: <u>http://www.myirtech.com</u>