IEC Appliance Inlet C14 with Fuseholder 1- or 2-pole





Order required accessories separately

Screw-on mounting



Description

- Panel mount :

Screw-on version from front or rear side, snap-in version from front side

Appliance Inlet Protection class I , Fuseholder for fuse-links 5 x 20 mm 1- or 2-pole, with or without voltage selector (step switch)

- V-Lock notch standard
- Meets the requirements of IEC 60335-1 for appliances in unattended use. This includes the enhanced requirements of glow wire tests acc. to IEC 60695-2-11 or -12 &-13.
- Quick connect terminals 4.8 x 0.8 mm

Unique Selling Proposition

- Very compact design
- Components internally wired
- Integrated voltage selector
- V-Lock cord retaining

See below:

Approvals and Compliances

Characteristics

- Available with or without internal connections
- Plug removal necessary for fuse-link replacement
- Suitable for use in equipment according to IEC/UL 60950

Other versions on request

- With solder terminals
- Fuse drawer with other voltage values
- For protection class II

References

Alternative: version with line filter KFA

Weblinks

pdf data sheet, html datasheet, General Product Information, Distributor-Stock-Check, Accessories, Detailed request for product, Landing Page

Technical Data

Ratings IEC	_10A / 250VAC; 50Hz
Ratings UL/CSA	10A / 250 VAC; 60 Hz
Dielectric Strength	> 3 kVAC between L-N
	> 4 kVAC between L/N-PE
	(1 min/50 Hz)
Allowable Operation Tempe-	-25 °C to 70 °C
rature	
IP-Protection	from front side IP40 acc. to IEC 60529
Insulation cover	Suitable for appliances with protection
	class I acc. to IEC 61140
Terminal	Quick connect terminals 4.8 x 0.8 mm
Panel Thickness S	Screw: max 8 mm
	Mounting screw torque max 0.5 Nm
	Snap-in: 1.5/2/2.5 mm
Material: Housing	Thermoplastic, black, UL 94V-0

appliance inlet/-outlet	C14 / C18 acc. to IEC 60320-1, UL 498, CSA C22.2 no. 42 (for cold conditions) pin-temperature 70 °C, 10 A, Protection Class I
Fuseholder	1 or 2 pole, Shocksafe category PC2 acc. to IEC 60127-6, for fuse-links 5 x 20mm
Rated Power Acceptance @ Ta 23 °C	5 x 20: 2W (1 pole)/ 1.6W (2-pole) per pole
Power Acceptance @ Ta > 23°C	Admissible power acceptance at higher ambient temperature see derating curves
Voltage Selector	optional, step, 2-4 digits

Approvals and Compliances

Detailed information on product approvals, code requirements, usage instructions and detailed test conditions can be looked up in Details about **Approvals**

SCHURTER products are designed for use in industrial environments. They have approvals from independent testing bodies according to national and international standards. Products with specific characteristics and requirements such as required in the automotive sector according to IATF 16949, medical technology according to ISO 13485 or in the aerospace industry can be offered exclusively with customer-specific, individual agreements by SCHURTER.

Approvals

The approval mark is used by the testing authorities to certify compliance with the safety requirements placed on electronic products. Approval Reference Type: KEA

Approval Logo	Certificates	Certification Body	Description
10	VDE Approvals	VDE	Certificate Number: 40046508
c Nus	UL Approvals	UL	UL File Number: E93617
(W)	CCC Approvals	CCC	CCC Certificate Number: 2017180204004083

Product standards

Product standards that are referenced

Organization	Design	Standard	Description
<u>IEC</u>	Designed according to	IEC 60320-1	Appliance couplers for household and similar general purposes
<u>IEC</u>	Designed according to	IEC 60127-6	Miniature fuses. Part 6. Fuse-holders for miniature fuse-links
<u>IEC</u>	Designed according to	IEC 61058-1	Switches for appliances. Part 1. General requirements
(UL)	Designed according to	UL 498	Standard for Attachment Plugs and Receptacles
GSA Group	Designed according to	CSA C22.2 no. 42	General Use Receptacles, Attachment Plugs, and Similar Wiring Devices

Application standards

Application standards where the product can be used

Organization	Design	Standard	Description
<u>IEC.</u>	Designed for applications acc.	IEC/UL 60950	IEC 60950-1 includes the basic requirements for the safety of information technology equipment.
<u>IEC</u>	Designed for applications acc.	IEC 60601-1	Medical electrical equipment - Part 1: General requirements for basic safety and essential performance
<u>IEC</u>	Designed for applications acc.	IEC 60335-1	Safety of electrical appliances for household and similar purposes. Meets the requirements for appliances in unattended use. This includes the enhanced requirements of glow wire tests acc. to IEC 60695-2-11 or -12 & -13.

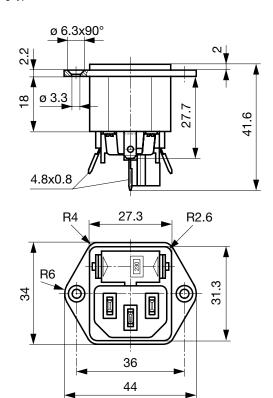
Compliances

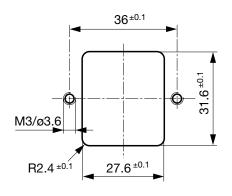
The product complies with following Guide Lines

Identification	Details	Initiator	Description
C€	CE declaration of conformity	SCHURTER AG	The CE marking declares that the product complies with the applicable requirements laid down in the harmonisation of Community legislation on its affixing in accordance with EU Regulation 765/2008.
RoHS	RoHS	SCHURTER AG	Directive RoHS 2011/65/EU, Amendment (EU) 2015/836
©	China RoHS	SCHURTER AG	The law SJ / T 11363-2006 (China RoHS) has been in force since 1 March 2007. It is similar to the EU directive RoHS.
REACH	REACH	SCHURTER AG	On 1 June 2007, Regulation (EC) No 1907/2006 on the Registration, Evaluation, Authorization and Restriction of Chemicals 1 (abbreviated as "REACH") entered into force.
V -Lock		SCHURTER AG	V-Lock system are based on a matching plug-dose combination. The connector is equipped with a notch intended for use with the latching cordset. The cord latching system prevents against accidental removal of the cordset.
00	White paper Glow wire test	SCHURTER AG	Meets the requirements of IEC 60335-1 for appliances in unattended use. This includes the enhanced requirements of glow wire tests acc. to IEC 60695-2-11 or -12 &-13.
T	Medical Technology	SCHURTER AG	Suitable for use in medical equipment according to IEC/UL 60601-1

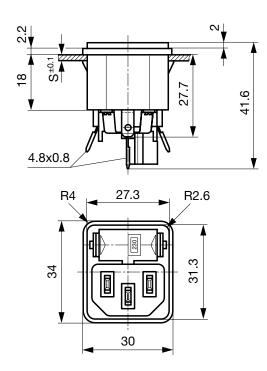
Dimensions [mm]

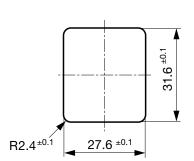
Screw-on mounting type KEA






Snap-in mounting type KEA



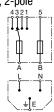


Diagrams

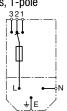
without conn. Voltage Selector 4-positions, 1-pole



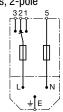
without conn.
Voltage Selector
4-positions, 2-pole



with internal connections Voltage Selector 3-positions, 1-pole



with internal connections Voltage Selector 3-positions, 2-pole

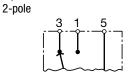


Voltage Selector

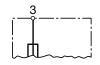
2 pos. 1-pole



Voltage Selector 2 pos.



without voltage selector 1-pole

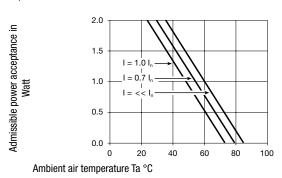


without voltage selector 2-pole

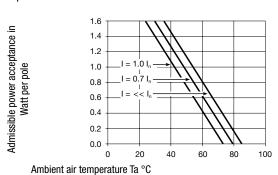


Derating Curves

1-pole



2-pole



All Variants

Type Panel mounting s [mm] Panel Thickness s [mm] Fuseholder s [mm] Voltage Selector Internally wired Order Number KEA Snap-in 1.5 1-pole - ● 4301.0522 KEA Snap-in 1.5 1-pole - ● 4301.2022 KEA Snap-in 2 1-pole - ● 4301.0523 KEA Snap-in 2 1-pole - ● 4301.0233 KEA Snap-in 2.5 1-pole - ● 4301.0233 KEA Snap-in 2.5 1-pole - ● 4301.0224 KEA Snap-in 2.5 1-pole 2 pos. 4301.2024 KEA Snap-in 1.5 1-pole 2 pos. 4301.2142 KEA Snap-in 2 1-pole 3 pos. ● 4301.0022 KEA Snap-in 2 1-pole 3 pos. ● 4301.0023 KEA Snap-in <td< th=""><th></th><th></th><th></th><th></th><th></th><th></th><th></th></td<>							
KEA Snap-in 1.5 1-pole - 4301.2022 KEA Snap-in 2 1-pole - 4301.0523 KEA Snap-in 2 1-pole - 4301.2023 KEA Snap-in 2.5 1-pole - 4301.0524 KEA Snap-in 2.5 1-pole - 4301.2024 KEA Snap-in 1.5 1-pole 2 pos. 4301.2142 KEA Snap-in 2 1-pole 2 pos. 4301.2143 KEA Snap-in 1.5 1-pole 3 pos. 4301.0022 KEA Snap-in 2 1-pole 3 pos. 4301.0023 KEA Snap-in 2.5 1-pole 3 pos. 4301.0023 KEA Snap-in 1.5 1-pole 3/4 digits 4301.0024 KEA Snap-in 2 1-pole 3/4 digits 4301.2062 KEA Snap-in 2.5 1-pole 3/4 digits <t< th=""><th>Туре</th><th>Panel mounting</th><th></th><th>Fuseholder</th><th>Voltage Selector</th><th>Internally wired</th><th>Order Number</th></t<>	Туре	Panel mounting		Fuseholder	Voltage Selector	Internally wired	Order Number
KEA Snap-in 2 1-pole - 4301.0523 KEA Snap-in 2 1-pole - 4301.2023 KEA Snap-in 2.5 1-pole - 4301.0524 KEA Snap-in 2.5 1-pole - 4301.2024 KEA Snap-in 1.5 1-pole 2 pos. 4301.2142 KEA Snap-in 2 1-pole 3 pos. 4301.0224 KEA Snap-in 1.5 1-pole 3 pos. 4301.0022 KEA Snap-in 2 1-pole 3 pos. 4301.0023 KEA Snap-in 2.5 1-pole 3 pos. 4301.0024 KEA Snap-in 1.5 1-pole 3 /4 digits 4301.0024 KEA Snap-in 2 1-pole 3/4 digits 4301.2062 KEA Snap-in 2.5 1-pole 3/4 digits 4301.2063 KEA Snap-in 1.5 2-pole - <	KEA	Snap-in	1.5	1-pole	-	•	4301.0522
KEA Snap-in 2 1-pole - 4301.2023 KEA Snap-in 2.5 1-pole - 4301.0524 KEA Snap-in 2.5 1-pole - 4301.2024 KEA Snap-in 1.5 1-pole 2 pos. 4301.2142 KEA Snap-in 2 1-pole 2 pos. 4301.2143 KEA Snap-in 1.5 1-pole 3 pos. ■ 4301.0022 KEA Snap-in 2 1-pole 3 pos. ■ 4301.0023 KEA Snap-in 2.5 1-pole 3 pos. ■ 4301.0023 KEA Snap-in 1.5 1-pole 3/4 digits 4301.2062 KEA Snap-in 2 1-pole 3/4 digits 4301.2063 KEA Snap-in 1.5 2-pole - ■ 4301.2002 KEA Snap-in 1.5 2-pole - ■ 4301.2002 KEA Snap-in 1.5 2-pole - ■ 4301.2002 KEA </td <td>KEA</td> <td>Snap-in</td> <td>1.5</td> <td>1-pole</td> <td>-</td> <td></td> <td>4301.2022</td>	KEA	Snap-in	1.5	1-pole	-		4301.2022
KEA Snap-in 2.5 1-pole - 4301.0524 KEA Snap-in 2.5 1-pole - 4301.2024 KEA Snap-in 1.5 1-pole 2 pos. 4301.2142 KEA Snap-in 2 1-pole 2 pos. 4301.022 KEA Snap-in 1.5 1-pole 3 pos. 4301.0022 KEA Snap-in 2 1-pole 3 pos. 4301.0023 KEA Snap-in 2.5 1-pole 3 pos. 4301.0024 KEA Snap-in 1.5 1-pole 3/4 digits 4301.2062 KEA Snap-in 2 1-pole 3/4 digits 4301.2063 KEA Snap-in 2.5 1-pole 3/4 digits 4301.2064 KEA Snap-in 1.5 2-pole - 4301.2002 KEA Snap-in 1.5 2-pole - 4301.2002 KEA Snap-in 1.5 2-pole -	KEA	Snap-in	2	1-pole	-	•	4301.0523
KEA Snap-in 2.5 1-pole - 4301.2024 KEA Snap-in 1.5 1-pole 2 pos. 4301.2142 KEA Snap-in 2 1-pole 2 pos. 4301.022 KEA Snap-in 1.5 1-pole 3 pos. ● 4301.0022 KEA Snap-in 2 1-pole 3 pos. ● 4301.0023 KEA Snap-in 2.5 1-pole 3 pos. ● 4301.0024 KEA Snap-in 1.5 1-pole 3/4 digits 4301.2062 KEA Snap-in 2 1-pole 3/4 digits 4301.2063 KEA Snap-in 2.5 1-pole 3/4 digits 4301.2064 KEA Snap-in 1.5 2-pole - ● 4301.2002 KEA Snap-in 1.5 2-pole - ● 4301.2002 KEA Snap-in 1.5 2-pole - ● 4301.0503	KEA	Snap-in	2	1-pole	-		4301.2023
KEA Snap-in 1.5 1-pole 2 pos. 4301.2142 KEA Snap-in 2 1-pole 2 pos. 4301.2143 KEA Snap-in 1.5 1-pole 3 pos. • 4301.0022 KEA Snap-in 2 1-pole 3 pos. • 4301.0023 KEA Snap-in 2.5 1-pole 3/4 digits 4301.2062 KEA Snap-in 2 1-pole 3/4 digits 4301.2062 KEA Snap-in 2.5 1-pole 3/4 digits 4301.2063 KEA Snap-in 2.5 1-pole 3/4 digits 4301.2064 KEA Snap-in 1.5 2-pole - • 4301.0502 KEA Snap-in 1.5 2-pole - • 4301.2002 KEA Snap-in 2 2-pole - • 4301.0503	KEA	Snap-in	2.5	1-pole	-	•	4301.0524
KEA Snap-in 2 1-pole 2 pos. 4301.2143 KEA Snap-in 1.5 1-pole 3 pos. ● 4301.0022 KEA Snap-in 2 1-pole 3 pos. ● 4301.0023 KEA Snap-in 2.5 1-pole 3/4 digits 4301.2062 KEA Snap-in 2 1-pole 3/4 digits 4301.2063 KEA Snap-in 2.5 1-pole 3/4 digits 4301.2064 KEA Snap-in 1.5 2-pole - ● 4301.0502 KEA Snap-in 1.5 2-pole - ● 4301.2002 KEA Snap-in 1.5 2-pole - ● 4301.2002 KEA Snap-in 2 2-pole - ● 4301.0503	KEA	Snap-in	2.5	1-pole	-		4301.2024
KEA Snap-in 1.5 1-pole 3 pos. ● 4301.0022 KEA Snap-in 2 1-pole 3 pos. ● 4301.0023 KEA Snap-in 2.5 1-pole 3 pos. ● 4301.0024 KEA Snap-in 1.5 1-pole 3/4 digits 4301.2062 KEA Snap-in 2 1-pole 3/4 digits 4301.2063 KEA Snap-in 2.5 1-pole 3/4 digits 4301.2064 KEA Snap-in 1.5 2-pole - ● 4301.0502 KEA Snap-in 1.5 2-pole - ● 4301.2002 KEA Snap-in 2 2-pole - ● 4301.0503	KEA	Snap-in	1.5	1-pole	2 pos.		4301.2142
KEA Snap-in 2 1-pole 3 pos. ● 4301.0023 KEA Snap-in 2.5 1-pole 3 pos. ● 4301.0024 KEA Snap-in 1.5 1-pole 3/4 digits 4301.2062 KEA Snap-in 2 1-pole 3/4 digits 4301.2063 KEA Snap-in 2.5 1-pole 3/4 digits 4301.2064 KEA Snap-in 1.5 2-pole - 4301.0502 KEA Snap-in 1.5 2-pole - 4301.2002 KEA Snap-in 2 2-pole - 4301.0503	KEA	Snap-in	2	1-pole	2 pos.		4301.2143
KEA Snap-in 2.5 1-pole 3 pos. 4301.0024 KEA Snap-in 1.5 1-pole 3/4 digits 4301.2062 KEA Snap-in 2 1-pole 3/4 digits 4301.2063 KEA Snap-in 2.5 1-pole 3/4 digits 4301.2064 KEA Snap-in 1.5 2-pole - 4301.0502 KEA Snap-in 1.5 2-pole - 4301.2002 KEA Snap-in 2 2-pole - 4301.0503	KEA	Snap-in	1.5	1-pole	3 pos.	•	4301.0022
KEA Snap-in 1.5 1-pole 3/4 digits 4301.2062 KEA Snap-in 2 1-pole 3/4 digits 4301.2063 KEA Snap-in 2.5 1-pole 3/4 digits 4301.2064 KEA Snap-in 1.5 2-pole - 4301.0502 KEA Snap-in 1.5 2-pole - 4301.2002 KEA Snap-in 2 2-pole - 4301.0503	KEA	Snap-in	2	1-pole	3 pos.	•	4301.0023
KEA Snap-in 2 1-pole 3/4 digits 4301.2063 KEA Snap-in 2.5 1-pole 3/4 digits 4301.2064 KEA Snap-in 1.5 2-pole - 4301.0502 KEA Snap-in 1.5 2-pole - 4301.2002 KEA Snap-in 2 2-pole - 4301.0503	KEA	Snap-in	2.5	1-pole	3 pos.	•	4301.0024
KEA Snap-in 2.5 1-pole 3/4 digits 4301.2064 KEA Snap-in 1.5 2-pole - 4301.0502 KEA Snap-in 1.5 2-pole - 4301.2002 KEA Snap-in 2 2-pole - 4301.0503	KEA	Snap-in	1.5	1-pole	3/4 digits		4301.2062
KEA Snap-in 1.5 2-pole - 4301.0502 KEA Snap-in 1.5 2-pole - 4301.2002 KEA Snap-in 2 2-pole - 4301.0503	KEA	Snap-in	2	1-pole	3/4 digits		4301.2063
KEA Snap-in 1.5 2-pole - 4301.2002 KEA Snap-in 2 2-pole - ● 4301.0503	KEA	Snap-in	2.5	1-pole	3/4 digits		4301.2064
KEA Snap-in 2 2-pole - ◆ 4301.0503	KEA	Snap-in	1.5	2-pole	-	•	4301.0502
·	KEA	Snap-in	1.5	2-pole	-		4301.2002
KEA Snap-in 2 2-pole - 4301.2003	KEA	Snap-in	2	2-pole	-	•	4301.0503
	KEA	Snap-in	2	2-pole	-		4301.2003

Туре	Panel mounting	Panel Thickness s [mm]	Fuseholder	Voltage Selector	Internally wired	Order Number
KEA	Snap-in	2.5	2-pole	-	•	4301.0504
KEA	Snap-in	2.5	2-pole	-		4301.2004
KEA	Snap-in	1.5	2-pole	2 pos.		4301.2122
KEA	Snap-in	2	2-pole	2 pos.		4301.2123
KEA	Snap-in	2.5	2-pole	2 pos.		4301.2124
KEA	Snap-in	1.5	2-pole	3 pos.	•	4301.0002
KEA	Snap-in	2	2-pole	3 pos.	•	4301.0003
KEA	Snap-in	2.5	2-pole	3 pos.	•	4301.0004
KEA	Snap-in	1.5	2-pole	3/4 digits		4301.2042
KEA	Snap-in	2	2-pole	3/4 digits		4301.2043
KEA	Snap-in	2.5	2-pole	3/4 digits		4301.2044
KEA	Screw	-	1-pole	-	•	4301.0521
KEA	Screw	-	1-pole	-		4301.2021
KEA	Screw	-	1-pole	2 pos.		4301.2141
KEA	Screw	-	1-pole	3 pos.	•	4301.0021
KEA	Screw	-	1-pole	3/4 digits		4301.2061
KEA	Screw	-	2-pole	-	•	4301.0501
KEA	Screw	-	2-pole	-		4301.2001
KEA	Screw	-	2-pole	2 pos.		4301.2121
KEA	Screw	-	2-pole	3 pos.	•	4301.0001
KEA	Screw	-	2-pole	3/4 digits		4301.2041

Most Popular.

 $\label{thm:com/ensor} A \textit{vailability for all products can be searched real-time:} https://www.schurter.com/en/Stock-Check/Stock-Check-SCHURTER$

50 Pcs Packaging unit

Required Accessory

Description

Fusedrawer 2

Fusedrawer für Fuse Links 5x20 mm, with or without Voltage Selector Insert



Fingergrip-Safe, 2-pole	3-104-672
Fingergrip, 2-pole, Voltage Selector, 110, 150, 220	4301.1014.01
Fingergrip, 2-pole, Voltage Selector, 120, 240	4301.1014.02
Fingergrip, 2-pole, Voltage Selector, 110, 220	4301.1014.03

Accessories



Wire harness for SCHURTER products



Assorted Covers Rear Cover

0859.0047



Cord retaining kits Cord retaining strain relief

Flat head, A	4700.0001
Countersunk, B	4700.0002

Mating Outlets/Connectors

Category / Description

Appliance Outlet Overview complete



4787, Mounting: Screw-on mounting, Appliance Outlet: IEC Solder terminals, 10 A, Suitable for appliances with protection class I	4787
4788, Mounting: Snap-in version, Appliance Outlet: IEC Solder terminals or quick connect terminals, 10 A, Suitable for appliances with protection class I	4788
IEC Appliance Outlet F or H, Screw-on Mounting, Front Side, Solder, PCB or Quick-connect Terminal	5091
Appliance Outlet further types to KEA	

Connector Overview complete



4022 Mounting: Power Supply Cord, 3 x 1.5 mm², Screw clamps, Connector: IEC C13	4022
4782 Mounting: Power Cord, 3 x 1 mm ² / 3 x 18 AWG, Cable, Connector: IEC C13	4782
4012 Mounting: Power Supply Cord, 3 x 1 mm², Screw clamps, Connector: IEC C13	4012
4785 Mounting: Power Cord, 3 x 1 mm ² / 3 x 18 AWG, Cable, Connector: IEC C13	4785
4300-06 Mounting: Power Cord, 3 x 1 mm ² / 3 x 18 AWG, Cable, Connector: IEC C13	4300-06
Connector further types to KEA	

Mating Outlets/Connectors shuttered



Power Cord Overview complete

VAC13KS, Overview, V-Lock cord retaining, diverse Connector IEC C13, diverse, black	VAC13KS
VAC17KS, V-Lock cord retaining, diverse m, Connector IEC C17, diverse, black / grey / white	VAC17KS

Power Cord further types to KEA