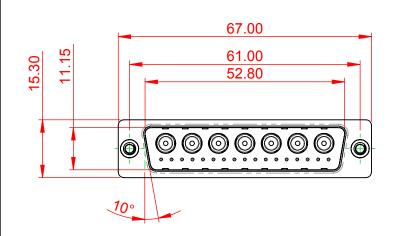


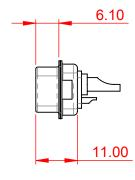
THIS IS A C.A.D. GENERATED DRAWING DO NOT MAKE MANUAL REVISIONS TO MASTER.

| Å |  |
|---|--|
|   |  |

| ISS      | SUE NUMBER |
|----------|------------|
| ORIGINAL |            |

(1)



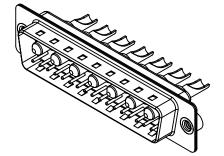


## NOTES:

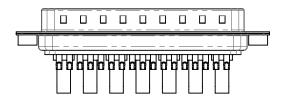
MATERIAL: HOUSING: THERMOPLASTIC POLYESTER, UL94V-0 SHELL: STEEL, Sn or Ni PLATED CONTACT: COPPER ALLOY SEE ORDERING GUIDE FOR PLATING

OPERATING TEMPERATURE: -55°C ~ 125°C

SIGNAL CONTACT CURRENT RATING: 5A PER CONTACT SIGNAL CONTACT RESISTANCE: 10mQ MAX. INSULATOR RESISTANCE: 5000MΩ min. DIELECTRIC WITHSTANDING VOLTAGE: 1000V AC rms

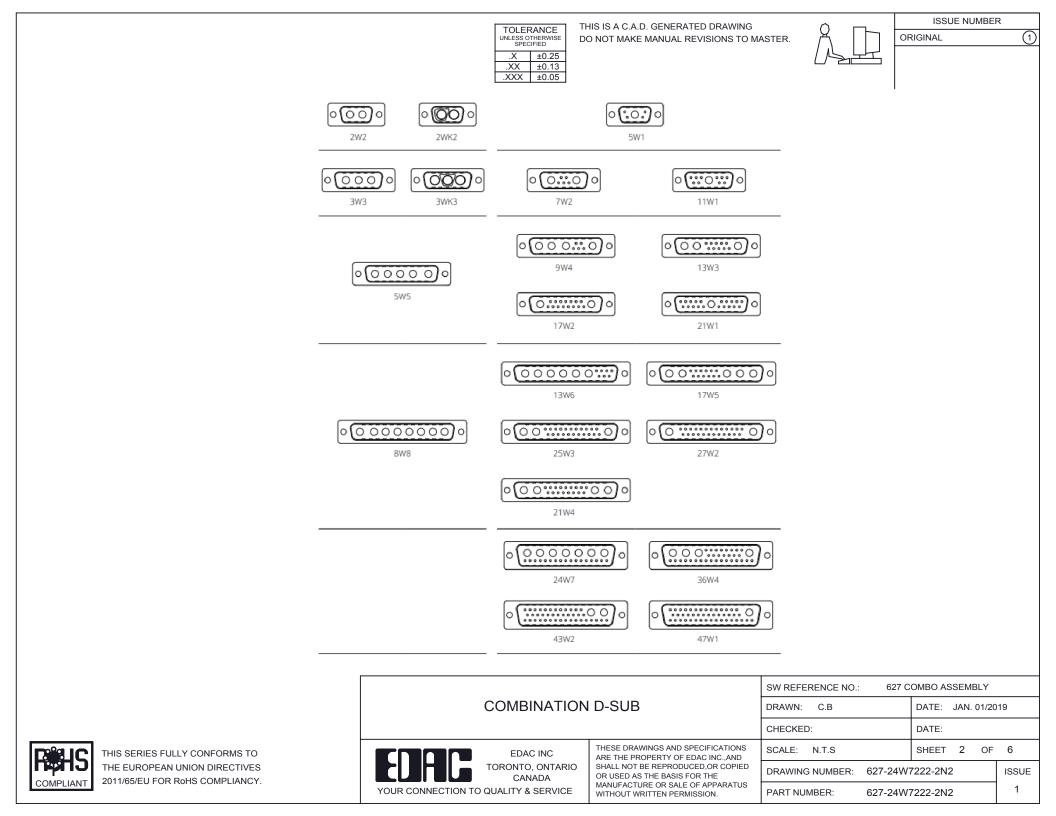


| COMBINATI                            | COMBINATION D-SUB   |                         | DATE: JAN. 01/20 | 19    |
|--------------------------------------|---|-------------------------|------------------|-------|
|                                      |   |                         | DATE:            |       |
|                                      | THESE DRAWINGS AND SPECIFICATIONS<br>ARE THE PROPERTY OF EDAC INC., AND | SCALE: (IN C.A.D. 1:1)  | SHEET 1 OF       | 4     |
| YOUR CONNECTION TO QUALITY & SERVICE | OR USED AS THE BASIS FOR THE  | DRAWING NUMBER: 627-24W | 7222-2N2         | ISSUE |
|                                      | MANUFACTURE OR SALE OF APPARATUS<br>WITHOUT WRITTEN PERMISSION.         | PART NUMBER: 627-24W    | 7222-2N2         | 1     |





THIS SERIES FULLY CONFORMS TO THE EUROPEAN UNION DIRECTIVES 2011/65/EU FOR RoHS COMPLIANCY.



THIS IS A C.A.D. GENERATED DRAWING TOLERANCE UNLESS OTHERWISE SPECIFIED DO NOT MAKE MANUAL REVISIONS TO MASTER. .X ±0.25 .XX ±0.13 .XXX ±0.05



 $\overline{(1)}$ 

2W2 / 2WK2

3W3 / 3WK3

5W1 Male/Female

7W2 Male/Female





21W4 Male/Female



27W2 Male/Female



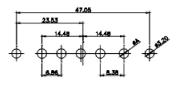
21W1 Male/Female



| COMBINATION D-SUB  |  | SW REFERENCE NO.: 627 COMBO ASSEMBLY |                  |       |  |
|--|--|--------------------------------------|------------------|-------|--|
|  |  | DRAWN: C.B                           | DATE: JAN. 01/20 | 19    |  |
|  |  | CHECKED:                             | DATE:            |       |  |
| EDAC INC<br>TORONTO, ONTARIO<br>YOUR CONNECTION TO QUALITY & SERVICE | THESE DRAWINGS AND SPECIFICATIONS<br>ARE THE PROPERTY OF EDAC INC.,AND<br>SHALL NOT BE REPRODUCED,OR COPIED<br>OR USED AS THE BASIS FOR THE<br>MANUFACTURE OR SALE OF APPARATUS<br>WITHOUT WRITTEN PERMISSION. | SCALE: N.T.S                         | SHEET 3 OF       | 4     |  |
|  |  | DRAWING NUMBER: 627-24W              | 7222-2N2         | ISSUE |  |
|  |  | PART NUMBER: 627-24W                 | 7222-2N2         | 1     |  |

5W5 Male

5W5 Female



47.00

23.53

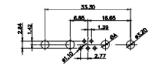
8W8 Male

8W8 Female

31.76

22.83

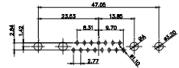




11W1 Male/Female



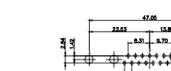
## 17W2 Male/Female




THIS SERIES FULLY CONFORMS TO THE EUROPEAN UNION DIRECTIVES 2011/65/EU FOR RoHS COMPLIANCY. COMPLIANT



20A / 3.3 30A / 3.7 40A / 4.2





 TOLERANCE
 THIS IS A C.A.D. GENERATED DRAWING

 UNLESS OTHERWISE
 DO NOT MAKE MANUAL REVISIONS TO MASTER.

 .X
 ±0.25

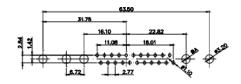




9W4 Male



25W3 Male

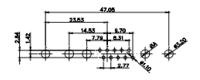


47.05 23.63 9.70 4.51 8.32 7.79 7.79 25W3 Female

36W4 Female



13W3 Male





51.00 30.50 13.72 16.52 5.74 15.24 15.



13W6 Male



43W2 Male



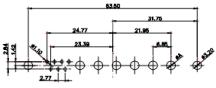


17W5 Female

.XX ±0.13 .XXX ±0.05

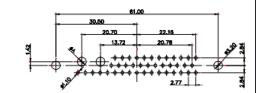
9W4 Female

13W3 Female



43W2 Female

47W1 Female

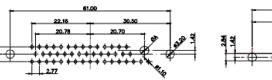


17W5 Male

COMPLIANT



47W1 Male





|   | COMBINATION  | DRAWN: C.B   | DATE: JAN. 01/20                | 19         |       |
|---|--|--|---------------------------------|------------|-------|
|   |  | CHECKED:   | DATE:                           |            |       |
| THIS SERIES FULLY CONFORMS TO<br>THE EUROPEAN UNION DIRECTIVES<br>2011/65/EU FOR RoHS COMPLIANCY. | EDAG INC<br>TORONTO, ONTARIO<br>CANADA<br>YOUR CONNECTION TO QUALITY & SERVICE | THESE DRAWINGS AND SPECIFICATIONS<br>ARE THE PROPERTY OF EDAC INC., AND<br>SHALL NOT BE REPRODUCED, OR COPIED<br>OR USED AS THE BASIS FOR THE<br>MANUFACTURE OR SALE OF APPARATUS<br>WITHOUT WRITTEN PERMISSION. | SCALE: N.T.S                    | SHEET 4 OF | 4     |
|   |  |  | DRAWING NUMBER: 627-24W7222-2N2 |            | ISSUE |
|   |  |  | PART NUMBER: 627-24W            | 7222-2N2   | 1     |