

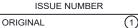
.X ±0.25 .XX ±0.13

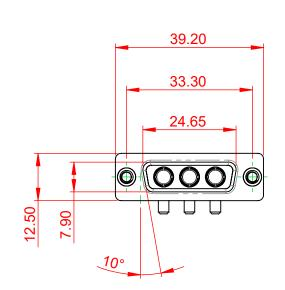
.XXX ±0.05

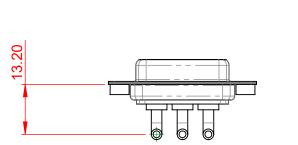
10.70

5.80









## NOTES:

| MATERIAL:<br>HOUSING:<br>SHELL:<br>CONTACT:                  | THERMOPLASTIC POLYES<br>STEEL, NICKEL PLATED<br>COPPER ALLOY, GOLD FL | ,         |
|--|---|-----------|
| OPERATING TEMPERATURE:                                       | -55°C ~ 125°C   |           |
| POWER/CO-AX CONTACT RATING:<br>(IF PRESENT)                  | 20A (CURRENT)   |           |
| SIGNAL CONTACT CURRENT RATING:<br>SIGNAL CONTACT RESISTANCE: | 5A PER CONTACT<br>10mΩ MAX.   | <b>OO</b> |
| INSULATOR RESISTANCE:<br>DIELECTRIC                          | 5000MΩ min.   |           |

SW REFERENCE NO .: 630 COMBO ASSEMBLY COMBINATION D-SUB C.B DATE: JAN. 01/2019 DRAWN: CHECKED: DATE: THESE DRAWINGS AND SPECIFICATIONS OF 2 SCALE: (IN C.A.D. 1:1) SHEET 1 EDAC INC ARE THE PROPERTY OF EDAC INC. AND TORONTO, ONTARIO SHALL NOT BE REPRODUCED, OR COPIED 630-3W3-240-2NA DRAWING NUMBER: ISSUE OR USED AS THE BASIS FOR THE CANADA MANUFACTURE OR SALE OF APPARATUS 1 YOUR CONNECTION TO QUALITY & SERVICE PART NUMBER: 630-3W3-240-2NA WITHOUT WRITTEN PERMISSION.



THIS SERIES FULLY CONFORMS TO THE EUROPEAN UNION DIRECTIVES 2011/65/EU FOR RoHS COMPLIANCY.



WITHSTANDING VOLTAGE:

1000V AC rms

| · · |  |
|-----|--|

