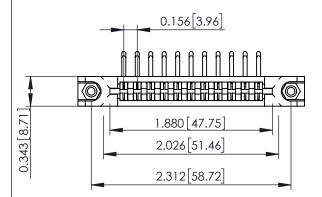
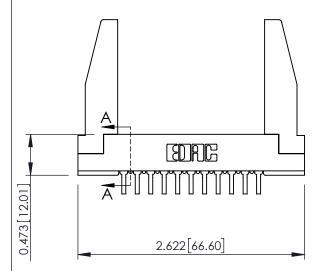
Mounting Option In-Line Card Guides **Contact Detail**

90 Degree Bend (Code 422 and 440 Contacts) .156 [3.96] Contact Spacing x .200 [5.08] Row Spacing



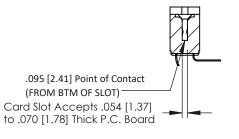


See Accompanying Pages for:

- **Contact Bend Details**
- **Mounting Options**

SECTION A-A

307 ENG MASTER DATE: AUG. 11/09



307 / 357 Card Edge Connector			ACAD REFERENCE NO.		
<u> </u>		DRAWN:	J.LEE		
Part Number: 307-022-559-278			CHECKE):	
EDAC	CINC	THESE DRAWINGS AND SPECIFICATIONS ARE THE PROPERTY OF EDAC INC., AND SHALL NOT BE REPRODUCED OR COPIED.	SCALE:	NTS	5
S S TORONTO), ONTARIO		DDAWING	NIIMDED	

CANADA YOUR CONNECTION TO QUALITY & SERVICE

NTS SHEET 1 OF 3 307 Assembly

