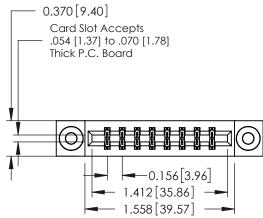
**Mounting Option** 

03-.116 (2.95) I.D. Floating Eyelets



**Contact Detail** 

500-Wire Hole .050x.025(1.27x0.64) - Tail LG=.260(6.60) DO NOT MAKE MANUAL REVISIONS TO MASTER. .156 [3.96] Contact Spacing x .200 [5.08] Row Spacing

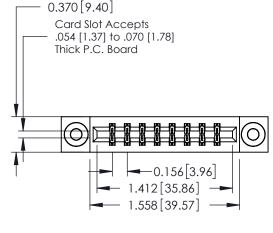
THIS IS A C.A.D. GENERATED DRAWING

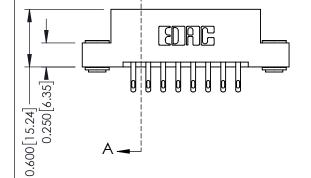


ISSUE NUMBER

ORIGINAL







**See Accompanying Pages for:** 

- **Contact Bend Details**
- **Mounting Options**

337 / 387 Series Card Edge Connector Part Number: 337-016-500-203



**EDAC INC** TORONTO, ONTARIO CANADA

THESE DRAWINGS AND SPECIFICATIONS ARE THE PROPERTY OF EDAC INC., AND SHALL NOT BE REPRODUCED, OR COPIED OR USED AS THE BASIS FOR THE MANUFACTURE OR SALE OF APPARATUS WITHOUT WRITTEN PERMISSION.

	ACAD REFERENCE NO.	337 ENG MASTER	
	DRAWN: J.LEE	DATE: OCT. 06/09	
	CHECKED:	DATE:	
	SCALE: NTS	SHEET 1 OF 3	
	DRAWING NUMBER	ISSUE	
	337 Assembly	1	



ISSUE NUMBER

ORIGINAL

1



337 / 387 Series Card Edge	Connector	ACAD REFERENCE NO.	337 ENG MASTER	
Contact Bend Detail		DRAWN: J.LEE	DATE: OCT. 06/09	
		CHECKED:	DATE:	
EDAC INC TORONTO, ONTARIO CANADA YOUR CONNECTION TO QUALITY & SERVICE	THESE DRAWINGS AND SPECIFICATIONS ARE THE PROPERTY OF EDAC INC.,AND SHALL NOT BE REPRODUCED,OR COPIED OR USED AS THE BASIS FOR THE MANUFACTURE OR SALE OF APPARATUS WITHOUT WRITTEN PERMISSION.	SCALE: NTS	SHEET	2 <b>OF</b> 3
		DRAWING NUMBER		ISSUE
		337 Assembly		1

