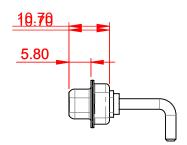


| TOLERANCE UNLESS OTHERWISE SPECIFIED | | |
|--|-------|--|
| .X | ±0.25 | |
| .XX | ±0.13 | |
| .XXX | ±0.05 | |

THIS IS A C.A.D. GENERATED DRAWING DO NOT MAKE MANUAL REVISIONS TO MASTER.



ISSUE NUMBER ORIGINAL



NOTES:

MATERIAL:

HOUSING: THERMOPLASTIC POLYESTER, UL94V-0

SHELL: STEEL, TIN PLATED

CONTACT: COPPER ALLOY, GOLD FLASH PLATED

OPERATING TEMPERATURE: -55°C ~ 125°C

POWER/CO-AX CONTACT RATING: 20A (CURRENT)

(IF PRESENT)

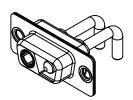
SIGNAL CONTACT CURRENT RATING: 5A PER CONTACT

SIGNAL CONTACT RESISTANCE: $10m\Omega$ MAX.

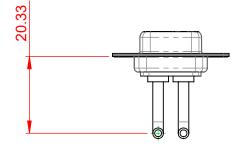
INSULATOR RESISTANCE: 5000MΩ min.

DIELECTRIC

WITHSTANDING VOLTAGE: 1000V AC rms



PART NUMBER:



COMBINATION D-SUB



EDAC INC TORONTO, ONTARIO CANADA

THESE DRAWINGS AND SPECIFICATIONS ARE THE PROPERTY OF EDAC INC..AND SHALL NOT BE REPRODUCED, OR COPIED OR USED AS THE BASIS FOR THE MANUFACTURE OR SALE OF APPARATUS WITHOUT WRITTEN PERMISSION.

| | SW REFERENCE NO.: 630 COMBO ASSEMBLY | | | | | |
|---|--------------------------------------|--------------------|---|--|--|--|
| Ì | DRAWN: C.B | DATE: JAN. 01/2019 | | | | |
| | CHECKED: | DATE: | | | | |
| | SCALE: (IN C.A.D. 1:1) | SHEET 1 OF | 2 | | | |
| | DRAWING NUMBER: 630-2WK2250-2T1 | | | | | |

630-2WK2250-2T1



THIS SERIES FULLY CONFORMS TO THE EUROPEAN UNION DIRECTIVES 2011/65/EU FOR RoHS COMPLIANCY.

TOLERANCE UNLESS OTHERWISE SPECIFIED

.X ±0.25 .XX ±0.13 .XXX ±0.05

THIS IS A C.A.D. GENERATED DRAWING DO NOT MAKE MANUAL REVISIONS TO MASTER.



ISSUE NUMBER (1) **ORIGINAL**

00 2W2

2WK2

o (°:⊙:°

5W1

00000 3W3

0000) 3WK3

0...0 7W2

...0...

11W1

00000 5W5

0000::0 9W4

000::::0

13W3

0......

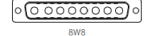
..... 21W1

17W2



000000 lo

17W5




000::::::0 25W3




00*******00

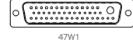
21W4





36W4





43W2

COMBINATION D-SUB

EDAC INC TORONTO, ONTARIO OR USED AS THE BASIS FOR THE CANADA YOUR CONNECTION TO QUALITY & SERVICE

THESE DRAWINGS AND SPECIFICATIONS ARE THE PROPERTY OF EDAC INC..AND SHALL NOT BE REPRODUCED, OR COPIED MANUFACTURE OR SALE OF APPARATUS WITHOUT WRITTEN PERMISSION.

| | SW REFERENCE NO.: 630 COMBO ASSEMBLY | | | | | |
|---|--------------------------------------|--|---------|------|-------|-------|
| | DRAWN: C.B | | DATE: | JAN. | 01/20 | 119 |
| | CHECKED: | | DATE: | | | |
| 3 | SCALE: N.T.S | | SHEET | 2 | OF | 2 |
| D | DRAWING NUMBER: 630-2WK | | 2250-2T | 1 | | ISSUE |

630-2WK2250-2T1

COO COMPO ACCEMBLY

OW BEFEBENOE NO

PART NUMBER: