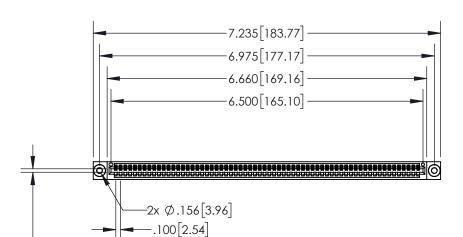
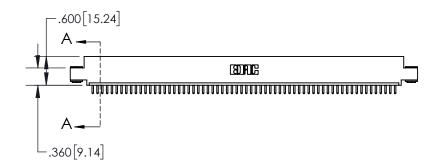
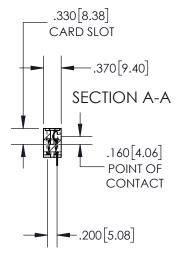
Contact Dimensions: 520-P.C. Tail .030x.018(0.76x0.46) - Tail LG=.175(4.45) .100 (2.54) Contact Spacing x .200 (5.08) Row Spacing







1



845/895 SERIES HIGH TEMP CARD EDGE CONNECTOR PART NUMBER: 895-064-520-403

YOUR CONNECTION TO QUALITY & SERVICE

1:2 SHEET 1 OF 2 845-ENG-MASTER

DRAWN: R.STA.MONICA

845-ENG-MASTER

DATE:MAY.16/2017

•	INSULATOR MATERIAL: THERMOPLASTIC, UL 94V-0
•	CONTACT MATERIAL: COPPER TIN ALLOY

CARD SLOT ACCEPTS -.054" [1.37] TO .070"[1.78]

THICK PCB

CONTACT PLATING: GOLD ON THE MATING AREA, TIN PLATING ON THE CONTACT TAILS, NICKEL UNDERPLATE







- INSULATOR MATERIAL: THERMOPLASTIC POLYESTER, UL 94V-0 DAP MATERIAL AVAILABLE UPON REQUEST
- CONTACT MATERIAL; COPPER ALLOY

CONTACT PLATING: GOLD ON THE MATING AREA, TIN PLATING ON THE CONTACT TAILS, NICKEL UNDERPLATE

845/895 SERIES HIGH TEMP CARD EDGE CONNECTOR CONTACT CODE 555,556,558,559,560 DIMENSIONS

YOUR CONNECTION TO QUALITY & SERVICE

	ACAD REFERENCE NO	. 845-ENG-MASTER
	DRAWN: R.STA.MONICA	DATE:MAY.16/2017
	CHECKED:	DATE:
	SCALE: 1:1	SHEET 2 OF 2
D	DRAWING NUMBER	ISSUE

845-ENG-MASTER