



# SPECIFICATION FOR APPROVAL

CUSTOMER	
NOMINAL FREQUENCY	16.000000 MHz
PRODUCT TYPE	TYPE F9 5.0x3.2 GLASS SEALED CRYSTAL
SPEC. NO. ( P/N )	F91600045Q
CUSTOMER P/N	
ISSUE DATE	August 15, 2018
VERSION	В

APPROVED	PREPARED	QA
Brenda	Y, T, wu	Dong Yang

# **Diodes Incorporated**

No.2, Ziqiang 5th Rd., Zhongli Industrial Park, Zhongli Dist., Taoyuan City 32063, Taiwan (R.O.C.)

TEL: 886-3-451-8888 FAX: 886-3-461-3865 https://www.diodes.com

- \*RoHS Exemption
- \*HF-Halogen Free
- \*REACH Compliant
- \*AEC-Q200 Compliant

F91600045Q

#### VER. B 15-Aug-18

# **VERSION HISTORY**

Verision No.	Verision Date	Description	Notes
Α	Jan.11,2017	Initial Release	
В	Aug.15,2018	Updated logo	



# F91600045Q

VER. B 15-Aug-18

# **ELECTRICAL SPECIFICATIONS**

Item	Symbol	Specifications	Units	Notes
Nominal Frequency	Fn	16.000000	MHz	
Mode of Oscillation	МО	AT Cut-Fundamental		
Calibration Load Capacitance	CL	12	pF	
Calibration Tolerance	FL	±30	ppm	at 25°C±3°C
Operating Temperature Range	TR	-40 to +125	°C	
Frequency Stability (Frequency Deviation over the Operating Temperature Range)	F/T	±120	ppm	Reference to the Frequency at 25°C
Operating Drive Level		100	μW	
Maximum Drive Level		150	μW	
Equivalent Series Resistance	ESR	100	Ω	Max
Shunt Capacitance	C0	5	pF	Max.
Aging at 25°C		±5	ppm	Max, 1st year
Storage Temperature		-55 to +125	°C	
Insulation Resistance		500	МΩ	Min



## F91600045Q

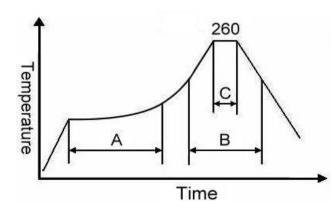
VER. B 15-Aug-18

#### **AEC-Q200 RELIABILITY TEST SPECIFICATIONS:**

- 1. Initial
- 1.1 Physical Dimensions: JESD22, Method JB1-100
- 1.2 External Visual: MIL-STD-883, Method 2009
- 1.3 Freq. Vs. Temperature: Per Specification/Datasheet
- 2. Mechanical
- 2.1 Mechanical Shock: MIL-STD-202 Method 213
- 2.2 Vibration: MIL-STD-202 Method 204
- 2.3 Solderability: J-STD-002
- 2.4 Board Flex: AEC Q200-005
- 2.5 Terminal Strength (SMD): AEC Q200-006
- 3.Environmental
- 3.1 Temp Cycle: JESD22, Method JA-104
- 3.2 Resistance to Solder Heat: MIL-STD-202 Method 210
- 3.3 High Temperature Operating Life: MIL-STD-202, Method 108
- 3.4 High Temp. Exposure: MIL-STD-202, Method 108
- 3.5 High Temp. & High Humidity: MIL-STD-202, Method 103
- 3.6 Thermal Shock: MIL-STD-202, Method 107

#### SUGGESTED IR REFLOW PROFILE

\*As per IPC-JEDEC J-STD-020D



м	~	٠	0	٠	
13	v	ι	Ç	٠	

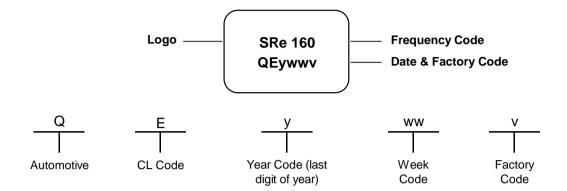
	Stage	Temperature	Time
Α	Preheat	150~200°C	60~120 Sec
В	Primary Heat	217°C	60~150 Sec
С	Peak	260°C	10 Sec



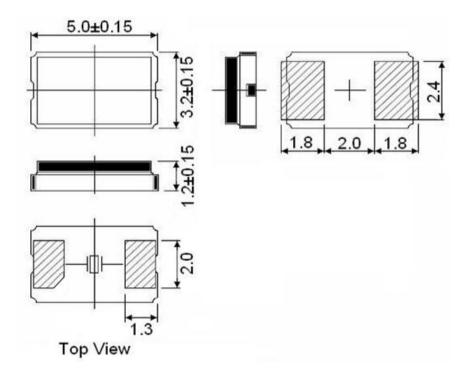
## F91600045Q

VER. B 15-Aug-18

#### **MARKING**



# MECHANICAL DRAWINGS (Scale: None. Dimensions are in mm.)



Note:

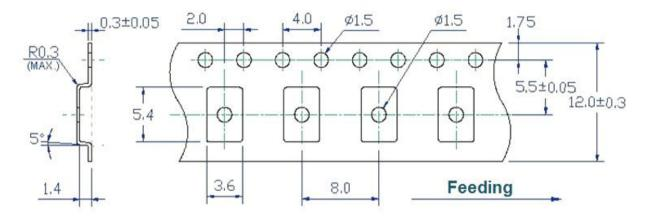
Pin shape is only for reference, and the Pin with chamfer or without chamfer is based on the real product.

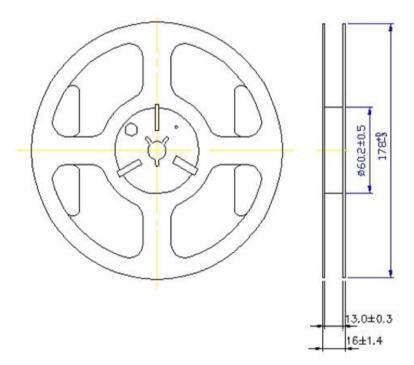


# F91600045Q

VER. B 15-Aug-18

# Tape & Reel





- 1. 230mm minimum leafer which consist of carrier and/or tape followed by a minimum of 160mm of empty carrier tape sealed with cover tape.
- 2. 160mm minimum trailer of empty carrier tape sealed with cover tape.

# **TYPE F9 5.0x3.2 GLASS SEALED CRYSTAL** F91600045Q VER. B 15-Aug-18 **PACKING** Start Begin End 1000pcs-Product Tape Inner Packing Carton Blue Qualified Label Storeroom Label Storeroom Label Storeroom Label Deliver Packing Carton (L29\*W24\*H30) Green Qualified Label

