



# SPECIFICATION FOR APPROVAL

CUSTOMER	
NOMINAL FREQUENCY	12.000000 MHz
PRODUCT TYPE	TYPE FL 3.2x2.5 SEAM SEALED CRYSTAL
SPEC. NO. ( P/N )	FL1200063
CUSTOMER P/N	
ISSUE DATE	December 8, 2017
VERSION	G

APPROVED	PREPARED	QA
Brenda	Kelly	Dong Jang

### **Diodes Incorporated**

No.2, Ziqiang 5th Rd., Zhongli Industrial Park, Zhongli Dist., Taoyuan City 32063, Taiwan (R.O.C.)

TEL: 886-3-451-8888 FAX: 886-3-461-3865 https://www.diodes.com

- \*Pb-free
- \*RoHS Compliant
- \*HF-Halogen Free
- \*REACH Compliant

E0-R-4-014 Rev. F

FL1200063

VER. G 8-Dec-17

## **VERSION HISTORY**

Version No.	Version Date	Description	Notes
А	Aug.11,2008	Initial Release	
В	Jan.13,2009	Revise Format	
С	Apr.10,2009	Update format	
D	Nov.23,2009	Change Drawings	
E	Jul.13,2010	Change Logo	
F	Apr.28,2011	Updated Suggested IR Reflow Profile & Format	
G	Dec.8,2017	Updated logo	

## FL1200063

VER. G 8-Dec-17

#### **ELECTRICAL SPECIFICATIONS**

Item	Symbol	Specifications	Units	Notes
Nominal Frequency	Fn	12.000000	MHz	
Mode of Oscillation	MO	AT Cut-Fundamental		
Calibration Load Capacitance	CL	10	pF	
Calibration Tolerance	FL	±30	ppm	at 25℃±3℃
Operating Temperature Range	TR	-20 to +70	℃	
Frequency Stability (Frequency Deviation over the Operating Temperature Range)	F/T	±30	ppm	Reference to the Frequency at 25℃
Operating Drive Level		10	μW	
Equivalent Series Resistance	ESR	100	Ω	Max
Shunt Capacitance	C0	5	pF	Max
Aging at 25℃		±3	ppm	Max, 1st year
Storage Temperature		-55 to +125	C	
Insulation Resistance		500	ΜΩ	Min
W. This product departs include homeful substance that estimulated by CONV. CC 00250 Lovel 4 and C. ATZ 004 Lovel 4 standard Dall'S Compliant (Db. Free)				

※ This product doesn't include harmful substance that stipulated by SONY SS-00259 Level 1 and S-AT2-001 Level 1 standard. RoHS Compliant (Pb - Free).



#### FL1200063

VER. G 8-Dec-17

#### **RELIABILITY SPECIFICATIONS**

#### **MECHANICAL AND ENVIRONMENTAL RATINGS:**

a) FINE LEAK TEST: JESD22-A109 (Condition 1A)

b) GROSS LEAK TEST: JESD22-A109 (Condition C)

c) MOISTURE RESISTANCE: JESD22-A113

d) SHOCK: JESD22-B104 (Condition B)

e) SOLDERABILITY: (RoHS version): J-STD-002

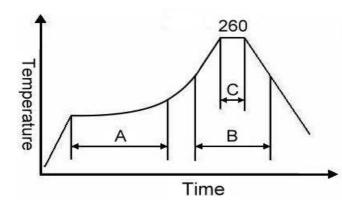
f) VIBRATION: JESD22-B103

g) SOLVENT RESISTANCE: JESD22-B107

h) RESISTANCE TO SOLDERING HEAT (RoHS version): J-STD-020D Table 5.2 Pb free devices (3 cycles max)

#### SUGGESTED IR REFLOW PROFILE

\*As per IPC-JEDEC J-STD-020D



1	V	0	t	e	•
	CO.	-		-	•

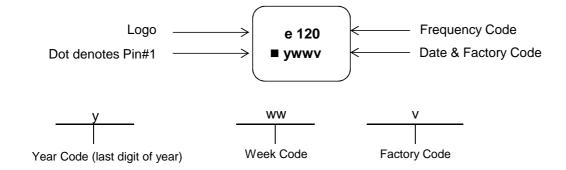
	Stage	Temperature	Time
Α	Preheat	150~200°C	60~120 Sec
В	Primary Heat	217°C	60~150 Sec
C	Peak	260°C	10 Sec

INCORPORAT

### FL1200063

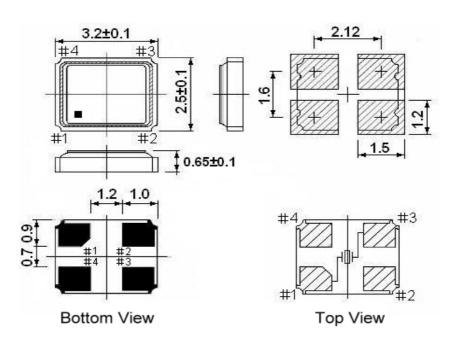
VER. G 8-Dec-17

#### **MARKING**



#### MECHANICAL DRAWINGS (Scale: None. Dimensions are in mm.)

#### **Recommended Land Pattern**



\*\* Recommended - Pin 1 & 3 : CRYSTAL Pin 2 & 4 : GND

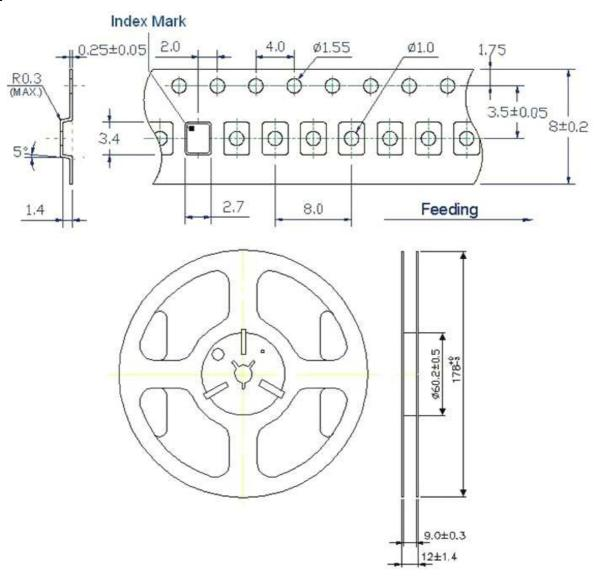
#### Notes:

- Package drawings are for reference only, and the appearances of objects may vary.
  Actual packages are based on the real product.
- 2. The marking dot denotes Pin#1.
- 3. The position and shape of the chamfer pin may vary and are based on the real product.

### FL1200063

VER. G 8-Dec-17

### Tape & Reel



- 1. 230mm minimum leafer which consist of carrier and/or tape followed by a minimum of 160mm of empty carrier tape sealed with cover tape.
- 2. 160mm minimum trailer of empty carrier tape sealed with cover tape.

