SPECIFICATION

Micronel Radial Blower U85MX-024KX-5







GENERAL INFORMATION

Item

Radial blower	
U85MX-024KX-5 U85MX-024KX-51 with inlet port (option) U85MX-024KX-52 with outlet port (option)	
U85MX-024KX-53 with inlet and outlet port (option)	
Micronel AG	
N/A	
N/A	
Standard product	
	U85MX-024KX-5 U85MX-024KX-51 with inlet port (option) U85MX-024KX-52 with outlet port (option) U85MX-024KX-53 with inlet and outlet port (option) Micronel AG N/A N/A

APPLICATIONS

The versatile, high-power Micronel blower type U85MX-024KX-5 can be widely used for industrial or medical applications, where highest vacuum or pressure performance is needed, i.e. for cough therapy, dental suction, vacuum handling and many more.











FEATURES

- Pressure: 123 hPa, flow rate: 860 l/min
- 21 V_{DC} brushless motor with Hall sensors
- Highly efficient, quiet operation
- 40% oxygen resistant airway
- Mounting flange with holes
- Molex connector

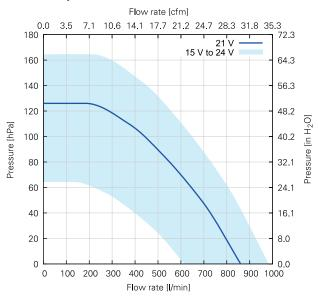
GENERAL CONDITIONS

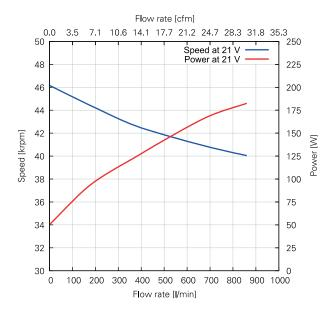
Unless otherwise stated all data are measured at nominal voltage and are valid at 20 °C ambient temperature and 1.2 kg/m³ standard air density. Values listed are nominal and can vary depending on the installation conditions and due to component tolerances. Test setup according to ISO 5801 with standardized inlet and outlet chambers. Tolerances based on specified speed data according to ISO 13348, grade 4: pressure +/-10 %, power +16 %. Tolerances based on constant voltage: speed +/-10 %, pressure +/-21 %, power +33 %. For continuous blower operation please refer to specified maximum ratings. Performance data outside normal operating range plotted for information only.



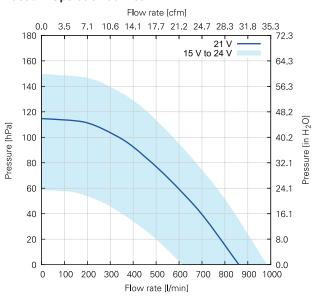
PERFORMANCE

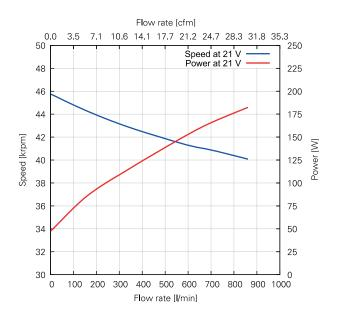
Pressure Operation at Outlet





Vacuum Operation at Inlet





Shut-Off in Pressure Operation (Zero Flow Rate)	Unit	Value
Static pressure	[hPa]	123
Power consumption	[W]	51
Speed	[rpm]	46 160
Shut-Off in Vacuum Operation (Zero Flow Rate)		
Static pressure	[hPa]	114
Power consumption	[W]	48
Speed	[rpm]	45760
Free-Air (Zero Static Pressure)		
Flow rate	[l/min]	860
Power consumption	[W]	183
Speed	[rpm]	40 040



TECHNICAL DATA		
Electrical	Unit	Value
Nominal voltage	[V _{DC}]	21
Voltage range	[V _{DC}]	15 to 24
Maximum Ratings for Continuous Operation		
Minimum flow rate	[l/min]	80
Maximum speed	[rpm]	45 000
Maximum acceleration	[rpm/ms]	100
Maximum power consumption	[W]	160
Maximum housing surface temperature	[°C]	65
Maximum NTC temperature	[°C]	N/A
Environmental		
Ambient temperature (operating)	[°C]	-20 to 45
Ambient temperature (storage)	[°C]	-20 to 65
Relative humidity (noncondensing)	[%RH]	10 to 85
Ingress protection (EN60529)		IP40
Maximum oxygen concentration ⁽¹⁾	[%]	Up to 40
Motor		
Туре		Brushless direct current motor with Hall sensors
Winding insulation class		F, 155 °C
Phase to phase resistance	[Ω]	0.14
Phase to phase inductance	[mH]	0.14
Speed constant	[rpm/V]	2222
Torque constant	[mNm/A]	4.30
Number of pole pairs		1
Hall sensor type		Melexis US3881 L UA 2.2 to 18 V _{DC}
NTC type		N/A
Lifetime		
L10 at 25 °C ambient temperature ⁽²⁾	[h]	20 000
Acoustics		
Sound pressure level	[dB(A)]	N/A
Leak Tightness		
Maximum leak flow rate	[l/min]	N/A
Mechanical		
Blower weight	[g]	340
Rotor weight	[g]	29.9
Rotor moment of inertia	[g · cm²]	N/A

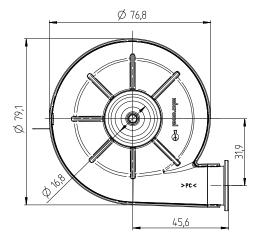
⁽¹⁾ Micronel blowers are designed for various levels of oxygen compatibility. Further information available on request.

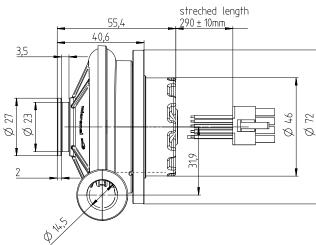


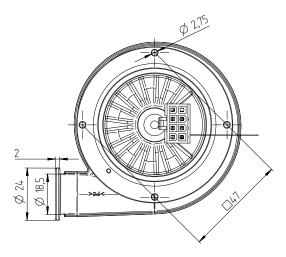
⁽²⁾ Accelerated aging test at 45 °C ambient temperature, continuous operation, flow control with 4.5 mm diameter orifice plate at outlet, normal cleanliness according to ISO 281. Temperature dependency of lifetime according to IPC-9591: factor 1.5 per 10 °C.

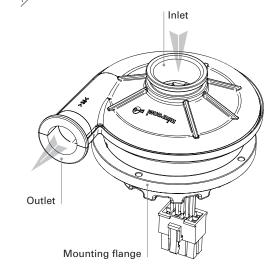
DRAWINGS

Dimensions in mm









Orientations

Direction of rotation	♦ Counter-clockwise (view on inlet)	
Mounting position	Any direction	

MATERIALS

Components	Material	
Fan housing	Polycarbonate (PC)	
	Flammability: Glow wire flammability index 850 °C /	
	1 mm (IEC 60695-2-12)	
	Biocompatibility: USP Class VI / ISO 10993	
Impeller	Polyamide (PA6)	
Hub	Stainless steel	
Motor housing	Zinc die cast	
	Aluminum, anodized, natural color	
Label	Plastic	
Connector	Molex Mini-Fit 39-01-2080	
	Flammability: UL 94V-2	
Crimp terminal	Molex Mini-Fit 39-00-0038	
Lead wire	Silicone insulated cable	
	UL 758 Style 3132	



IDENTIFICATION

Label

Design

Micronel AG
CH-8317 Tagelswangen
SWISS-MFD

Article number Nominal voltage

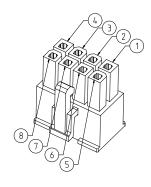
• **U85MX-024KX-5 C 6** • 21VDC 2006 505589 001 • -

Identification number:

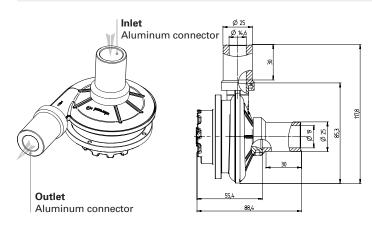
- Year, calendar week (YYWW)
- Fabrication number (6 digits)
- Serial number (3 digits)

BLOWER PINOUT

Pin	Color	Description	AWG
1	Blue	Hall sensor 1	24
2	Black	Hall sensor 2	24
3	Yellow	V_{Hall}	24
4	Orange	Motor winding W	18
5	Grey	Hall sensor 3	24
6	Green	GND	24
7	Brown	Motor winding U	18
8	Red	Motor winding V	18



OPTIONS FOR INLET AND OUTLET CONNECTIONS*



Article no. with options	Inlet	Outlet
U85MX-024KX-5		
U85MX-024KX-51		
U85MX-024KX-52		
U85MX-024KX-53		

* The drawings show inlet and outlet connectors. Both options are independet of each other.

No application of forces on connectors allowed!

NOTICE



Handle in power-off conditions only! Read operating manual!



Please see separate accessories list or contact Micronel Sales for a full list of options and accessories.

All data are subject to change without advanced notice. © 2021 by Micronel AG. All rights reserved.

