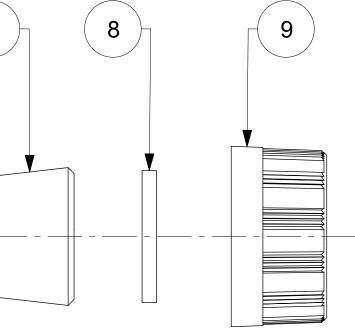
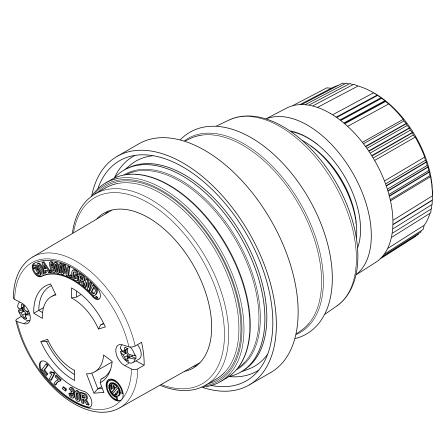
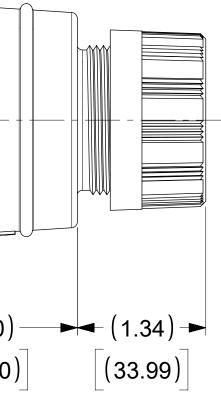
12	11	10 9	8 7	6	5	4	3	2	1
							RDER NO. 0147-0311	WOODHEAD NO. 29W77MB-P	COLOR YELLOW
						13	0147-0311	29W77WB-P	YELLOW
	2	4	6	7	8	9			
						1			
		3	5				COL SOUL AND		
		0	0						
			A				and the second se	<i>Y</i> /	
			Ø (2.75)						
			[(69.85)]						
		FACE VIEW	(1.11) ── ─	→ (2.00) - (2.00)	▶ (1.34) ►				
			(28.22)	(50.80)	(33.99)				
ITEM NO. DESCRIPTIO	NS	MATERIAL	QTY.						

В	ITEM NO.	DESCRIF	PTIONS			MATERIA		QTY.		
	1	BLADE				BRASS, I	4			
	2	RETAININ	NG S	SCREWS		STAINLE	2			
	3	CLAMP A	ND	TERMINAL SCR	EW ASSY	BRASS, 2	4			
	4	INSERT				NYLON	1			
A	5	TERMINA	AL C	OVER		POLYCA	1			
	6	HOUSING	3			SILICON	EAD	1		
	7	GROMME	ΞT			RUBBER		4		
	8	FRICTION	N RI	NG		NYLON	1			
	9	COMPRE	SSI	ON NUT		NYLON	1			
	DOCUMENT	STATUS	P1	RELEASE DATE	2019/04/26	6 03:38:0	0]		
	FORMAT: Eng-lega-master-Ib-prod-C 12 REVISION: D DATE: 2018/01/18			11	1(9	9	8		







SVMB	MBOLS THIS DRAWING CONTAINS INFORMATION THAT IS PROPRIETARY TO MOLEX ELECTRONIC TECHNOLOGIES, LLC AND SHOULD NOT BE USED WITHOUT WRITTEN PERMISSION															
	010	DIMENSION UNITS SCALE			CURREN	T REV DES	C: RELEASED)								
=	0	INCH[MM	I] N	ITS						r	no	le	X			
F =	0	0 GENERAL TOLERANCES (UNLESS SPECIFIED)														_
F =	0		MM	INCH	EC NO:	614387			WATERTITE CONNECTOR MOTOR BASE							
<u> </u>	0	4 PLACES	±	±	DRWN:	DSOPPI	N	2019/01/02	3P4W L17-30							
		3 PLACES	±	±	CHK'D:	DNGUYEN62 2019/04/17										
₩ =	0	2 PLACES	±	±	APPR: HKNEELAND 2019/04/26				PRODUCT CUSTOMER DRAWING							
V =	0	1 PLACE	±	±	INITIAL	REVISIO	N:		DOCUMENT NUMBER DOC		DOC TYPE	DOC PART	REVISIO	N /		
=	0	0 PLACES	±	±	DRWN:	DSOPPI	N	2019/01/02	1301470		70244			000	^	
		ANGULA	R TOL	±°	APPR:	HKNEEL	AND	2019/04/26	130147		0311		PSD	000	A	
= 🔳	0	0 DRAFT WHERE APPLICABLE		THIRD ANGL	E PROJECTION	DRAWING	SERIES	MATE	ERIAL NUMBER	CUSTOMER			SHEET	NUMBER		
	0	MUST REMAIN WITHIN DIMENSIONS				+	C-SIZE	130147		SEE TABLE GENERAL MARKET		1 OF 1				
	5		•	4		<u>````</u>		2	•			4	-			

B