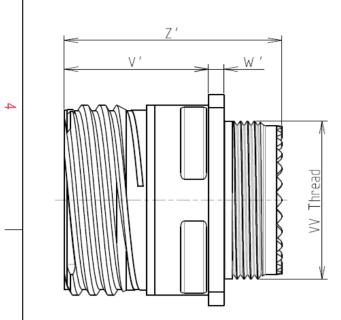

т	۵	п	m	0







LAYOUT SHOWN AS

Keying Shown as example

CHARACTERISTICS

ယ

 \sim

-Mass

BASIC SERIES:

SHELL SIZE : 09

Н

SHELL TYPE : Square Flange Receptacle

CONTACT TYPE : Standard Crimp Contact

PLATING : J = Olive drab Cadmium

-Standard : Based on MIL-DTL-38999 Series III

-Shell Material	: Composite			
-Shell Plating	: Olive drab Cadmium			
-Insulator	: Thermoplastic			
-Contacts	: Copper Alloy			
-Seals & Grommet	: Silicon Elastomer			
-Contact Plating	: Gold over copper Alloy 0.8µm minimum			
-Durability	: 500 Mating cycles			
-Delivered with Souriau contacts and Accessories				
-Temperature Range	: -65°C to +175°C			
-Salt Spray	: 2000 hours			

: 7.8 g ± 10%

8D 0

G

09

J

35

Ρ

F

D

Dim	Nominal
Р	3.25±0.2
PP	5.49±0.2
R1	18.26
R2	15.09
S	23.8±0.3
V'	19.5+1.4/-0
W'	2.1/3.65
Ζ'	32 Max
VV THREAD	M12x1-6g


ORIENTATION : D

CONTACT TYPE : PIN(500 Matings)

Е

CONTACT LAYOUT : 09-35

SOURIAU shall not be liable for a due to a use of the Products the Specifications issued by either (professional recommend



	Φ		A		
					4
					3
AS EXA	AMPLE				0
s whic er of t	non-conformit ch does not co he Parties or b n, technical n	mply with by a third par	ty		
untry FR	Jurisdiction & Control List Not Listed				2
) 9 J3	35PD				
	1			MOD N°	
site	customer drawing e Receptacle 8D series				
ar	NPRDS / PROJECT 859				
I.COM This document is the property of SOURIAU it must not be reproduced or communicated without permission					1
	DRG N°	I		SHEET	
112;	5PD-C B		A	1/2	J

	工	۵	гт —	m	D	0	
		Contact Layout				P	anel Cutou
4		$ \begin{array}{c} $			Ā	SQUARE FLANGE RECEPTACLE (TYPE 0) REAR MOUNTING	
	Cont positi ID 1 2 3 3 4 4 5 6 (Applicable	+ 0.45 (1.14) + 0.78 (1.98) + 0.78 (1.98) - 0.45 (1.14) + 0.00 (0.00) - 0.90 (2.29) - 0.78 (1.98) - 0.45 (1.14) - 0.45 (1.14) + 0.78 (1.98) + 0.00 (0.00) + 0.00 (0.00)			₩ 2	ØA	2 <u>7 -</u>
	Shell Arrangement Numb size no. conta 9 -35 6	acts contacts rating location]			Dim	
ယ						ØA ØAA R1 ØT	
						SOURIAU shall not be lia due to a use of the Pr the Specifications issued b (professional reco	roducts wh by either of ommendati
N						PN: 8	FR
					A 03-10-20	T IN. O	D0031
					ISS DATE Designed By:		
					TITLE	Cor	nposite
<u> </u>					SCALE NA		eral linear erances: ±
					SOURIA	U WWW.SOUF	RIAU.C
					FORMAT A3		JRIAU 0009J3
	Н	G	F	E	D	С	

