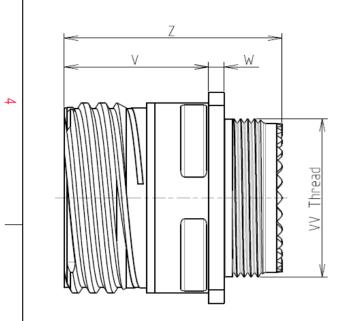
 	Q	гт – 1	l m		0
	-			_	







LAYOUT SHOWN AS

Keying Shown as example

CHARACTERISTICS

ယ

 \sim

-Mass

BASIC SERIES:

SHELL SIZE : 25

SHELL TYPE : Square Flange Receptacle

PLATING : Z = Black Zinc Nickel

Н

CONTACT TYPE : Standard Crimp Contact

-Standard : Based on MIL-DTL-38999 Series III

-Shell Material	: Aluminium				
-Shell Plating	: Black Zinc Nickel				
-Insulator	: Thermoplastic				
-Contacts	: Copper Alloy				
-Seals & Grommet	: Silicon Elastomer				
-Contact Plating	: Gold over copper Alloy $0.8 \mu m$ minimum				
-Durability	: 500 Mating cycles				
-Delivered without Souriau contacts					
-Temperature Range	-65℃ to +175℃				
-Salt Spray	: 500 hours				

: 67.89 g ± 10%

8D 0

G

25

Ζ

04

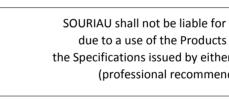
S

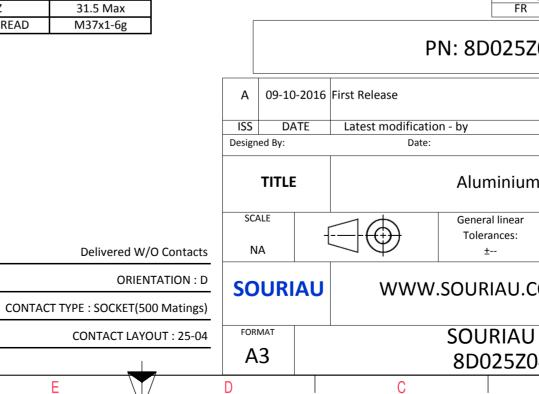
F

D L

Connector dimension			
Dim	Nominal		
Р	3.91±0.2		
PP	6.15±0.2		
R1	38.1		
R2	34.93		
S	46±0.3		
V	20.07+0/-1.25		
W	2.1/3.2		
Z	31.5 Max		
VV THREAD	M37x1-6g		

Е





	Φ			A		
		An and a second se				4
OWN AS EXA	AMPLE					3
ble for any non-conformity or damage oducts which does not comply with y either of the Parties or by a third party mmendation, technical notice.) Country Jurisdiction & Control List FR Not Listed						2
		CUST			MOD N°	·
customer drawing minium Receptacle 8D series						
al linear ances: ±	NPRDS / PROJECT 859 This document is the property of					1
SOURIAU it must not be reproduced or communicated without permission						
	DRG N° ISDL-C				SHEET 1/2	
	В			A		-

ſ		G	н г	m		0
		Contact Layout				Panel Cutout
4					Ā	SQUARE FLANGE RECEPTACLE (TYPE 0) REAR MOUNTING
	B +.203 (5.16) C +.324 (8.23) D +.424 (10.77) E +.424 (10.77) F +.531 (13.49) G +.531 (13.49) H +.493 (12.52)	Contacts (Inset arrangement 25-4) n Location Y-axis (mm) Contact position ID X-axis (mm) Y-axis (mm) +531 (13.49) f +412 (10.46) +000 (0.00) +495 (12.57) g +377 (9.58) -1132 (3.35) +425 (10.80) h +311 (7.90) -251 (6.38) >326 (8.28) k +212 (5.38) -344 (8.74) >206 (5.21) m +086 (2.18) -397 (10.08) -099 (1.75) p -212 (5.38) -344 (8.74) -205 (5.21) m -086 (2.18) -397 (10.08) -099 (1.75) p -212 (5.38) -344 (8.74) -205 (5.21) m -387 (10.08) -334 (8.74) -099 (1.75) p -212 (5.38) -344 (8.74) -205 (6.21) q -311 (7.90) -251 (6.38) -326 (8.28) r -377 (9.58) -132 (3.35) -425 (10.80) s -412 (10.46) +000 (0.00) -435 (10.80) s -412 (10.45) +000 (0.00)			2 -	
ω	M +.069 (1.75) N 069 (1.75) P 203 (5.16) R 324 (8.23) S 424 (10.77) T 493 (12.52) U 531 (13.49) V 531 (13.49) W 493 (12.52)	-531 (13.49) u -311 (7.90) +251 (6.38) -531 (13.49) v -212 (5.38) +344 (8.74) -495 (12.57) w -086 (2.18) +397 (10.08) -425 (10.80) x +009 (1.75) +263 (6.68) -326 (8.28) y +172 (4.37) +149 (3.78) -205 (5.21) z +258 (6.55) +000 (0.00) -069 (1.75) AA +172 (4.37) -149 (3.78) +069 (1.75) BB +069 (1.75) -263 (6.68) +205 (5.21) CC -069 (1.75) -263 (6.68) Contacts (insert arrangement 25-4) - -				Dim ØA ØAA R1 ØT
	position ID X-axis (mm) X -424 (10.77) Y -324 (8.23) Z -203 (5.16) a -069 (1.75) b +086 (2.18) c +212 (5.38) d +311 (7.90)	Y-axis (mm) Contact position ID X-axis (mm) Y-axis (mm) 425 (10.80) DD -172 (4.37) -149 (3.78) +425 (12.57) FF -172 (4.37) +149 (3.78) +531 (13.49) GG -069 (1.75) +223 (6.68) +397 (10.08) HH +000 (0.00) +132 (3.36) +344 (8.74) JJ +086 (2.18) +000 (0.00) +251 (5.38) KK +000 (0.00) -132 (3.35) +132 (3.35) LL -086 (2.18) +000 (0.00)				SOURIAU shall not be liable for any
	size no. cont 25 -4 8	ber of Size Service Contact Supersedes facts contacts rating location y, z, AA, DD, 8 16 I <u>EE, FF, LL, JJ</u> MS20057-4 8 20 All others	-			due to a use of the Products whi the Specifications issued by either of (professional recommendation)
N						
					A 09-10-20	PN: 8D025Z
					ISS DATE Designed By:	Latest modification - by Date:
					TITLE	Aluminium
_					SCALE NA	General linear Tolerances: ±
					SOURIA	U WWW.SOURIAU.Co
				_	FORMAT A3	SOURIAU 8D025Z04
	Н	G	F	E	D	C

