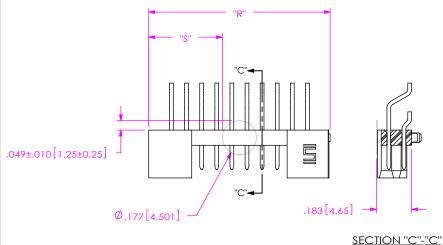


REVISION Y 2° MAX SWAY (ANY DIRECTION) -PIN A .0394[1.00] REF -PIN B 126[3.20] .07874±.0050 2.000±0.13 .050 [1.27] (SEE NOTE 8) .096[2.43] REF FIG 2 -RA: RIGHT ANGLE SECTION "B"-"B" (SAME AS FIG 1, UNLESS OTHERWISE STATED) [AVAILABLE IN POSITIONS -05 THRU -48]

"R" = USE MEASURED DIMENSION "S" = $(("R" - .177[4.50])/2) \pm .020[.51]$



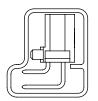
FIG₃

-K: POLYAMIDE FILM PAD (10 POSITION MIN)

(SAME AS FIG 1, UNLESS OTHERWISE STATED)

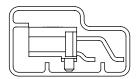
FOR 15 THRU 30 POSITIONS, -K OPTION NOT NEEDED DUE TO LOCATION OF PLASTIC SHROUD

PACKAGING VIEW -RA OPTION



TUBE: PT-1-24-01-45 PLUG: TP-03

PACKAGING VIEW -DH OPTION



TUBE: PT-1-24-05-17 PLUG: TP-07

NOTE: ALL POSITIONS ARE TO BE TUBED. PROPRIETARY NOTE

THIS DOCUMENT CONTAINS CONFIDENTIAL AND PROPRIETARY INFORMATION AND ALL DESIGN. MANUFACTURING, REPRODUCTION, USE, PATENT RIGHTS
AND SALES RIGHTS ARE EXPRESSLY RESERVED BY SAMTEC, INC. THIS DOCUMENT SHALL NOT BE DISCLOSED, IN WHOLE OR PART, TO ANY UNAUTHORIZED PERSON OR ENTITY NOR REPRODUCED, TRANSFERRED OR INCORPORATED IN ANY OTHER PROJECT IN ANY MANNER WITHOUT THE EXPRESS

DO NOT SCALE DRAWING

SHEET SCALE: 2:1



520 PARK EAST BLVD, NEW ALBANY, IN 47150 PHONE: 812-944-6733 FAX: 812-948-5047 e-Mail: info@SAMTEC.com code: 55322 code: 55322

2mm HORIZONTAL MOUNT TERMINAL STRIP ASSEMBLY

DWG. NO.

TSH-1XX-XX-XX-XX

9/8/99 BY: KEVIN B

SHEET 3 OF 3

NOTE: