SPECIFICATION

Micronel Radial Blower U100UL-024KA-4







GENERAL INFORMATION

Item

Product type	Radial blower with integrated electronic motor driver
	·
Article no.	U100UL-024KA-4
Manufacturer	Micronel AG
Customer	N/A
Project no.	N/A
Modification	Standard product

APPLICATIONS

The versatile, high-power Micronel blower type U100UL-024KA-4 can be used for industrial applications, where highest vacuum or pressure performance is needed, i.e. for pick and place applications, particles and liquids suction and many more.













FEATURES

- Pressure: 114 hPa, flow rate: 865 l/min
- 24 V_{DC} brushless DC-motor
- Solid aluminum housing
- For harsh industrial environments
- Ingress protection (EN60529) IP67
- · Speed control and tacho frequency output
- G3/4 inch thread at inlet and outlet

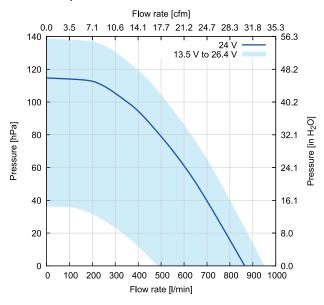
GENERAL CONDITIONS

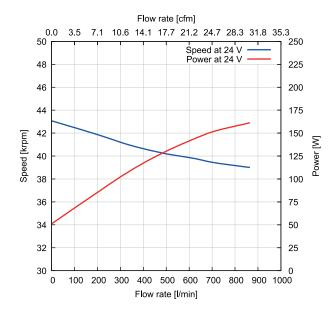
Unless otherwise stated all data are measured at nominal voltage and are valid at 20 °C ambient temperature and 1.2 kg/m³ standard air density. Values listed are nominal and can vary depending on the installation conditions and due to component tolerances. Test setup according to ISO 5801 with standardized inlet and outlet chambers. Tolerances based on specified speed data according to ISO 13348, grade 4: pressure +/-10 %, power +16 %. Tolerances based on constant voltage: speed +/-10 %, pressure +/-21 %, power +33 %. For continuous blower operation please refer to specified maximum ratings. Performance data outside normal operating range plotted for information only.



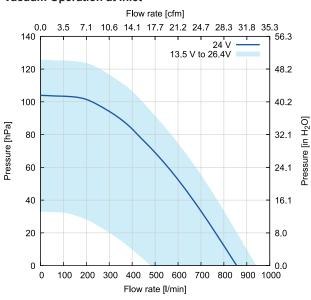
PERFORMANCE

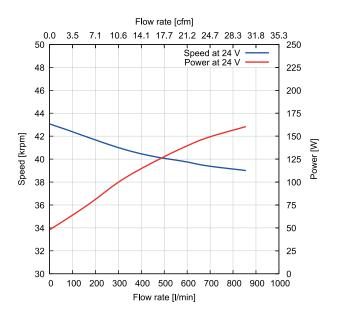
Pressure Operation at Outlet





Vacuum Operation at Inlet





Shut-Off in Pressure Operation (Zero Flow Rate)	Unit	Value
Static pressure	[hPa]	114
Power consumption	[W]	51
Speed	[rpm]	43 000
Shut-Off in Vacuum Operation (Zero Flow Rate)		
Static pressure	[hPa]	104
Power consumption	[W]	48
Speed	[rpm]	43 000
Free-Air (Zero Static Pressure)		
Flow rate	[l/min]	865
Power consumption	[W]	161
Speed	[rpm]	39000



TECHNICAL DATA		
Electrical	Unit	Value
Nominal voltage	[V _{pc}]	24
Voltage range	[V _{DC}]	13.5 to 26.4
Minimum power supply current ⁽¹⁾	[A]	10
Maximum start-up time	[s]	3.0
Maximum ripple voltage	[%]	5
Maximum Ratings for Continuous Operation		
Minimum flow rate	[l/min]	161
Maximum speed	[rpm]	43 000
Maximum acceleration	[rpm/ms]	N/A
Maximum power consumption	[W]	161
Maximum housing surface temperature	[°C]	N/A
Maximum NTC temperature	[°C]	85
Environmental		
Ambient temperature (operating)	[°C]	-20 to 45
Ambient temperature (storage)	[°C]	-20 to 65
Relative humidity (noncondensing)	[%RH]	10 to 85
Ingress protection (EN60529)		IP67
Maximum oxygen concentration ⁽²⁾	[%]	N/A
Motor		
Туре		Brushless direct current motor
Winding insulation class		H, 180 °C
NTC type		TDK NTCG164KF104F -40 to 125 °C, 100 k Ω , B _{25/100} = 4508 K
Lifetime		
L10 at 25 °C ambient temperature ⁽³⁾	[h]	20 000
Acoustics		
Sound pressure level	[dB(A)]	55
Leak Tightness		
Maximum leak flow rate	[l/min]	N/A
Mechanical		
Blower weight	[g]	875

⁽¹⁾ Recommended minimum continuous power supply current for proper start-up behavior at nominal voltage. This is an indicative value. Power supply dimensioning, wiring, safety, setup and validation is the customer's responsibility.

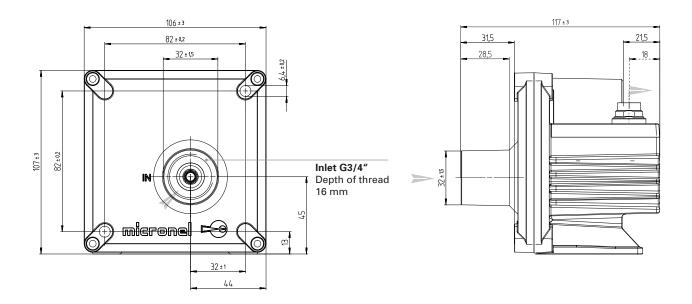


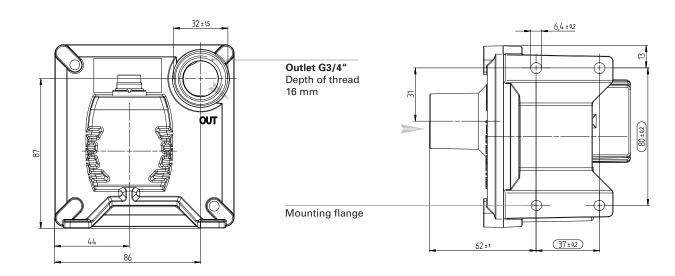
 $^{^{(2)}}$ Micronel blowers are designed for various levels of oxygen compatibility. Further information available on request.

⁽³⁾ Accelerated aging test at 45 °C ambient temperature, continuous operation, flow control with 4.5 mm diameter orifice plate at outlet, normal cleanliness according to ISO 281. Temperature dependency of lifetime according to IPC-9591: factor 1.5 per 10 °C.

DRAWINGS

Dimensions in mm





Orientations

Direction of rotation	★ Counter-clockwise (view on inlet)
Mounting position	Any direction



MATERIALS

Components	Material
Fan housing	Aluminum, anodized, natural color
Impeller	Polyamide (PA6)
Hub	N/A
Motor housing	Aluminum, natural color
Label	Polyester,
	Flammability: UL 969
Connector	Body: Nickel platet brass
	Pin contacts: Brass, gold plated
	Protection class: IP67
Crimp terminal	N/A
Lead wire	N/A

IDENTIFICATION

Label

Design		
Design	micronel 🕰	
	Micronel AG	CE
	CH-8317 Tagelswangen	6
Article number	Micronel Radial Blower → U100UL-024KA-4	c FU °us
Nominal voltage	1234 123456 123 •	E77432
- Trommar Voltago	→ 24 VDC 10 A 180 W	MANUFACTURED
	45 000 rpm 45 °C E.P.	IN SWITZERLAND

Identification number:

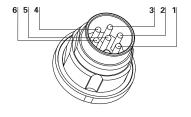
- Year, calendar week (YYWW)Fabrication number (6 digits)Serial number (3 digits)

BLOWER PINOUT

Micronel Radial Blower U100UL-024KA-4



Pin	Color	Description	AWG
1	White	NTC+	24
2	Red	V _{cc}	14
3	Black	GND	14
4	Green	Set speed input	24
5	Yellow	Tachometer output	24
6	Blue	NTC ⁻	24

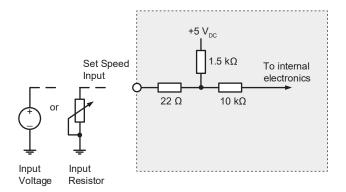




ELECTRONIC FUNCTIONS

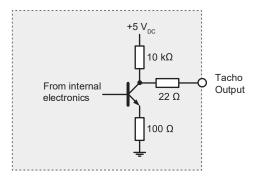
Integrated Electronic Motor Driver

Туре	Micronel brushless direct current motor driver
Features	 Integrated speed control (analog / resistive)
	 Tachometer frequency signal
	 Locked rotor protection
	Over current protection



Speed Control Input

The blower speed can be controlled by either input voltage or input resistor value. See "Set Speed Input" table for further details.



Tachometer Output

Tachometer frequency:

3 pulses per revolution

n = 20 • f

n Rotation speed [rpm]

f Tacho frequency [Hz]

Blower speed depends on resistor value

Blower speed at 100 %

Set Speed Input Voltage [V _{DC}]	Operation Mode	
Set speed not connected	Blower speed at 100 %	
Set Speed to ground	Stop	
0.0 to 0.2	Stop	
0.2 to 1.6	Not defined, blower might run or stop	
2.0	Minimum start-up voltage	
1.6 to 4.1	Blower speed depends on duty cycle	
4.1 to 5.0	Blower speed at 100 %	
Set Speed Input Resistor [k Ω]	Operation Mode	
Set speed not connected	Blower speed at 100 %	
Set speed to ground	Stop	
0.0 to 0.047	Stop	
0.047 to 0.72	Not defined, blower might run or stop	
1.0	Minimum start-up voltage	



> 6.8 or open input

0.72 to 6.8

ACCESSORIES

Not included!



Micronel Cable U100-M16-P6



Suitable for blower Micronel Radial Blower U100UL-024KA-4



Micronel Cable U100-M16-P6



Suitable for blower Micronel Radial Blower U100UL-024KA-4



Handle in power-off conditions only! Read operating manual!



Please see separate accessories list or contact Micronel Sales for a full list of options and accessories.

All data are subject to change without advanced notice. © 2021 by Micronel AG. All rights reserved.



Micronel AG