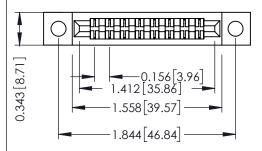
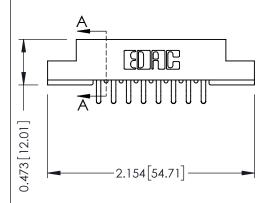
Mounting Option .128 (3.25) Dia. Mounting Holes **Contact Detail**

Extender Board Bend (Code 420 Contacts)

.156 [3.96] Contact Spacing x .200 [5.08] Row Spacing





See Accompanying Pages for:

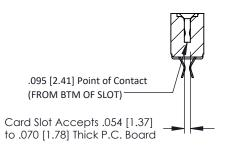
- **Contact Bend Details**
- **Mounting Options**

SECTION A-A

307 ENG MASTER

DATE: AUG. 11/09

SHEET 1 OF 3



J.LEE

307 Assembly

NTS

307 / 357 Card Edge Connector			ACAD RE
Part Number: 307-016-456-202			DRAWN:
FUIT NUTTIDET. 30/-016-436-202			CHECKE
	EDAC INC	THESE DRAWINGS AND SPECIFICATIONS ARE THE PROPERTY OF EDAC INC.AND SHALL NOT BE REPRODUCED.OR COPIED OR USED AS THE BASIS FOR THE	SCALE:
	TORONTO, ONTARIO CANADA		DRAWING
YOUR CONNECTION TO	OHALITY & SERVICE	MANUFACTURE OR SALE OF APPARATUS	;



