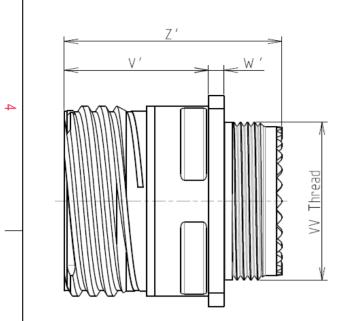
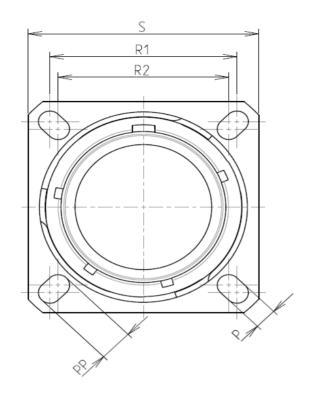
т	۵	н т	m	0







LAYOUT SHOWN AS

Keying Shown as example

CHARACTERISTICS

ယ

 \sim

-Mass

BASIC SERIES:

SHELL SIZE : 21

Н

SHELL TYPE : Square Flange Receptacle

CONTACT TYPE : Standard Crimp Contact

PLATING : J = Olive drab Cadmium

-Standard : Based on MIL-DTL-38999 Series III

ł	-Shell Material	: Composite		
	-Shell Plating	: Olive drab Cadmium		
	-Insulator	: Thermoplastic		
	-Contacts	: Copper Alloy		
	-Seals & Grommet	: Silicon Elastomer		
	-Contact Plating	: Gold over copper Alloy 0.8µm minimum		
	-Durability	: 500 Mating cycles		
	-Delivered with Souriau contacts and Accessories			
	-Temperature Range	: -65℃ to +175℃		
	-Salt Spray	: 2000 hours		

: 29.9 g ± 10%

8D 0

G

21

J

16

Ρ

F

Е

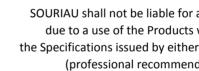
Connector dimension			
Dim	Nominal		
Р	3.25±0.2		
PP	4.93±0.2		
R1	31.75		
R2	29.36		
S	39.7±0.3		
V'	18.7+1.4/-0		
W'	2.1/4.35		
Ζ'	32 Max		
VV THREAD	M31x1-6g		


ORIENTATION : E

CONTACT TYPE : PIN(500 Matings)

Е

CONTACT LAYOUT : 21-16





	Ξ		A			
					4	
					3	
	AMPLE					
any non-conformity or damage which does not comply with or of the Parties or by a third party adation, technical notice.)						
untry FR	Jurisdiction & Control List Not Listed				2	
21J2	1J16PE					
	1			MOD N°	·	
		CUSTOME	R DRAWING			
	e Receptacle 8D series					
ar :	NPRDS / PROJECT 859					
J.COM This document is the property of SOURIAU it must not be reproduced or communicated without permission						
				SHEET		
ΓÌΤ(6PE-C B		A	1/2	J	

	T	۵	г	m	D	0	
		Contact Layout				ſ	Panel Cutou
4		$\begin{array}{c} & & & & \\ & & & & \\ & & & & \\ & & & \\ & & & \\ & & & \\ & & & \\ & & & \\ & & & \\ & & & \\ &$			2	SQUARE FLANGE RECEPTACLE (TYPE 0) REAR MOUNTING	
	Contact position ID Locat A +.118 (3.00) B +.271 (6.88) C +.341 (8.66) D +.308 (7.82) E +.182 (4.62) F +.000 (0.00) G 182 (4.62) H 308 (7.82)	Contacts Contact position Location Y-axis Position X-axis Y-axis Y-axis Y-axis +321 (16.86) +.036 (0.91) +211 (5.36) K -217 (16.88) +.211 (5.36) -150 (3.81) M +.000 (0.00) -150 (3.81) M +.000 (0.00) -290 (7.37) N +.154 (3.91) +.002 (1.57) -343 (8.71) P +.094 (2.39) 122 (3.10) 150 (3.81) S 154 (3.91) +.062 (1.57)			4		
S	size no. col	nber of Size Service Contact Supersedes ntacts contacts rating location HS20055-16				ØAA R1 ØT	
						SOURIAU shall not be lia due to a use of the P the Specifications issued I (professional rec	Products wh by either of commendat
2							Countr FR 3D021
					A 02-11-2 ISS DATE Designed By: TITLE	Date:	mposite
-					SCALE NA SOURIA		eral linear lerances: ±
	H	G	F	E	FORMAT A3	SOU	URIAU D021J1
	11	, v	1 I				I

