Mounting Option
M3-0.5 Metric Threaded Inserts

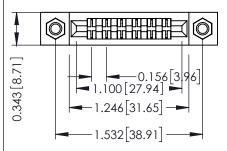
Contact Detail

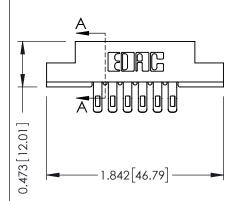
Extender Board Bend (Code 400 Contacts)
.156 [3.96] Contact Spacing x .200 [5.08] Row Spacing

THIS IS A C.A.D. GENERATED DRAWING DO NOT MAKE MANUAL REVISIONS TO MAS

133UL NUMBER

ORIGINAL





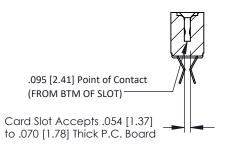
See Accompanying Pages for:

- Contact Bend Details
- Mounting Options

SECTION A-A

307 ENG MASTER
DATE: AUG. 11/09

SHEET 1 OF 3



J.LEE

307 Assembly

NTS

307 / 357 Card Edge Connector	
Part Number: 357-012-455-207	
Fan Number, 337-012-	433-207
EDAC II	THESE DRAWINGS AND SPECIFICATIONS ARE THE PROPERTY OF EDAC INCAND
TORONTO, OI	NTARIO SHALL NOT BE REPRODUCED, OR COPIED D
YOUR CONNECTION TO QUALITY & S	MANUFACTURE OR SALE OF APPARATUS



