
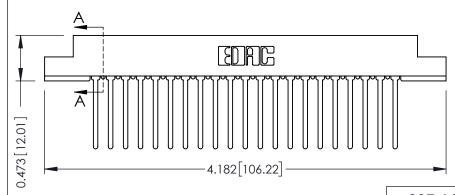
Mounting Option .156 (3.96) Dia. Mounting Holes **Contact Detail**

Wire Wrap .046x.013(1.17x0.33) - Tail LG=.708(17.98) .156 [3.96] Contact Spacing x .200 [5.08] Row Spacing

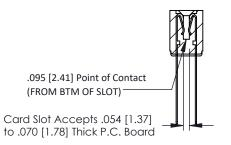




SECTION A-A

307 ENG MASTER

DATE: AUG. 11/09



J.LEE

307 / 357 Card Edge Connector Part Number: 357-042-440-204

YOUR CONNECTION TO QUALITY & SERVICE

NTS SHEET 1 OF 3 307 Assembly

See Accompanying Pages for:

- **Contact Bend Details**
- **Mounting Options**



