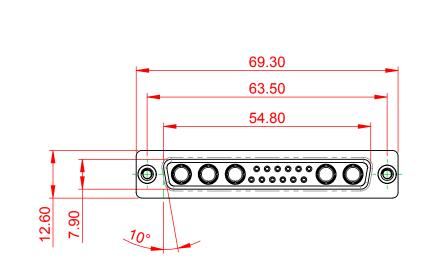
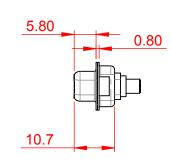
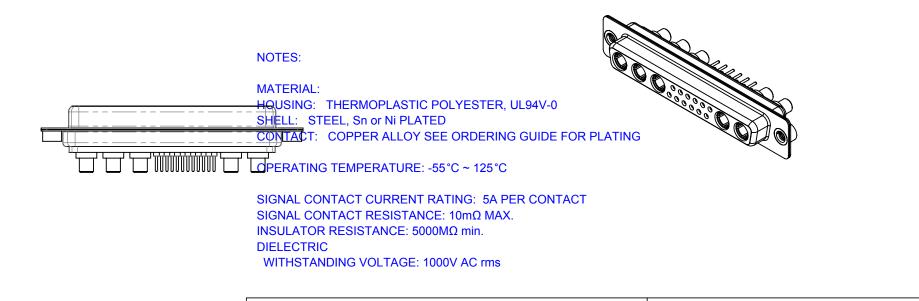


THIS IS A C.A.D. GENERATED DRAWING DO NOT MAKE MANUAL REVISIONS TO MASTER.





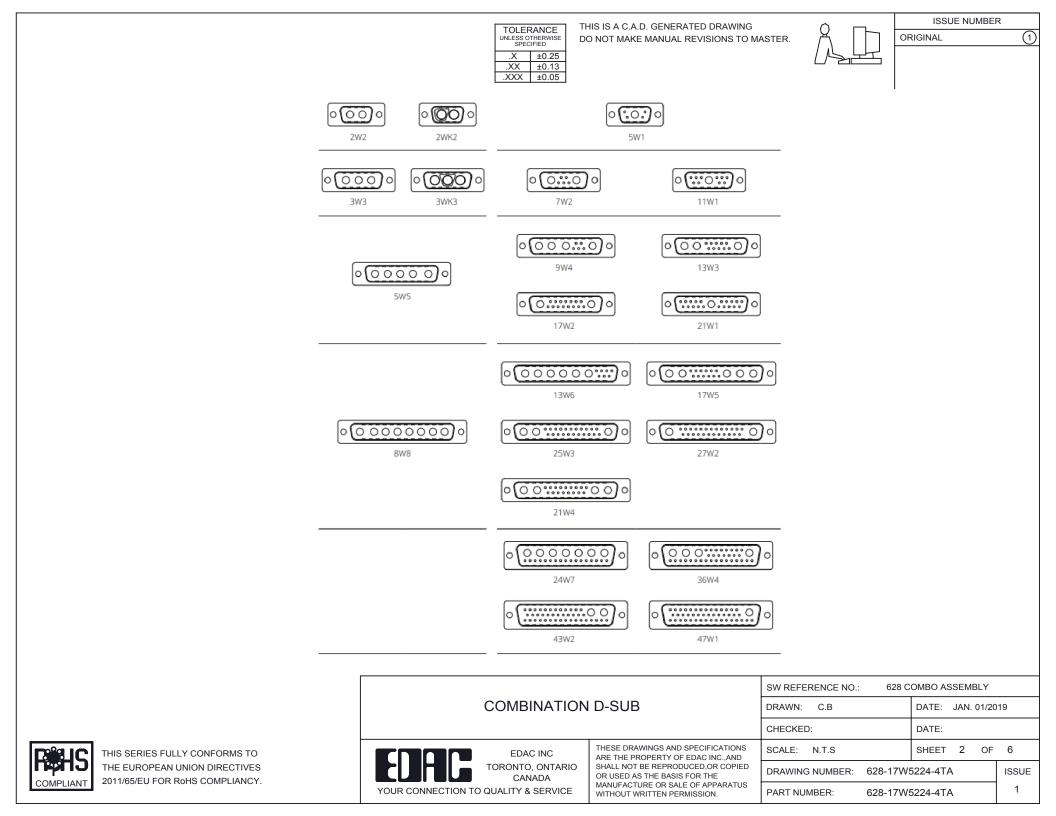




		SW REFERENCE NO.: 628 COMBO ASSEMBLY			
	-		DRAWN: C.B	DATE: JAN. 01/20 <sup>-</sup>	19
			CHECKED:	DATE:	
	EDAC INC	THESE DRAWINGS AND SPECIFICATIONS ARE THE PROPERTY OF EDAC INC.,AND	SCALE: (IN C.A.D. 1:1)	SHEET 1 OF	4
		SHALL NOT BE REPRODUCED, OR COPIED OR USED AS THE BASIS FOR THE MANUFACTURE OR SALE OF APPARATUS WITHOUT WRITTEN PERMISSION.	DRAWING NUMBER: 628-17W5224-4TA		ISSUE
			PART NUMBER: 628-17W	5224-4TA	1



THIS SERIES FULLY CONFORMS TO THE EUROPEAN UNION DIRECTIVES 2011/65/EU FOR RoHS COMPLIANCY.



THIS IS A C.A.D. GENERATED DRAWING TOLERANCE UNLESS OTHERWISE SPECIFIED DO NOT MAKE MANUAL REVISIONS TO MASTER. .X ±0.25 .XX ±0.13 .XXX ±0.05





5W5 Male

5W5 Female

COMPLIANT

3W3 / 3WK3

8W8 Male

53.3D

5W1 Male/Female

7W2 Male/Female





(1)

1

628-17W5224-4TA

21W4 Male/Female

47.05 23.03 - 14.49 - 14.39 - 14.49 - 14.49 - 14.39 - 14.39 - 14.39 - 14.49 - 14.39 - 14.59 - 14.59		33.30 6.88 15.60 1.39 1.39 0.00 1.39 0.00		
		11W1 Male/Female	27W2 Male/Femal	e
23.03 14.48 14	8W8 Female	33.30 19.65 9.70		63.50 31.75 15.24 +++++++ ++++++++++++++++++++++++++++
		17W2 Male/Female	21W1 Male/Femal	e
CURRENT RATING 10A / 2.2 20A / 3.3 30A / 3.7 40A / 4.2				
SW REFERENCE NO.: 628 COMBO ASSEMBLY			COMBO ASSEMBLY	
	COMBIN	ATION D-SUB	DRAWN: C.B	DATE: JAN. 01/2019
			CHECKED:	DATE:
THIS SERIES FULLY CONFORMS TO		ARE THE PROPERTY OF EDAC INC., AND	SCALE: N.T.S	SHEET 3 OF 4
THE EUROPEAN UNION DIRECTIVES 2011/65/EU FOR R₀HS COMPLIANCY.	EUHG TORONTO, OL		DRAWING NUMBER: 628-17W	5224-4TA ISSUE

	TORONTO, ONTARIO	SHAL
al ul	CANADA	OR U
CONNECTIO	ON TO QUALITY & SERVICE	MANU WITH

YOUR

USED AS THE BASIS FOR THE NUFACTURE OR SALE OF APPARATUS HOUT WRITTEN PERMISSION.

PART NUMBER:

THIS IS A C.A.D. GENERATED DRAWING TOLERANCE UNLESS OTHERWISE SPECIFIED DO NOT MAKE MANUAL REVISIONS TO MASTER.





9W4 Male



25W3 Male



47.02 23.53 14.51 9.70 7.79 김 영



36W4 Female



13W3 Male





20.70 30.50 13.72 16.62 김 목





13W6 Male



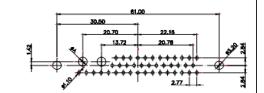
43W2 Male







43W2 Female



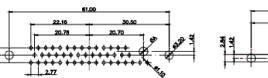
17W5 Male

COMPLIANT




THIS SERIES FULLY CONFORMS TO THE EUROPEAN UNION DIRECTIVES 2011/65/EU FOR RoHS COMPLIANCY.









2.77

[		SW REFERENCE NO.: 628 COMBO ASSEMBLY			
	COMBINATION D-SUB		DRAWN: C.B	DATE: JAN. 01/20	19
			CHECKED:	DATE:	
Ī	EDAC INC	THESE DRAWINGS AND SPECIFICATIONS ARE THE PROPERTY OF EDAC INC. AND	SCALE: N.T.S	SHEET 4 OF	4
	TORONTO, ONTARIO	SHALL NOT BE REPRODUCED, OR COPIED OR USED AS THE BASIS FOR THE MANUFACTURE OR SALE OF APPARATUS WITHOUT WRITTEN PERMISSION.	DRAWING NUMBER: 628-17W5224-4TA		ISSUE
	YOUR CONNECTION TO QUALITY & SERVICE		PART NUMBER: 628-17W	5224-4TA	1

.X ±0.25 .XX

±0.13 .XXX ±0.05

9W4 Female

13W3 Female

17W5 Female





