



# **SUMMARY**

#### # Wires

Low voltage 14



Image is for illustrative purpose only

Series 1P

**Termination type** Female print 90° PCB

IP rating 50

AWG wire size 0.00 - 0.00

Cable Ø 0.00 - 0.00 mm

Status active

Matching parts PAA.M1.4SL.AC52GZ

#### **Download**

Request a quote
PCB Eagle Pattern
PCB Altium Pattern
PCB KiCad Pattern

Catalog

# **TECHNICAL DETAILS**

#### Mechanics

Shell Style/Model PK\*: Fixed receptacle with two nuts (back panel mounting), 90° print contacts

Keying 2 keys (alpha=40; Plug: male contacts; Receptacle: female contacts)

Housing Material PEI (Polyetherimide), gray

**Variant** G: Gray front nut

Weight 7.17 g

#### **Performance**

Configuration 1P.M14: 14 Low Voltage Insulator L: PEEK (UL 94 / V-0/1.5)

Rated Current 2 Amps

## **Specifications**

Contact Type: Print (elbow)
Contact Dia.: 0.5 mm (0.0201in)

R (max): 8.5 mOhm

Test voltage (kV rms) Contact-contact: 0.6

Air clearance min.: 0.5 mm Creepage distance min.: 0.5 mm

LEMO products and services are provided "as is". LEMO makes no warranties or representations with regard to LEMO product & services or use of them, express, implied or statutory, including for accuracy, completeness, or security. The user is fully responsible for his products and applications using LEMO components.

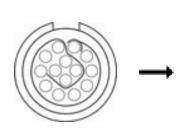
### **Others**

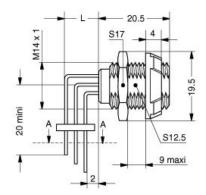
Endurance (Shell): >2000 mating cycles Temp (min / max):  $-50^{\circ}$ C /  $+170^{\circ}$ C

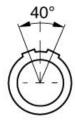
F ret (min): 50 N F ret (max): 150 N

Steam sterilization: > 100 times (with potting on rear connection)

# **DRAWINGS**







### **Dimensions**

	А	L	N
mm.	19.5	5.2- 12.9	20.5
in.	0,77	0,20	0,81

# **RECOMMENDED BY LEMO**

## Tools

LEMO products and services are provided "as is". LEMO makes no warranties or representations with regard to LEMO product & services or use of them, express, implied or statutory, including for accuracy, completeness, or security. The user is fully responsible for his products and applications using LEMO components.