

QSFP-4SFP25G-CU3M-C

Cisco® QSFP-4SFP25G-CU3M Compatible TAA Compliant 100GBase-CU QSFP28 to 4xSFP28 Direct Attach Cable (Passive Twinax, 3m)

Features

- QSFP28 conforms to the Small Form Factor SFF8436
- 4-Channel Full-Duplex Passive Copper Cable Transceiver
- Support for multi-gigabit data rates: 16Gb/s 25.78Gb/s (per channel)
- Maximum aggregate data rate: 100Gb/s (4x25.78Gb/s)
- IEEE 802.3bj 100GBase-CR4
- Copper link length up to 3m
- Power Supply: +3.3V
- Low crosstalk
- I2C based two-wire serial interface for EEPROM signature which can be customized
- Operating Temperature: 0~70°C
- ROHS Compliant

Product Description

This is a Cisco® QSFP-4SFP25G-CU3M compatible 100GBase-CU QSFP28 to 4xSFP28 direct attach cable that operates over passive copper with a maximum reach of 3.0m (9.8ft). It has been programmed, uniquely serialized, and data-traffic and application tested to ensure it is 100% compliant and functional. This direct attach cable is TAA (Trade Agreements Act) compliant, and is built to comply with MSA (Multi-Source Agreement) standards. We stand behind the quality of our products and proudly offer a limited lifetime warranty.

ProLabs' transceivers are RoHS compliant and lead-free.

TAA refers to the Trade Agreements Act (19 U.S.C. & 2501-2581), which is intended to foster fair and open international trade. TAA requires that the U.S. Government may acquire only "U.S. – made or designated country end products."



Recommended Operating Conditions

Parameter	Symbol	Min.	Typical	Max.	Unit
Storage Ambient Temperature	Tstg	-40		85	°C
Operating Case Temperature	Тс	0		70	°C
Power Supply Voltage	Vcc	3.14	3.3	3.47	V
Power Dissipation	P _D		0.5		W
Data Rate Per Lane		1		25.78	

Pin Descriptions


Pin	scriptions Logic	Symbol	Name/Descriptions	Ref.	
1		GND	Module Ground.	1	
2	CML-I	Tx2-	Transmitter Inverted Data Input.		
3	CML-I	Tx2+	Transmitter Non-Inverted Data Input.		
4		GND	Module Ground.	1	
5	CML-I	Tx4-	Transmitter Inverted Data Input.		
6	CML-I	Tx4+	Transmitter Non-Inverted Data Input.		
7		GND	Module Ground.	1	
8	LVTTL-I	ModSelL	Module Select.	2	
9	LVTTL-I	ResetL	Module Reset.	2	
10		VccRx	+3.3v Receiver Power Supply.		
11	LVCMOS-I	SCL	2-Wire Serial Interface Clock.	2	
12	LVCMOS-I/O	SDA	2-Wire Serial Interface Data.	2	
13		GND	Module Ground.	1	
14	CML-O	Rx3+	Receiver Non-Inverted Data Output.		
15	CML-O	Rx3-	Receiver Inverted Data Output.		
16		GND	Module Ground.	1	
17	CML-O	Rx1+	Receiver Non-Inverted Data Output.		
18	CML-O	Rx1-	Receiver Inverted Data Output.		
19		GND	Module Ground.	1	
20		GND	Module Ground.	1	
21	CML-O	Rx2-	Receiver Inverted Data Output.		
22	CML-O	Rx2+	Receiver Non-Inverted Data Output.		
23		GND	Module Ground.	1	
24	CML-O	Rx4-	Receiver Inverted Data Output.		

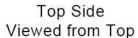
25	CML-O	Rx4+	Receiver Non-Inverted Data Output.	
26		GND	Module Ground.	1
27	LVTTL-O	ModPrsL	Module Present. Internally pulled down to GND.	
28	LVTTL-O	IntL	Interrupt output should be pulled up on the host board.	2
29		VccTx	+3.3v Transmitter Power Supply.	
30		Vcc1	+3.3v Power Supply.	
31	LVTTL-I	LPMode	Low-Power Mode.	2
32		GND	Module Ground.	1
33	CML-I	Tx3+	Transmitter Non-Inverted Data Input.	
34	CML-I	Tx3-	Transmitter Inverted Data Input.	
35		GND	Module Ground.	1
36	CML-I	Tx1+	Transmitter Non-Inverted Data Input.	
37	CML-I	Tx1-	Transmitter Inverted Data Input.	
38		GND	Module Ground.	1


Notes:

- 1. Module circuit ground is isolated from the module chassis ground within the module.
- 2. Open collector should be pulled up with $4.7k\Omega-10k\Omega$ on the host board to a voltage between 3.15V and 3.6V.

Electrical Pin-Out Details

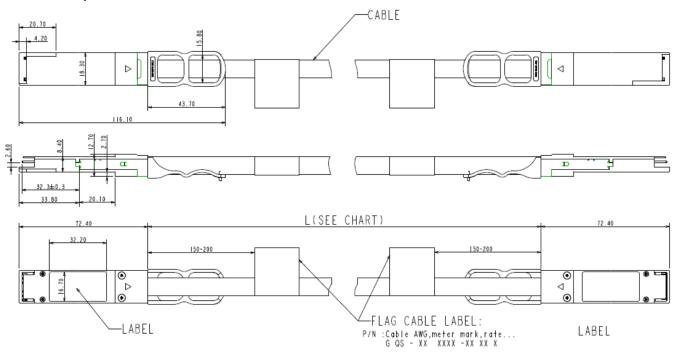






Bottom Side Viewed from Bottom

Mechanical Specifications



About ProLabs

Our experience comes as standard; for over 15 years ProLabs has delivered optical connectivity solutions that give our customers freedom and choice through our ability to provide seamless interoperability. At the heart of our company is the ability to provide state-of-the-art optical transport and connectivity solutions that are compatible with over 90 optical switching and transport platforms.

Complete Portfolio of Network Solutions

ProLabs is focused on innovations in optical transport and connectivity. The combination of our knowledge of optics and networking equipment enables ProLabs to be your single source for optical transport and connectivity solutions from 100Mb to 400G while providing innovative solutions that increase network efficiency. We provide the optical connectivity expertise that is compatible with and enhances your switching and transport equipment.

Trusted Partner

Customer service is our number one value. ProLabs has invested in people, labs and manufacturing capacity to ensure that you get immediate answers to your questions and compatible product when needed. With Engineering and Manufacturing offices in the U.K. and U.S. augmented by field offices throughout the U.S., U.K. and Asia, ProLabs is able to be our customers best advocate 24 hours a day.

Contact Information

ProLabs US

Email: sales@prolabs.com Telephone: 952-852-0252

ProLabs UK

Email: salessupport@prolabs.com
Telephone: +44 1285 719 600