Mounting Option

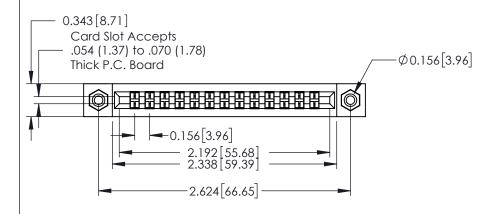
108-#4-40 Unified Threaded Inserts

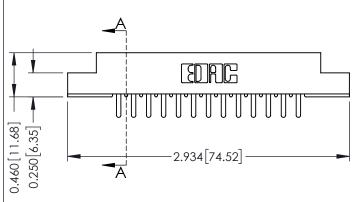
Contact Detail

520-P.C. Tail .046x.015(1.17x0.38) - Tail LG.=.213(5.41) .156 [3.96] Contact Spacing with Single Centreline Row

THIS IS A C.A.D. GENERATED DRAWING

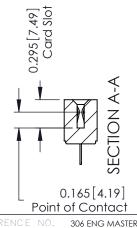
ORIGINAL





See Accompanying Pages for:

- Mounting Options
- Features and Specifications



DATE: SEPT. 14/09

SHEET 1 OF 2

306 / 316 / 356 Card Edge Connector	ACAD REFERENCE NO
Part Number: 306-013-520-108	DRAWN: J.LEE
Pan Number. 306-013-320-106	CHECKED:
EDAC INC THESE DRAWINGS AND SPECIFICATION	
TORONTO, ONTARIO ARE THE PROPERTY OF EDAC INCAN SHALL NOT BE REPRODUCED, OR COP	DRAWING NUMBER
YOUR CONNECTION TO QUALITY & SERVICE WITHOUT WRITTEN PERMISSION.	306 Assembly

