#### **Mounting Option**


01-No Mounting Lugs

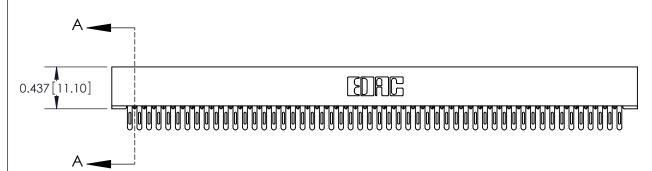
#### **Contact Detail**

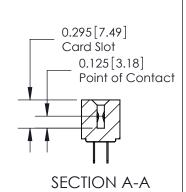
500-Wire Hole .050x.013(1.27x0.33) - Tail LG.=.220(5.59)

.100 [2.54] Contact Spacing x .140 [3.56] Row Spacing









### **See Accompanying Pages for:**

- **Contact Bend Details**
- **Mounting Options**
- **Features and Specifications**

| 341/391 Series Card Edge Connector |
|------------------------------------|
| Part Number: 341-104-500-201       |

YOUR CONNECTION TO QUALITY & SERVICE

| ACAD REFERENCE NO. 341 ENG MASTER |                   |  |  |
|-----------------------------------|-------------------|--|--|
| DRAWN: J.LEE                      | DATE: SEPT. 03/09 |  |  |
| CHECKED:                          | DATE:             |  |  |
| SCALE: NTS                        | SHEET 1 OF 3      |  |  |
| DRAWING NUMBER                    | ISSUE             |  |  |

341 Assembly

DRIGINAL

1

# **Bend Detail**







# **Mounting Options**



| 341/391 Series Card Edge Connector<br>Bend Detail and Mounting Options |  | ACAD REFERENCE NO. 341 ENG MASTER |          |           |  |
|--|--|-----------------------------------|----------|-----------|--|
|  |  | DRAWN: J.LEE                      | DATE: SE | PT. 03/09 |  |
|  |  | CHECKED:                          | DATE:    |           |  |
| EDAC INC   | THESE DRAWINGS AND SPECIFICATIONS  | SCALE: NTS                        | SHEET 2  | 2 OF 3    |  |
| TORONTO, ONTARIO   | ARE THE PROPERTY OF EDAC INC.,AND SHALL NOT BE REPRODUCED,OR COPIED OR USED AS THE BASIS FOR THE | DRAWING NUMBER                    |          | ISSUE     |  |
| YOUR CONNECTION TO QUALITY & SERVICE                                   | MANUFACTURE OR SALE OF APPARATUS WITHOUT WRITTEN PERMISSION.                                     | 341 Assembly                      |          | 1         |  |

ISSUE NUME

ORIGINA

#### **Features**

- UL Recognized
- .100 (2.54) Contact Spacing x .140 (3.56) Row Spacing
- Accepts .062 (1.57) Nominal Thickness P.C. Board
- Low Profile Insulator Body .437 (12.01)
- Contact Termination Options include P.C. Tail, Wire Hole, and Extender Board Bends
- Single or Dual Row Configurations
- Variety of Mounting Options
- Accepts Between Contact and In-Contact Polarizing Keys

## **Specifications**

- Insulator Material: Thermoplastic Polyester, UL 94V-0
- Contact Material: Copper, Nickel, Tin Alloy CA-725
- Contact Plating: Gold on the Mating Area, Tin on the Contact Tails, Nickel Underplate
- Current Rating: 3 Amperes Continuous
- Contact Resistance: 10 Milliohms Maximum
- Dielectric Withstanding Voltage: 1200 V AC rms at Sea Level Between Adjacent Contacts
- Insulation Resistance: 5000 Megohms Minimum
- Operating Temperature: -65 to +105 Degrees C
- Insertion Force: 16 oz (4.45 N) Maximum per Contact Pair when Tested with a .070 (1.78) Thick Gauge
- Withdrawal Force: 1 oz (0.28 N) Minimum per Contact Pair when Tested with a .054 (1.37) Thick Gauge

| 341/391 Series Card Edge Connector<br>Features and Specifications |  | ACAD REFERENCE NO. 341 ENG MASTER |             |           |           |
|---|--|-----------------------------------|-------------|-----------|-----------|
|   |  | DRAWN:                            | J.LEE       | DATE: SEF | PT. 03/09 |
|   |  | CHECKED:                          |             | DATE:     |           |
| EDAC INC  | THESE DRAWINGS AND SPECIFICATIONS  | SCALE:                            | NTS         | SHEET :   | 3 OF 3    |
| TORONTO, ONTARIO  | ARE THE PROPERTY OF EDAC INC.,AND SHALL NOT BE REPRODUCED,OR COPIED OR USED AS THE BASIS FOR THE | DRAWING                           | NUMBER      |           | ISSUE     |
| YOUR CONNECTION TO QUALITY & SERVICE                              | MANUFACTURE OR SALE OF APPARATU  | 3                                 | 41 Assembly |           | 1         |