1575.42MHZ/1598~1606MHz, 13 x 13 x 4mm

GPS+GLONASS Patch Antenna

APAE1590R1340AKDB2-T

RoHS/RoHS II Compliant



MSL level: Not Applicable

FEATURES:

- High Gain
- Compact Size and Low Profile
- Pin type
- RoHS Compliance

> TYPICAL APPLICATIONS:

Automotive navigation, Marine buoys, Surveying equipment, Healthcare and medical monitoring devices, Cell phone, Laptop, PND, PDA

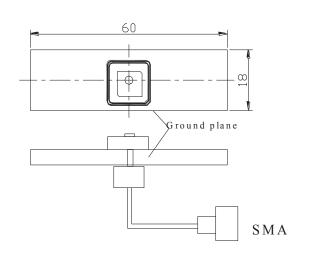
STANDARD SPECIFICA

Parameters		Min.	Typ.	Max.	Units	Note
Center Frequency ^(*)	GPS	1575.42 1598~1606		MHz	(with adhesive tape on 18x60mm ground plane)	
	GLONASS					
Return Loss at 1582MHz				-10	dB	
Return Loss at 1618MHz				-10	dB	
Axial Ratio			16			
RHCP Gain at Zenith 1575MHz				-2	dBic	(on 50× 50mm ground plane)
RHCP Gain at Zenith 1598~1606MHz				-2	dBic	(on 50× 50mm ground plane)
Polarization Model			RHCP			(Right Hand Circular Polarization)
Impedance			50		Ω	
Permittivity			91			
Frequency Temperature Coefficient		·		20	ppm/°C	

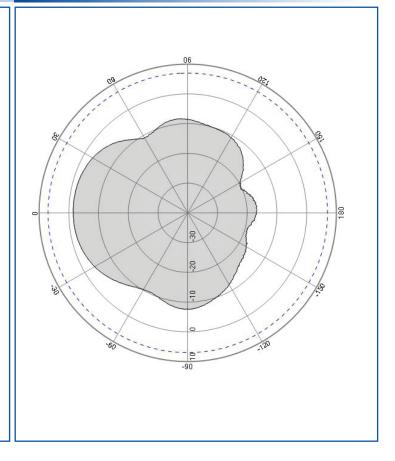
^(*) Application environment, including size of ground plane will affect stated performance. Fine tuning might be required when installed on customer's PCB.

TEST CONDITIONS & TEST SETUP:

Parts shall be measured under a condition (Temp.: 20±15°C, Humidity: 65±20% R.H.)



RADIATION PATTERN







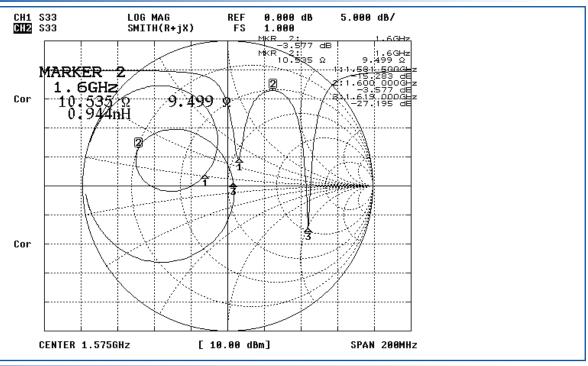
1575.42MHZ/1598~1606MHz, 13 x 13 x 4mm GPS+GLONASS Patch Antenna

APAE1590R1340AKDB2-T

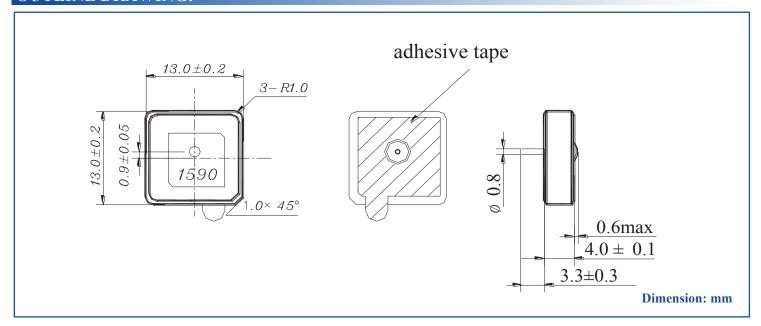
RoHS/RoHS II Compliant



► IMPEDANCE CHARACTERISTICS



OUTLINE DRAWING:





1575.42MHZ/1598~1606MHz, 13 x 13 x 4mm **GPS+GLONASS Patch Antenna**

APAE1590R1340AKDB2-T

RoHS/RoHS II Compliant



13.0 x 13.0 x 4.0mm

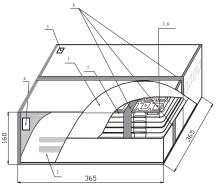
> PACKAGING:

"T" is for a vacuum sealed tray containing 50 units.

2000 pieces is the suggested quantity containing 40-trays with 50-pcs per Tray.

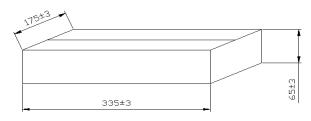
NOTE: This product is vacuum packaged to reduce the possibility of oxidation and/or contamination

during storage.



110.	Ivallic			
1	Inner Box			
2	Package			
3	Vacuum Bag			
4	Certificate of approval			
5	Label			
6	Cushion			
7	Tray			
8	Adhesive tape			

Inner Box dimensions (unit: mm)



CAUTION:

- (1) Do not apply excess mechanical stress to the component body or terminations. Do not attempt to re-form or bend the components as this will cause damage to the component.
- (2) Do not expose the component to open flame.
- (3) This specification applies to the functionality of the component as a single unit. Please insure the component is thoroughly evaluated in the application circuit.

NOTE:

- 1) The parts are manufactured in accordance with this specification. If other conditions and specifications which are required for this specification, please contact ABRACON for more information.
- 2) ABRACON will supply the parts in accordance with this specification unless we receive a written request to modify prior to an order placement.
- 3) In no case shall ABRACON be liable for any product failure from in appropriate handling or operation of the item beyond the scope of this specification.
- 4) When changing your production process, please notify ABRACON immediately.
- 5) ABRACON Corporation's products are COTS Commercial-Off-The-Shelf products; suitable for Commercial, Industrial and, where designated, Automotive Applications. ABRACON's products are not specifically designed for Military, Aviation, Aerospace, Life-dependant Medical applications or any application requiring high reliability where component failure could result in loss of life and/or property. For applications requiring high reliability and/or presenting an extreme operating environment, written consent and authorization from ABRACON Corporation is required. Please contact ABRACON Corporation for more information.
- 6) All specifications and Marking will be subject to change without notice.

ATTENTION: Abracon Corporation's products are COTS - Commercial-Off-The-Shelf products; suitable for Commercial, Industrial and, where designated, Automotive Applications. Abracon's products are not specifically designed for Military, Aviation, Aerospace, Life-dependant Medical applications or any application requiring high reliability where component failure could result in loss of life and/or property. For applications requiring high reliability and/or presenting an extreme operating environment, written consent and authorization from Abracon Corporation is required. Please contact Abracon Corporation for more information.



