



# i14-M0213 Lock

i14 Lock

**SAFETY LOCKING DEVICES** 





## Ordering information

| Туре           | Part no. |
|----------------|----------|
| i14-M0213 Lock | 6025060  |

The actuator has to be ordered separately. See "Accessories" for further details.

Other models and accessories → www.sick.com/i14\_Lock

actuator not supplied with delivery



#### Detailed technical data

#### **Features**

| Sensor principle   | Electro-mechanical     |
|--|------------------------|
| Locking principle  | Power to release       |
| Number of positive action N/C solenoid monitoring contacts | 2                      |
| Number of N/O solenoid monitoring contacts                 | 1                      |
| Number of positive action N/C door monitoring contacts     | 0                      |
| Number of N/O door monitoring contacts                     | 0                      |
| Number of N/C door monitoring contacts                     | 0                      |
| Locking force F <sub>max</sub>                             | 1,000 N (EN ISO 14119) |
| Locking force F <sub>Zh</sub>                              | 770 N (EN ISO 14119)   |
| Actuation force  | ≥ 12 N                 |
| Retaining force  | ≤ 50 N <sup>1)</sup>   |
| Actuation frequency  | ≤ 3,600 /h             |
| Actuation directions                                       | 3                      |
| Approach speed   | ≤ 10 m/min             |

 $<sup>^{1)}</sup>$  With actuator iE14-S1; max. 12 N with actuator iE14-S2.

## Safety-related parameters

| B <sub>10d</sub> parameter         | 2 x 10 <sup>6</sup> switching cycles (with small load)  |
|------------------------------------|---|
| Туре                               | Type 2 (EN ISO 14119)   |
| Actuator coding level              | Low coding level (EN ISO 14119)   |
| Safe state in the event of a fault | The switch has no internal fault detection and is unable to assume a safe state in the event of a fault. Fault detection is performed by the connected safety-related logic unit. |

#### **Functions**

| Safe series connection | None, only individual wiring (with diagnostics) |
|------------------------|---|
|------------------------|---|

#### Interfaces

| Connection type         | Cable gland, 1 x M20 |
|-------------------------|----------------------|
| Conductor cross section | ≤ 1.5 mm²            |
| Status display          | <b>√</b>             |

#### Electrical data

| Switching principle   | Slow action switching element   |
|---|---------------------------------|
| Usage category  | AC-15/DC-13 (EN 60947-5-1)      |
| Rated operating current (voltage)                               | 3 A (240 V AC)<br>2 A (24 V DC) |
| Rated insulation voltage U <sub>i</sub>                         | 250 V                           |
| Rated impulse with<br>stand voltage $\mathbf{U}_{\mathrm{imp}}$ | 2,500 V                         |
| Type of output  | Electro-mechanical contacts     |
| Power consumption   | ≤ 7 W                           |
| Short-circuit protection  | 3 A gG                          |
| Switching voltage   | ≥ 5 V DC                        |
| Switching current (switching voltage)                           | ≥ 5 mA (5 V DC)                 |
| Solenoid operating voltage                                      | (20.4 V DC 26.4 V DC)           |
| Switch-on time of magnet  | 100 %                           |
| Locking principle   | Power to release                |

## Mechanical data

| Weight           | 0.37 kg                              |
|------------------|--------------------------------------|
| Housing material | Glass-fiber reinforced thermoplastic |
| Mechanical life  | 1 x 10 <sup>6</sup> switching cycles |

## Ambient data

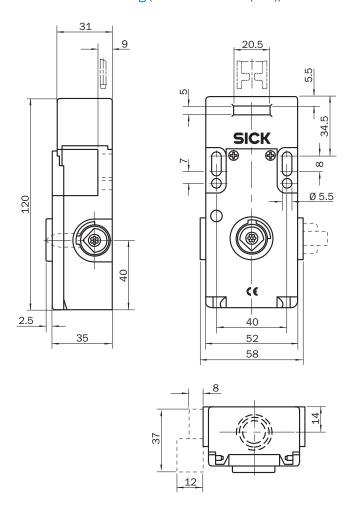
| Enclosure rating              | IP65 (IEC 60529) |
|-------------------------------|------------------|
| Ambient operating temperature | -20 °C +60 °C    |
| Storage temperature           | -10 °C +60 °C    |

## Classifications

| eCl@ss 5.0   | 27272603 |
|--------------|----------|
| eCl@ss 5.1.4 | 27272603 |
| eCl@ss 6.0   | 27272603 |
| eCl@ss 6.2   | 27272603 |
| eCl@ss 7.0   | 27272603 |
| eCl@ss 8.0   | 27272603 |
| eCl@ss 8.1   | 27272603 |
| eCl@ss 9.0   | 27272603 |
| eCl@ss 10.0  | 27272603 |
| eCl@ss 11.0  | 27272603 |
| eCl@ss 12.0  | 27272603 |

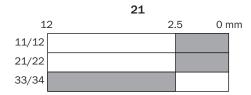
| ETIM 5.0       | EC002593 |
|----------------|----------|
| ETIM 6.0       | EC002593 |
| ETIM 7.0       | EC002593 |
| ETIM 8.0       | EC002593 |
| UNSPSC 16.0901 | 39122205 |

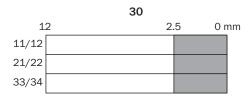
## Dimensional drawing (Dimensions in mm (inch))



#### Actuator travel diagram

Contact action over the entire actuator withdrawl distance (full insertion = 0 mm)

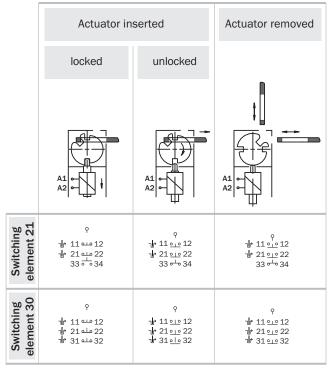




☐ Contacts open

■ Contacts closed

## Switching elements



<sup>→</sup> Positive action N/C locking monitoring contact

#### Switching element 21:

2 positive action N/C contacts + 1 N/O contact

#### Switching element 30:

3 positive action N/C contacts

# SICK AT A GLANCE

SICK is one of the leading manufacturers of intelligent sensors and sensor solutions for industrial applications. A unique range of products and services creates the perfect basis for controlling processes securely and efficiently, protecting individuals from accidents and preventing damage to the environment.

We have extensive experience in a wide range of industries and understand their processes and requirements. With intelligent sensors, we can deliver exactly what our customers need. In application centers in Europe, Asia and North America, system solutions are tested and optimized in accordance with customer specifications. All this makes us a reliable supplier and development partner.

Comprehensive services complete our offering: SICK LifeTime Services provide support throughout the machine life cycle and ensure safety and productivity.

For us, that is "Sensor Intelligence."

# **WORLDWIDE PRESENCE:**

Contacts and other locations -www.sick.com

