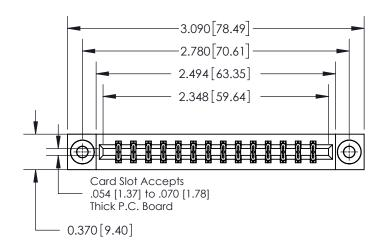
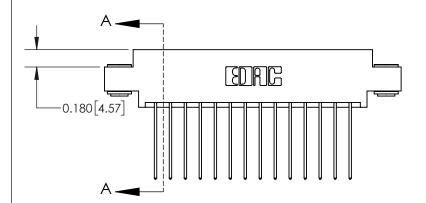
Mounting Option

03-.116 (2.95) I.D. Floating Eyelets

Contact Detail

541-Wire Wrap .025 Sq.(0.64 Sq.) - Tail LG=.750(19.05) .156 [3.96] Contact Spacing x .200 [5.08] Row Spacing



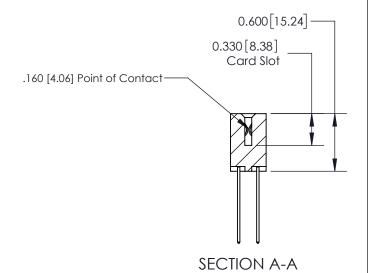


THIS IS A C.A.D. GENERATED DRAWING DO NOT MAKE MANUAL REVISIONS TO MASTER.



ISSUE NUMBER

ORIGINAL



See Accompanying Page for:

Contact Bend Details

837/887 Series High Temp Card Edge Connector Part Number: 837-028-541-803

YOUR CONNECTION TO QUALITY & SERVICE

EDAC INC TORONTO, ONTARIO CANADA

THESE DRAWINGS AND SPECIFICATIONS ARE THE PROPERTY OF EDAC INC.,AND SHALL NOT BE REPRODUCED, OR COPIED OR USED AS THE BASIS FOR THE MANUFACTURE OR SALE OF APPARATUS WITHOUT WRITTEN PERMISSION.

| ACAD REFERENCE NO. | 837 ENG MASTER | | |
|--------------------|------------------|--|--|
| DRAWN: J.LEE | DATE: OCT. 06/09 | | |
| CHECKED: | DATE: | | |
| SCALE: NTS | SHEET 1 OF 2 | | |
| DRAWING NUMBER | ISSUE | | |
| 837 Assembly | 1 | | |



ISSUE NUMBER

ORIGINAL

1



| 837/887 Series High Temp Card Edge Connector Contact Bend Detail | | ACAD REFERENCE NO. | 837 ENG MASTER | |
|---|--|--------------------|------------------|-------|
| | | DRAWN: J.LEE | DATE: OCT. 06/09 | |
| | | CHECKED: | DATE: | |
| EDAC INC THESE DRAWINGS AND SPECIFICATIONS | SCALE: NTS | SHEET | 2 OF 2 | |
| TORONTO, ONTARIO | CANADA OR USED AS THE BASIS FOR THE MANUFACTURE OR SALE OF APPARATUS | DRAWING NUMBER | • | ISSUE |
| YOUR CONNECTION TO QUALITY & SERVICE | | 837 Assembly | | 1 |