**Mounting Option** 

103-.116 (2.95) I.D. Floating Eyelets

**Contact Detail** 

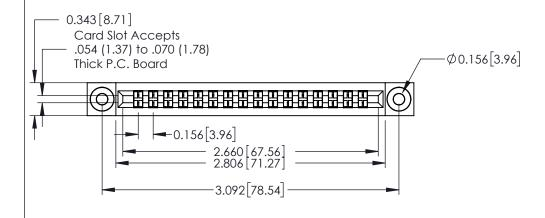
420-P.C. Tail .046x.015(1.17x0.38) - Tail LG.=.213(5.41) .156 [3.96] Contact Spacing with Single Centreline Row

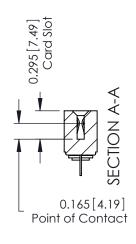
THIS IS A C.A.D. GENERATED DRAWING DO NOT MAKE MANUAL REVISIONS TO MASTER.



ISSUE NUMBER

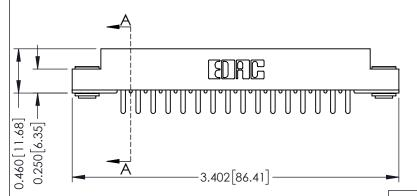
ORIGINAL





306 ENG MASTER

DATE: SEPT. 14/09



**See Accompanying Pages for:** 

**Mounting Options** 

306 / 316 / 356 Card Edge Connector Part Number: 356-016-420-103

YOUR CONNECTION TO QUALITY & SERVICE

**EDAC INC** TORONTO, ONTARIO CANADA

THESE DRAWINGS AND SPECIFICATIONS ARE THE PROPERTY OF EDAC INC.,AND SHALL NOT BE REPRODUCED, OR COPIED OR USED AS THE BASIS FOR THE MANUFACTURE OR SALE OF APPARATUS WITHOUT WRITTEN PERMISSION.

CHECKED: DATE: OF 2 SCALE: NTS SHEET 1 DRAWING NUMBER **ISSUE** 306 Assembly

ACAD REFERENCE NO.

J.LEE

DRAWN:

