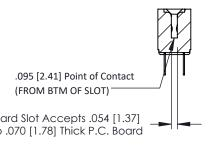

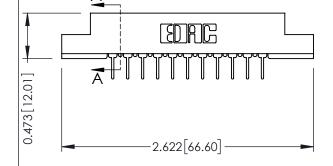
**Mounting Option Contact Detail** PC Tail .023x.013(0.58x0.33) - Tail LG=.213(5.41) M3-0.5 Metric Threaded Inserts .156 [3.96] Contact Spacing x .200 [5.08] Row Spacing 0.343 [8.71] -2.026 51.46 -1.880 [47.75] 0.156[3.96] -2.312[58.72]





J.LEE





## **See Accompanying Pages for:**

- **Contact Bend Details**
- **Mounting Options**

307 / 357 Card Edge Connector Part Number: 307-022-524-207

YOUR CONNECTION TO QUALITY & SERVICE

SHEET 1 OF 3 NTS 307 Assembly

DATE: AUG. 11/09



