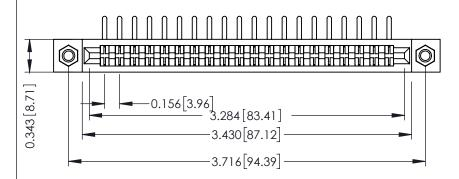
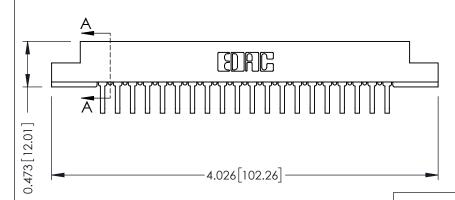
**Mounting Option** M3-0.5 Metric Threaded Inserts **Contact Detail** 

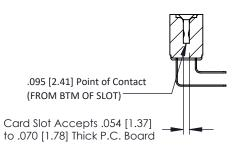
90 Degree Bend (Code 422 and 440 Contacts)

.156 [3.96] Contact Spacing x .200 [5.08] Row Spacing





## SECTION A-A



J.LEE

307 / 357 Card Edge Connector Part Number: 307-040-458-207

YOUR CONNECTION TO QUALITY & SERVICE

SHEET 1 OF 3 NTS 307 Assembly

307 ENG MASTER

DATE: AUG. 11/09

**See Accompanying Pages for:** 

- **Contact Bend Details**
- **Mounting Options**



