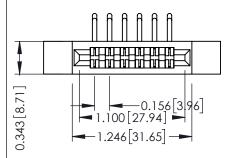
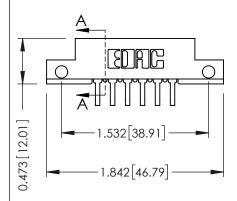
**Mounting Option Contact Detail** 

.128 (3.25) Dia. Side Mounting Holes 90 Degree Bend (Code 522 and 540 Contacts) .156 [3.96] Contact Spacing x .200 [5.08] Row Spacing

1





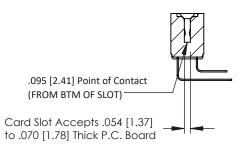
## **See Accompanying Pages for:**

- **Contact Bend Details**
- **Mounting Options**

## SECTION A-A

307 ENG MASTER DATE: AUG. 11/09

SHEET 1 OF 3



307 Assembly

307 / 357 Card Edge Connector Part Number: 357-012-559-212		ACAD REFERENCE NO.		
		DRAWN:	J.LEE	D
		CHECKED	):	D
EDAC INC TORONTO, ONTARIO CANADA	THESE DRAWINGS AND SPECIFICATIONS ARE THE PROPERTY OF EDAC INC.,AND SHALL NOT BE REPRODUCED,OR COPIED OR USED AS THE BASIS FOR THE	SCALE:	NTS	S
		DRAWING	NUMBER	
		۱ ،	07 4	

YOUR CONNECTION TO QUALITY & SERVICE WITHOUT WRITTEN PERMISSION.



