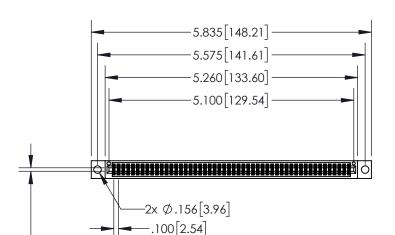
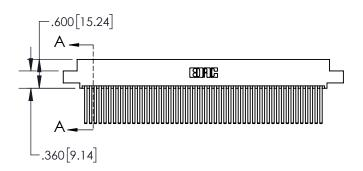
Contact Dimensions: 544-Wire Wrap .050x.025(1.27x0.64) - Tail LG=.750(19.05) .100 (2.54) Contact Spacing x .200 (5.08) Row Spacing



CARD SLOT ACCEPTS -.054" [1.37] TO .070"[1.78]

THICK PCB



845/895 SERIES HIGH TEMP CARD EDGE CONNECTOR PART NUMBER: 845-100-544-504

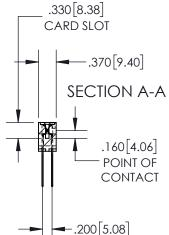
INSULATOR MATERIAL: THERMOPLASTIC, UL 94V-0 CONTACT MATERIAL; COPPER TIN ALLOY
CONTACT PLATING: GOLD ON THE MATING AREA, TIN PLATING
ON THE CONTACT TAILS, NICKEL UNDERPLATE

YOUR CONNECTION TO QUALITY & SERVICE

| | ACAD REFERENCE NO | . 845-ENG-MASTER |
|---|---------------------|------------------|
| | DRAWN: R.STA.MONICA | DATE:MAY.16/2017 |
| | CHECKED: | DATE: |
| | SCALE: 1:2 | SHEET 1 OF 2 |
| 0 | DRAWING NUMBER | ISSUE |

845-ENG-MASTER











- INSULATOR MATERIAL: THERMOPLASTIC POLYESTER, UL 94V-0 DAP MATERIAL AVAILABLE UPON REQUEST
- CONTACT MATERIAL; COPPER ALLOY

CONTACT PLATING: GOLD ON THE MATING AREA, TIN PLATING ON THE CONTACT TAILS, NICKEL UNDERPLATE

845/895 SERIES HIGH TEMP CARD EDGE CONNECTOR CONTACT CODE 555,556,558,559,560 DIMENSIONS

YOUR CONNECTION TO QUALITY & SERVICE

| | ACAD REFERENCE NO | . 845-ENG-MASTER |
|---|---------------------|------------------|
| | DRAWN: R.STA.MONICA | DATE:MAY.16/2017 |
| | CHECKED: | DATE: |
| | SCALE: 1:1 | SHEET 2 OF 2 |
| D | DRAWING NUMBER | ISSUE |

845-ENG-MASTER