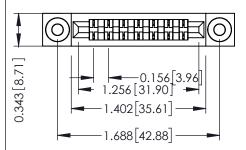
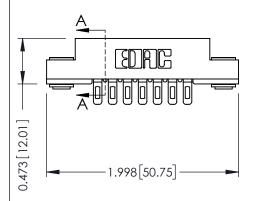
**Mounting Option** .116 (2.95) I.D. Floating Eyelets **Contact Detail** 

Wire Hole .089x.014(2.29x0.36) - Tail LG=.213(5.41) .156 [3.96] Contact Spacing x .200 [5.08] Row Spacing

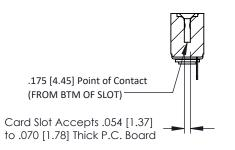




## **See Accompanying Pages for:**

- **Contact Bend Details**
- **Mounting Options**

## SECTION A-A



307 / 357 Card Edge Connector Part Number: 357-007-501-103			ACAD REFERENCE NO. 307 ENG MASTER			
			DRAWN:	J.LEE	DATE: AUG. 11/09	
			CHECKED:		DATE:	
	TORONTO, ONTARIO CANADA	THESE DRAWINGS AND SPECIFICATIONS ARE THE PROPERTY OF EDAC INC.,AND SHALL NOT BE REPRODUCED,OR COPIED OR USED AS THE BASIS FOR THE MANUFACTURE OR SALE OF APPARATUS WITHOUT WRITTEN PERMISSION.	SCALE:	NTS	SHEET	1 OF 3
			DRAWING	NUMBER		ISSUE
OUR CONNECTION TO QUALITY &			3	307 Assembly		1



