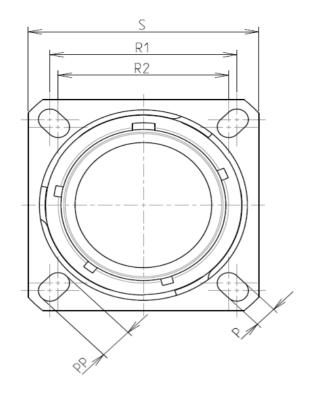

т	۵	п –	m	0	







LAYOUT SHOWN AS

Keying Shown as example

## CHARACTERISTICS

BASIC SERIES:

SHELL SIZE : 17

PLATING : M = Nickel

Н

SHELL TYPE : Square Flange Receptacle

CONTACT TYPE : Standard Crimp Contact

ω

-Standard : Based on MIL-DTL-38999 Series III

/	-Shell Material	: Composite
	-Shell Plating	: Nickel
	-Insulator	: Thermoplastic
	-Contacts	: Copper Alloy
	-Seals & Grommet	: Silicon Elastomer
2	-Contact Plating	: Gold over copper Alloy 0.8µm minimum
	-Durability	: 500 Mating cycles
	-Delivered with Souria	u contacts and Accessories
	-Temperature Range	: -65°C to +200°C
	-Salt Spray	: 2000 hours
	-Mass	: 32.8 g ± 10%

8D 0

G

17

Μ

06

S

F

Ν

Dim	Nominal
Р	3.25±0.2
PP	4.93±0.2
R1	26.97
R2	24.61
S	33.3±0.3
V'	19.5+1.4/-0
W'	2.1/3.65
Ζ'	32 Max
V THREAD	M25x1-6g


ORIENTATION : N

CONTACT LAYOUT : 17-06

CONTACT TYPE : SOCKET(500 Matings)

Е

SOURIAU shall not be liable for due to a use of the Products the Specifications issued by either (professional recomment



σ		A				
Re				4		
AS EXAMPLE				3		
any non-conformit s which does not co er of the Parties or b ndation, technical n untry Jurisc FR 7M06SN	mply with by a third party			2		
	CUSTOMER	DRAWING	MOD N°			
ite Receptacle 8D series						
ar	NPRDS / PROJECT 859					
.COM This document is the property of SOURIAU it must not be reproduced or communicated without permission						
U DRG N°	1		SHEET			
M06SN-C		A	1/2	J		
D	I	A				

