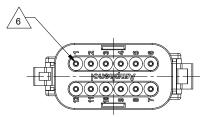




STANDARD MOLDED COLOR IS GREY. ADDITIONAL COLORS SHOWN IN PART NUMBER CHART ARE AVAILABLE VIA SPECIAL ORDER.



NOTES: UNLESS OTHERWISE SPECIFIED

HOUSING: THERMOPLASTIC: COLOR: SEE CONFIGURATION END CAP: THERMOPLASTIC: COLOR: BLACK SEAL: SILICONE RUBBER; COLOR: RED

- 2. MODIFICATIONS: SNAP FIT END CAP
- 3. SPECIFICATIONS:
 - 3.1 CURRENT RATING: 7.5 AMPS
 - 3.2 OPERATING TEMPERATURE: -55°C TO +125°C
 - 3.3 DIELECTRIC WITHSTANDING VOLTAGE: LESS THAN 2 MILLIAMPS CURRENT LEAKAGE @ 1500 VOLTS AC.
 - 3.4 INSULATION RESISTANCE: 1000 MEGOHMS MIN @ 25°C
 - 3.5 MOISTURE RESISTANCE:

IP68(IN OF WATER FOR A PERIOD OF 24 HOURS, MATED

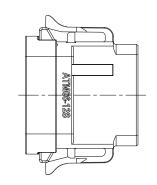
CONDITION)

IP69K(MATED CONDITION)

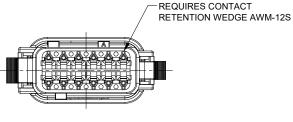
- 3.6 MATING CYCLE DURABILITY: 100 CYCLES
- 3.7 RoHS COMPLIANT
- 4. MATING PART: ATM04-12PX* RECEPTACLE (X = A,B,C,D KEYS, * = MODIFICATIONS AND COLORS)
- 5. ALL DIMENSIONS ARE FOR REFERENCE USE ONLY

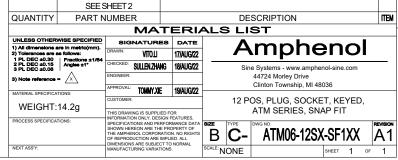
<u>/6\</u>	CONTACT	SIZE ANI	REAR	SEAL	WIRE	RANGE:
------------	---------	----------	------	------	------	--------

CONTACT	MIN. INSUL	MAX. INSUL	TYPICAL
SIZE	O.D.	O.D.	WIRE RANGE
20	1.35 mm	3.05 mm	16 - 22 AWG
20	(.053 in)	(.120 in)	(1.5 - 0.35 mm²)



REVISIONS REV ECO DESCRIPTION DATE APPR A1 RELEASE DRAWING 17/AUG/22 VITO TOMMY



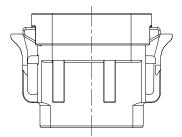


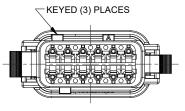
ATM06-12SX-SF1XX

TITLE: 12 POS, PLUG, SOCKET, KEYED, ATM SERIES, SNAP FIT

REVISIONS						
REV	ECO	DESCRIPTION	DATE	BY	APPR	
A1		RELEASE DRAWING	17/AUG/22	VITO	TOMMY	

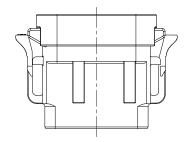
P/N ATM06-12SA-SF1GY KEY-A CONFIGURATION STANDARD COLOR: GREY

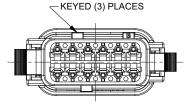




KEY-A CONFIGURATION				
COLOR PART NUMBER				
* GREY	ATM06-12SA-SF1GY			
BLACK	ATM06-12SA-SF1BK			
GREEN	ATM06-12SA-SF1GN			
BROWN	ATM06-12SA-SF1BN			

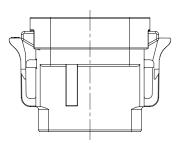
P/N ATM06-12SB-SF1BK KEY-B CONFIGURATION STANDARD COLOR: BLACK

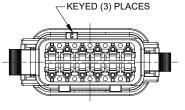




KEY-B C	KEY-B CONFIGURATION				
COLOR	PART NUMBER				
GREY	ATM06-12SB-SF1GY				
*BLACK	ATM06-12SB-SF1BK				
GREEN	ATM06-12SB-SF1GN				
BROWN	ATM06-12SB-SF1BN				

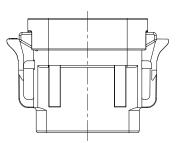
P/N ATM06-12SC-SF1GN KEY-C CONFIGURATION STANDARD COLOR: GREEN

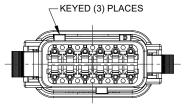




ONFIGURATION
PART NUMBER
ATM06-12SC-SF1GY
ATM06-12SC-SF1BK
ATM06-12SC-SF1GN
ATM06-12SC-SF1BN

P/N ATM06-12SD-SF1BN KEY-D CONFIGURATION STANDARD COLOR: BROWN





-	GINELIN	A11000-123D-31-1GN				
ı	GREEN	ATM06-12SD-SF1GN				
	BLACK	ATM06-12SD-SF1BK				
	GREY	ATM06-12SD-SF1GY				
	COLOR	PART NUMBER				
	KEY-D CONFIGURATION					

NOTE:

AN ASTERISKS (*) PLACED BEFORE THE COLOR DENOTES THE STANDARD MOLDED COLOR OF THE CONNECTORS SHOWN ABOVE.

OTHER COLORS SHOWN ARE AVAILABLE VIA SPECIAL ORDER.

QUANTITY PART NUMBER DESCRIPTION **MATERIALS LIST** UNLESS OTHERWISE SPECIFIED SIGNATURES DATE **Amphenol** 17/AUG/22 SULLEN.ZHANG 18/AUG/22 Sine Systems - www.amphenol-sine.com 44724 Morley Drive Clinton Township, MI 48036 TOMMY.XIE 19/AUG/22 MATERIAL SPECIFICATIONS: 12 POS, PLUG, SOCKET, KEYED, WEIGHT:14.2g THIS DRAWING IS SUPPLIED FOR INFORMATION ONLY DESIGN FEATURES, SPECIFICATIONS AND BERFORMANCE DATA SHOWN HEREON ARE THE PROPERTY OF THE AMPHENOL CORPORATION. NO RIGHT OF REPRODUCTION ARE IMPLIED. ALL DIMENSIONS ARE SUBJECT TO NORMAL MANUFACTURING VARIATIONS. ATM SERIES, SNAP FIT ATM06-12SX-SF1XX B | C-NEXT ASS'V SCALE: NONE SHEET 1 OF 1

TITLE: 12 POS, PLUG, SOCKET, KEYED, ATM SERIES, SNAP FIT DWG NO: ATM06-12SX-SF1XX

≥

ATM Series $^{\text{TM}}$ - Contact Size 20 Options

Machined Contacts, Sockets & Pins						
Part Number	Description	Size	AWG	Type		
AT60-010-2031	Male Contact - Pin, Gold-plated	20	16-18	Machined		
AT62-005-20141	Female Contact - Socket, Gold-plated	20	16-18	Machined		
AT60-010-20141	Male Contact - Pin, Nickel-plated	20	16-18	Machined		
AT62-005-2031	Female Contact - Socket, Nickel-plated	20	16-18	Machined		
AT60-202-2031	Male Contact - Pin, Gold-plated	20	20-22	Machined		
AT62-201-2031	Female Contact - Socket, Gold-plated	20	20-22	Machined		
AT60-202-20141	Male Contact - Pin, Nickel-plated	20	20-22	Machined		
AT62-201-20141	Female Contact - Socket, Nickel-plated	20	20-22	Machined		

	Tooling - Machined Contacts				
Part	Part Number	Description			
	CA-5D12	Universal Hand Crimp Tool, Size 12/16/20 (Machined contacts only)			
3	CA-5E12	Pneumatic Crimp Tool, Size 12/16/20 (Machined contacts only)			

Contact Removal Tools					
Part	Part Part Number Description				
	ATRT-100	Used for removal of contacts for A Series™ products			
	AT11-240-2005	Contact Removal Tool, Plastic, Size 20			

Sealing Plugs				
Part	Part Number	Description		
	AT13-204-2005	Sealing Plug, Size 20, White		
	AT13-204-2005-SR	Sealing Plug, Size 20, SR01 Series, Black		
/	ATM13-217-2005	Locking Sealing Plug, Size 20, Grey		
/	ATM13-217-2005-SR	Locking Sealing Plug, Size 20, SR01 Series, Blue		

Stamped & Formed Contacts, Sockets & Pins						
Part Number	Description	Size	AWG	Туре		
AT60-20-0144	Male Contact - Pin, Gold-plated	20	16-22	Stamped & Formed		
AT62-20-0144	Female Contact - Socket, Gold-plated	20	16-22	Stamped & Formed		
AT60-20-0244	Male Contact - Socket, Gold-plated	20	16-22	Stamped & Formed		
AT62-20-0244	Female Contact - Socket, Gold-plated	20	16-22	Stamped & Formed		
AT60-20-0122	Male Contact - Pin, Nickel-plated	20	16-22	Stamped & Formed		
AT62-20-0122	Female Contact - Socket, Nickel-plated	20	16-22	Stamped & Formed		
AT60-20-0222	Male Contact - Socket, Nickel-plated	20	16-22	Stamped & Formed		
AT62-20-0222	Female Contact - Socket, Nickel-plated	20	16-22	Stamped & Formed		
AT60-20-0277	Male Contact - Socket, Tin-plated	20	16-22	Stamped & Formed		
AT62-20-0277	Female Contact - Socket, Tin-plated	20	16-22	Stamped & Formed		
AT60-20-0422	Male Contact - Socket, Nickel-plated	20	20-22	Stamped & Formed		
AT62-20-0444	Female Contact - Socket, Gold-plated	20	20-22	Stamped & Formed		

Tooling - Stamped & Formed Contacts		
Part	Part Number	Description
	MFX-3974	Crimp Die - Size 20 (S&F contacts only)
	MFX-3976	Crimp Die - Size 20 (S&F contacts only) 20-22AWG -04XX Series
	MFX-3978	Crimp Die - Size 20 (S&F contacts only) 20-22AWG -02XX Series
	АП-20-00	Hand Crimp Tool - Size 20, 20AWG (S&F contacts only)