

1A, 600V Ultra Fast Surface Mount Rectifier

FEATURES

- Planar technology
- Low power loss, high efficiency
- Ideal for automated placement
- Moisture sensitivity level: level 1, per J-STD-020
- RoHS Compliant
- Halogen-free according to IEC 61249-2-21

APPLICATIONS

- DC to DC converter
- Switching mode converters and inverters
- Lighting application
- Snubber
- Freewheeling application

MECHANICAL DATA

- Case: SOD-123W
- Molding compound meets UL 94V-0 flammability rating
- Terminal: Matte tin plated leads, solderable per J-STD-002
- Meet JESD 201 class 2 whisker test
- Polarity: Indicated by cathode band
- Weight: 0.015g (approximately)

KEY PARAMETERS			
PARAMETER	VALUE	UNIT	
I _F	1	А	
V _{RRM}	600	V	
I _{FSM}	20	А	
T _{J MAX}	150	°C	
Package	SOD-123W		
Configuration	Single die		



SOD-123W



ABSOLUTE MAXIMUM RATINGS (T _A = 25°C unless otherwise noted)				
PARAMETER		SYMBOL	PU1JLW	UNIT
Marking code on the device			U1JLW	
Repetitive peak reverse voltage		V _{RRM}	600	V
Reverse voltage, total rms value		V _{R(RMS)}	420	V
Forward current		I _F	1	А
Surge peak forward current single half sine-wave superimposed on rated load	t = 8.3ms		20	Δ
	t = 1.0ms	IFSM	50	A
Junction temperature		TJ	-55 to +150	°C
Storage temperature		T _{STG}	-55 to +150	°C



THERMAL PERFORMANCE				
PARAMETER	SYMBOL	ТҮР	UNIT	
Junction-to-lead thermal resistance	R _{θJL}	15	°C/W	
Junction-to-ambient thermal resistance	R _{θJA}	78	°C/W	
Junction-to-case thermal resistance	R _{eJC}	14	°C/W	

Thermal Performance Note: Units mounted on PCB (5mm x 5mm Cu pad test board)

ELECTRICAL SPECIFICATIONS ($T_A = 25^{\circ}C$ unless otherwise noted)					
PARAMETER	CONDITIONS	SYMBOL	ТҮР	MAX	UNIT
	$I_F = 0.5A, T_J = 25^{\circ}C$		1.13	-	V
Forward voltage ⁽¹⁾	$I_F = 1.0A, T_J = 25^{\circ}C$		1.25	1.5	V
	$I_F = 0.5A, T_J = 125^{\circ}C$	V _F	0.90	-	V
	$I_F = 1.0A, T_J = 125^{\circ}C$		1.04	-	V
Deverse everent @ reted \/ ⁽²⁾	$T_J = 25^{\circ}C$	- I _R -	-	1	μA
Reverse current @ rated $V_R^{(2)}$	T _J = 125°C		4	-	μA
Junction capacitance	$1MHz, V_R = 4.0V$	CJ	17	-	pF
	$I_F = 0.5A, I_R = 1.0A, I_{rr} = 0.25A$		-	25	ns
Reverse recovery time	$I_F = 1.0A$, di/dt = 50A/µs, $V_R = 30V$	t _{rr}	28	-	
Reverse recovery current		I _{RM}	1.8	-	Α
Reverse recovery charge	$I_F = 1.0A$, di/dt = 200A/µs, $V_R = 400V$	Q _{rr}	42	-	nC
Reverse recovery time]	t _{rr}	45	-	ns

Notes:

1. Pulse test with PW = 0.3ms

2. Pulse test with PW = 30ms

ORDERING INFORMATION			
ORDERING CODE	PACKAGE	PACKING	
PU1JLW	SOD-123W	10,000/ Tape & Reel	



CHARACTERISTICS CURVES

 $(T_A = 25^{\circ}C \text{ unless otherwise noted})$

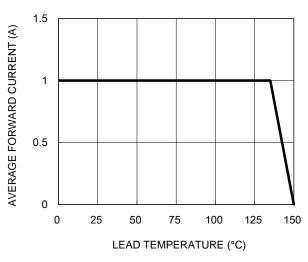


Fig.1 Forward Current Derating Curve

Fig.3 Typical Reverse Characteristics

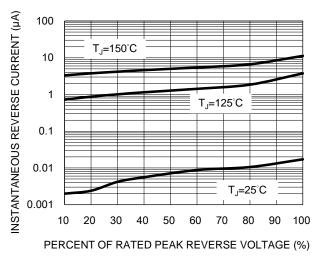
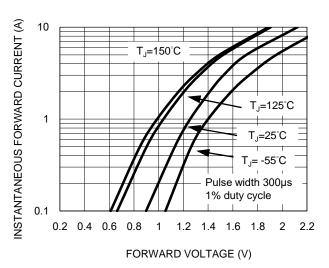
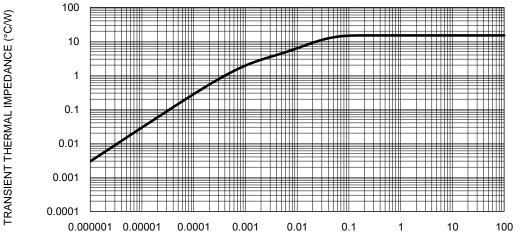


Fig.4 Typical Forward Characteristics





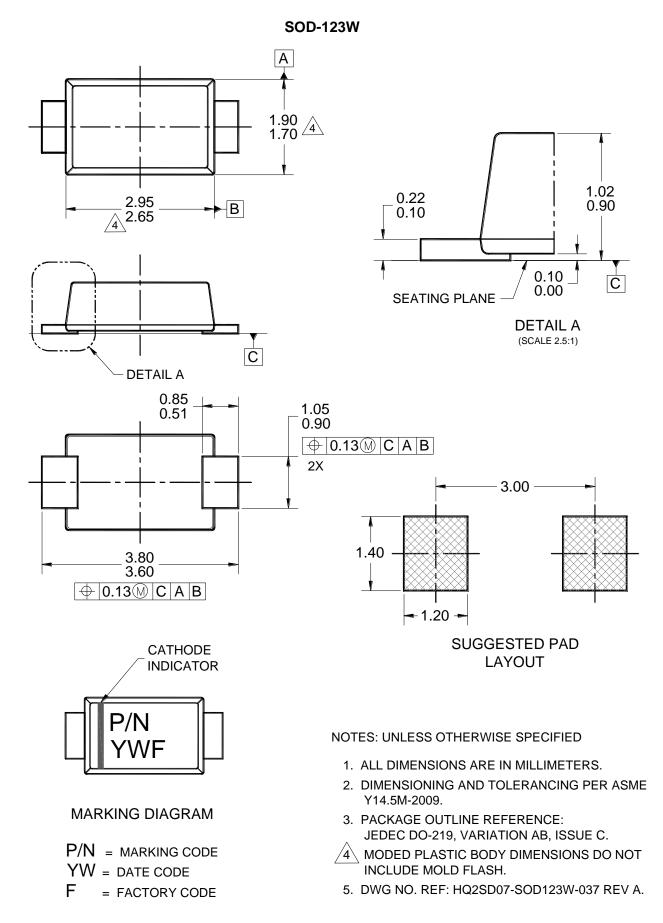


PULSE DURATION (s)

Fig.2 Typical Junction Capacitance



PACKAGE OUTLINE DIMENSIONS





Notice

Specifications of the products displayed herein are subject to change without notice. TSC or anyone on its behalf, assumes no responsibility or liability for any errors or inaccuracies.

Purchasers are solely responsible for the choice, selection, and use of TSC products and TSC assumes no liability for application assistance or the design of Purchasers' products.

Information contained herein is intended to provide a product description only. No license, express or implied, to any intellectual property rights is granted by this document. Except as provided in TSC's terms and conditions of sale for such products, TSC assumes no liability whatsoever, and disclaims any express or implied warranty, relating to sale and/or use of TSC products including liability or warranties relating to fitness for a particular purpose, merchantability, or infringement of any patent, copyright, or other intellectual property right.

The products shown herein are not designed for use in medical, life-saving, or life-sustaining applications. Customers using or selling these products for use in such applications do so at their own risk and agree to fully indemnify TSC for any damages resulting from such improper use or sale.