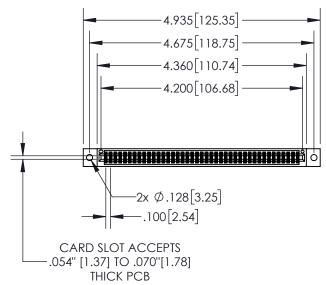
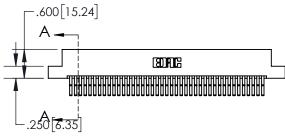
Contact Dimensions:





- 845/895 SERIES HIGH TEMP CARD EDGE CONNECTOR PART NUMBER: 845-082-560-202
- YOUR CONNECTION TO QUALITY & SERVICE

ARE THE PROPERTY OF EDAC INC.,AND SHALL NOT BE REPRODUCED,OR COPIED

	ACAD REFE	RENCE NO	. 845-ENG	3-MASTER
	DRAWN: R.S	TA.MONICA	DATE:MA	Y.16/2017
	CHECKED:		DATE:	
	SCALE:	1:2	SHEET '	OF 2

-.200 [5.08]

.330[8.38] **CARD SLOT**

.370 [9.40]

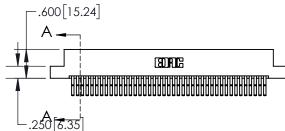
SECTION A-A

.160 4.06 POINT OF CONTACT 1

845-ENG-MASTER 1

560-Extender Board Bend (Code 523 Contacts) See Sheet 2 for Contact Code 555, 556, 558, 559, 560 Dimensions

-4.935[125.35] -4.675[118.75] -4.360[110.74] -4.200[106.68]
2x Ø.128[3.25] 100[2.54]
CARD SLOT ACCEPTS054" [1.37] TO .070"[1.78]



INSULATOR MATERIAL: THERMOPLASTIC, UL 94V-0

CONTACT MATERIAL; COPPER TIN ALLOY CONTACT PLATING: GOLD ON THE MATING AREA, TIN PLATING ON THE CONTACT TAILS, NICKEL UNDERPLATE







- INSULATOR MATERIAL: THERMOPLASTIC POLYESTER, UL 94V-0 DAP MATERIAL AVAILABLE UPON REQUEST
- CONTACT MATERIAL; COPPER ALLOY

CONTACT PLATING: GOLD ON THE MATING AREA, TIN PLATING ON THE CONTACT TAILS, NICKEL UNDERPLATE

845/895 SERIES HIGH TEMP CARD EDGE CONNECTOR CONTACT CODE 555,556,558,559,560 DIMENSIONS

YOUR CONNECTION TO QUALITY & SERVICE

	ACAD REFERENCE NO. 845-ENG-MASTER				
	DRAWN: R.STA.MONICA	DATE:MAY.16/2017			
	CHECKED:	DATE:			
	SCALE: 1:1	SHEET 2 OF 2			
D	DRAWING NUMBER	ISSUE			

845-ENG-MASTER